

e-ISSN: 2319-8753 | p-ISSN: 2347-6710

EDIA

#### International Journal of Innovative Research in SCIENCE | ENGINEERING | TECHNOLOGY

# INTERNATIONAL JOURNAL OF INNOVATIVE RESEARCH

IN SCIENCE | ENGINEERING | TECHNOLOGY

Volume 10, Issue 12, December 2021

INTERNATIONAL STANDARD SERIAL NUMBER INDIA

## Impact Factor: 7.569

9940 572 462

6381 907 438

 $\bigcirc$ 





e-ISSN: 2319-8753, p-ISSN: 2347-6710 www.ijirset.com | Impact Factor: 7.569



Volume 10, Issue 12, December 2021

DOI:10.15680/IJIRSET.2021.1012042

## Changes in Quality Indicators of Yarns with A Variety of Fiber Containing Shirts Fabrics

Xaydarov Ulug'bek Panjievich, Nurbayev Rashit Khudoyberdiyevich, Djumaniyozov Muxammadjon

Baxromovich, Toyirova Tursunoy Abdugapirovna

Tashkent Institute of Textile and Light Industry (Uzbekistan) Bukhara Engineering Technological Institute Tashkent Institute of Textile and Light Industry (Uzbekistan) Tashkent Institute of Textile and Light Industry (Uzbekistan)

**ABSTRACT**: in this article 5% wool + 65% lavsan + 30% cotton fiber, 6% wool + 17% lavsan + 67% cotton fiber at Osborn Textile LLC; 3-12% jun + 10% lavsan + 78% cotton fiber; 4-50% bamboo + 50% polyamide fiber; 5-90% acrylic + 10% polyamide fiber; Yarns from 6-50% acrylic + 50% wool fiber mixtures were obtained and their unevenness was determined and the optimal option for obtaining quality yarns for production was recommended.

**KEYWORDS:** yarn roughness, coefficient of variation, -40% thinning areas, -50% thinning areas, + 35% thickening areas, + 50% thickening areas, + 200% thickening areas, quadratic unevenness in fineness and fineness.

#### **I.INTRODUCTION**

The production of suitable for new assortment from local raw materials is one of the top important issues of today's suitability of modern assortment in the development of modern weaving industry.

Providing high and stable growth rates in the Republican Textile and Sewing Industry, attracting and attract foreign investment, Creating high-tech new jobs due to the implementation of strategic imported projects of competitive products, modernization of the strategic importance, ystematic work is being carried out to further deepen the structural reorganization of enterprises, technical and technological upgrading of enterprises, introduction of an advanced "cluster model". At the same time, the comprehensive analysis of the textile and garment and knitting industry, the changing conjuncture of the world market in the context of intensive conditions of competition, It requires the development and implementation of more sustainable and rapid development mechanisms.

The quality of textile products is largely dependent on the quality of ipWhen the market is fully covered by the offer, the consumers are being set for the evaluation of IP quality indicators. f you have previously been the unevenness of the IP in terms of the main quality indicator, and now it is paying special attention to the following indicators: Availability of flaws in appearance (small and thick places, papators), the unthinkation of yarn and the malaulology of yarn and the mild of risual modal, elasticity resistance [1].

Expansion of the quality of the product and expansion of their assortment is one of the main tasks of the current market economy. Recently, the demand for consumers to textiles is increasing day by day. Because at the moment, the domestic regions of the country are highly demanded for quality products imported. Our main goal is to fill our domestic markets together with the produced quality of clothing, and increase the export potential of the republic. The product quality indicators not only complicate not only to the level of all forms of the product or the exact size of the product, but also depends on the level of demand for these properties. Most importantly, as a result of correct selection and sufficiently substantiation of quality indicators, it ensures its processing on the use of the product.

It is necessary to produce high-quality yarn for the production of high-quality fabrics from cotton fiber. For high quality, spinning enterprises should be technical control of well-organized and constantly functioning operations in spinning enterprises. The negative properties of production products at the uneven spinning enterprise have a negative impact on technical and economic indicators at the enterprise, as well as physical and mechanical properties of yarn.It is important to test and control the uniformity of products in spinning production and determines the causes and time of unevenness. The greater the weight of the threads in spinning machines, and the more the time of the formation

#### International Journal of Innovative Research in Science, Engineering and Technology (IJIRSET)

e-ISSN: 2319-8753, p-ISSN: 2347-6710 www.ijirset.com | Impact Factor: 7.569

Volume 10, Issue 12, December 2021

#### DOI:10.15680/IJIRSET.2021.1012042

of the formation, the higher the uneven. As a result of increasing yarn cutting, employment of workers will increase, as well as leading to a decrease in work productivity of machines.

There will be no scope of defeating character during the processing and separation and separation of the fiber in the cars.In addition, a uneven pattern is formed.If the product is uneven in the stretching device of different cars or an uneven product in line density it is changed the size of the stretching force and friction strength.

If the unevenness of the ripy density is high, shortages are formed in the appearance and structure of the fabric, resulting in the surface of the fabric, chipor, male or frame.

These defects can also be observed on knitted fabrics. If the unevenness of yarns on strength and other properties is high, then there is a lot of consistency, elongability and solution in fabrications in fabric and knitted fabrics.

Instrument density leads to the formation of uneven screenshots in the production of specific flaws. Therefore, it is important to consider and control the uniformity of spinning products in production conditions in accordance with the above factors.

The insecurity of the product by fiber basement, length and mature determination determines the uneven IP in terms of strength.

The unevenness of the lining density of the product at a spinning enterprise is one of the main conditions of quality. This indicator affects the level and unevention of different properties of yarns. In addition, the influence of fiber content is also grown to uneven stories. While yarns are taken from more chemical synthetic fibers, their uneven level is reduced.

#### **II.METHODOLOGY**

In order to study the factors affecting the quality indicators of yarn, samples from threads varying and their physical and mechanical properties were identified.

The following conditional symptoms were used in the construction of the received research: 1-6% wool + 17%wool + 67% cotton fiber;2-% wool + 65% lacsan + 30% Cotton fiber;3-12% wool + 10% lacsan + 78% cotton fiber;4-50% bamboo + 50% polyamide fiber;5-90% acrylic + 10% polyamide fiber;6-50% acrylic + 50% threads from fiberglass mixture.

#### The results of the study are given in Table 1.

Table 1

	6 1	2	2				U			
т/р	Тола таркиби	U,%	CVm,%	-40%	-50%	+35%	+50%	+200%	Н	Sh
1.	6% жун+17% лавсан+67%	13,72	17,57	640	40	2133	607	464,5	7,64	2,07
	пахта тола									
2.	5% жун+65% лавсан+30%	9,78	12,41	24,5	0	364,5	43,0	62,0	5,84	1,47
	пахта тола									
3.	12% жун+10% лавсан+78%	11,74	14,84	282	19,5	731	107,5	126	6,83	1,77
	пахта тола									
4.	50% бамбук +50%	10,56	13,33	116,5	3,5	438,5	54	63	6,87	1,68
	полиамид тола									
5.	90% акрил +10% полиамид	10,90	13,73	233	16,0	393,5	30,0	4,5	10,01	2,67
	тола									
6.	50% акрил +50% жун тола	16,81	21,31	246,0	615	2973	1046	375,5	9,12	2,74
Based on the results of the study 10 and 4 Change graphs of varies of different fiber were brough										

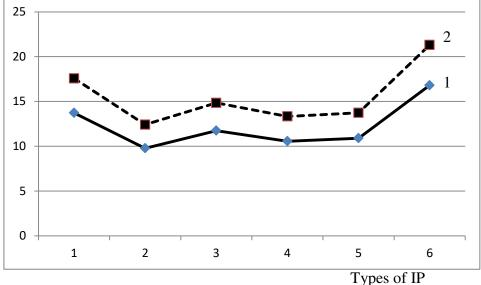
Changes in quality indicators of yarns with a variety of fiber containing shirts fabrics

Based on the results of the study, 10 and 4 Change graphs of yarns of different fiber were brough

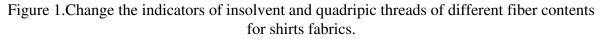
| e-ISSN: 2319-8753, p-ISSN: 2347-6710| www.ijirset.com | Impact Factor: 7.569|

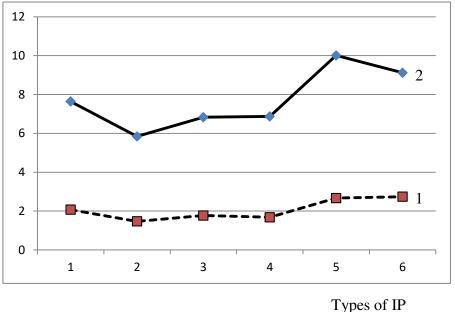
Volume 10, Issue 12, December 2021

| DOI:10.15680/IJIRSET.2021.1012042|



Unevenness of 1st;2nd square insolvency.





Fable 1;2nd square uneven.

Figure 2.Changes in square elegance on hair and fasciety of threads with different fiber containing the contents of shirts.

e-ISSN: 2319-8753, p-ISSN: 2347-6710 www.ijirset.com | Impact Factor: 7.569

Volume 10, Issue 12, December 2021

DOI:10.15680/IJIRSET.2021.1012042

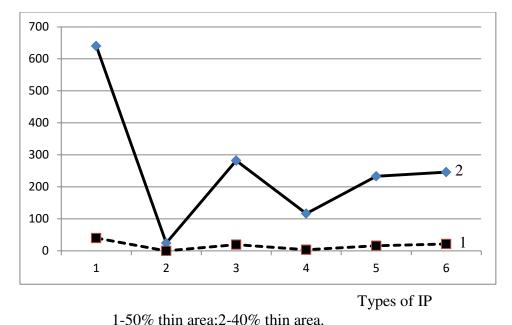


Figure 3.Change of -40% and -50% sliching areas of cotton contained for shirts fabrics for shirts fabrics.

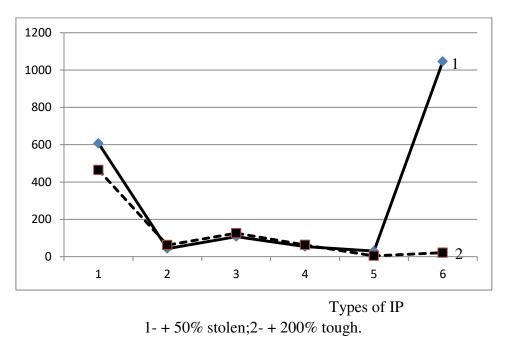


Figure 4.Changes in +5% and +200% of cotton vaguely with fiber contents for shirts fabrics.

The results of the study are 6% wool + 17% wool + 67% compared to yarns derived from cotton fiberglasses, 5% wool + 65% lavsan + 30% unevenness of yarns obtained from cotton fiber mixtures decreased by 29.8%, coefficient of variation by 30.4%, -40% thinning areas decreased by 99.7%, -50% thinning areas remained unchanged, + 35% thickening decreased by 83.0%, + 50% thickening decreased by 99.9%, + 200% thickening decreased by 87.7%, hair decreased by 24.2%, and quadratic unevenness by hair decreased by 29.0% decreased, 12% wool + 10% lavsan + 78% unevenness of yarns obtained from cotton fiber mixtures by 15.5%, coefficient of variation by 16.6%, -40% thinning areas by 56.0%, -50% thinning areas by 52, 3%, + 35% thickening areas to 66.8%, + 50% thickening areas to 83.3%, + 200% thickening areas to 73.9%, hairiness to 11.7%, and quadratic inequality to hairiness to 15, Decreased by

よう JIRSET e-ISSN: 2319-8753, p-ISSN: 2347-6710 www.ijirset.com | Impact Factor: 7.569

Volume 10, Issue 12, December 2021

DOI:10.15680/IJIRSET.2021.1012042

5%, unevenness of yarns from 50% bamboo + 50% polyamide fiber blends by 24.1%, coefficient of variation by 25.2%, -40% thinning areas by 82.8%, -50% thinning areas by 99.9%, + 35% thick shgan areas decreased by 80.0%, + 50% thickening areas decreased by 99.9%, + 200% thickening areas decreased by 87.5%, hairiness decreased by 11.1%, and quadratic unevenness by hairiness decreased by 19.1%, 90 The unevenness of yarns obtained from% acrylic + 10% polyamide fiber mixtures increased by 21.6%, the coefficient of variation by 22.9%, -40% by 64.6%, - 50% by 99.6%, + 35% thickened areas decreased by 82.6%, + 50% thickened areas decreased by 99.9%, + 200% thickened areas decreased by 99.5%, hairiness increased by 24.7% and quadratic inequality by hairiness increased by 33.5%, The unevenness of yarns obtained from 50% acrylic + 50% wool fiber blends increased by 19.4%, the coefficient of variation increased by 18.6%, -40% thinning decreased by 62.6%, -50% thinning increased by 99.4%, + 35% thickening increased by 29.3%, + 50% thickening increased by 42.0%, + 200% thickening decreased by 29.3%, + 50% thickening increased by 42.0%, + 200% thickening decreased by 29.3%, + 50% thickening increased by 42.0%, + 200% thickening decreased by 20.2%, hairiness increased by 42.0%, + 200% thickening decreased by 20.2%, hairiness increased by 42.0%, + 200% thickening decreased by 20.2%, hairiness increased by 42.0%, + 200% thickening decreased by 20.2%, hairiness increased by 42.0%, + 200% thickening decreased by 20.2%, hairiness increased by 42.0%, + 200% thickening decreased by 20.2%, hairiness increased by 42.0%, + 200% thickening decreased by 20.2%, hairiness increased by 42.0%, + 200% thickening decreased by 20.2%, hairiness increased by 42.0%, + 200% thickening decreased by 20.2%, hairiness increased by 42.0%, + 200% thickening decreased by 20.2%, hairiness increased by 42.0%, + 200% thickening decreased by 20.2%, hairiness increased by 42.0%, + 200% thickening decreased by 20.2%, hairiness increased by 42.0%, + 200% thickenin

The structural unevenness of different types of products and their unevenness in terms of properties have different characteristics. Depending on the nature of the product, the inequality in the nature of changes in structure and properties is as follows: periodic, random, functional, ie one-sided incremental deviation (quality indicators are constantly increasing or vice versa); local (random, sudden increase in product linear density); combined (the sum of several types of inequality).

It is very difficult to analyze the unevenness of spinning products. There are many types of irregularities for spinning products: they are formed in the first stage of spinning and change in later stages, and new types of irregularities are added to it.

The unevenness of the yarns can be seen by adding several components to itself and affecting the different stages of unevenness in spinning production. The irregularities of different appearances are interrelated.

These factors make it difficult to change the causes of inequality.

#### **III.CONCLUSIONS**

The analysis of the obtained results showed that the unevenness of yarns with different fiber content ranged from 15.5% to 29.8%, the coefficient of variation from 16.6% to 30.4%, -40% from 62.6% to 99.7%. to -50% thinning areas from 52.3% to 99.9%, + 35% thickening areas from 29.3% to 83.0%, + 50% thickening areas from 42.0% to 99.9%, + 200% thickening areas were found to vary from 20.2% to 87.5%, hair thickness from 11.7% to 24.2%, and quadratic unevenness in hair thickness from 15.5% to 33.5%.

The results of the study showed that the quadratic inequality of yarns in terms of coefficient of variation, coefficient of variation, fluff and fluff was found to be lower in yarns derived from 5% wool + 65% lavsan + 30% cotton fiber blends than yarns obtained from other fiber blends.

#### REFERENCES

1. Valieva Komila Dilmurodovna, Valieva Zulfiya Faxritdinovna, Akhmedov Akmal Aahmedovich, Ochilov Tulqin Ashurovich, Makhkamova.Development of Optimal Parameters for Determining the Diameter of Wool Fibres Using the Instrument PAM-1. International Journal of Advanced Research in Science, Engineering and Technology. 2020.

2. Ochilov Tulkin Ashurovich, Khalmatov Davronbek Abdalimovich, Shumqorova Shamsiya Pulatovna, Usanov Mustafaqul Maxmud ugli, Korabayev Sherzod Ahmadjanovich. Analysis of Quality Indicators of Mixed Spun Wool Yarns. Annals of R.S.C.B., Vol. 25, Issue 4, 2021, Pages. 779 Received 05 March 2021; Accepted 01 April 2021.

3. Kuldoshev Elyor Mardonov Salokhiddin Xamraeva Sanovar Muminov Kodir, Rakhimov Khakim. Analysis of quality indicators of sizing warp threads. International Journal of Advanced Science and Technology. – USA, 2020.

4. ValievaZulfiyaFahritdinovna, AkhmedovAkmalAahmedovich. Investigating the geometric characteristics of wool fibers using an acoustic device pan-1.Education and science in the 21st century.Articles of the III International Scientific and Practical Conference. 2018.

5. Ochilov Tulkin Ashurovich, Khalmatov Davronbek Abdalimovich, Shumqorova Shamsiya Pulatovna, Usanov Mustafaqul Maxmud ugli, Korabayev Sherzod Ahmadjanovich. Analysis of Quality Indicators of Mixed Spun Wool Yarns. Annals of R.S.C.B., ISSN:1583-6258, Vol. 25, Issue 4, 2021, Pages. 779 – 786.

6. M.M.Ismatova, T.A.Ochilov, Sh.F.Mahkamova. Change of mechanical properties of the yarns depending on the layer of reiler. International Journal of AdvancedResearch in Science, Engineering and Technology Vol.6, Issue 4, April 2019.

7. T.A.Ochilov, Z.F.Valieva, E.T.Laysheva, S.U.Patxullaev, A.Z.Yusupov. Change of Fiber Length and Qualitative Characteristics of Yarns Depending on the Maturity of Cotton. International Journal of AdvancedResearch in Science, Engineering and Technology Vol.6, Issue 5, May 2019.

International Journal of Innovative Research in Science, Engineering and Technology (IJIRSET)

よう家 IJIRSET | e-ISSN: 2319-8753, p-ISSN: 2347-6710| <u>www.ijirset.com</u> | Impact Factor: 7.569|

Volume 10, Issue 12, December 2021

DOI:10.15680/IJIRSET.2021.1012042

8. S.U.Patxullaev, T.A.Ochilov, Sh.A.Usmonova, Z.F.Valieva, M.R.Atanafasov. Influence of Fiber Maturity Degree on Physical and Mechanical Properties of Yarn. International Journal of AdvancedResearch in Science, Engineering and Technology Vol.6, Issue 5, May 2019.

9. D.E. Kazakova, K.Zh. Zhumaniyazov, T.A. Ochilov, D.S. Tashpulatov, A.F. Plekhanov, N.A. Koroleva. Influence of different mixture composition on mechanical damage and fiber length by transitions of spinning processes. Proceedings of higher educational institutions. Textile industry technology, 2019, No. 5 (383). Russia. Pp. 115-118.





Impact Factor: 7.569





## INTERNATIONAL JOURNAL OF INNOVATIVE RESEARCH

IN SCIENCE | ENGINEERING | TECHNOLOGY





www.ijirset.com