

(An ISO 3297: 2007 Certified Organization)

Vol. 2, Issue 12, December 2013

# NEWTON'S INTERPOLATION FORMULAE IN MS EXCEL WORKSHEET

Chandra Chutia \*, Krishna Gogoi\*\*, Niruj Kamal Bora\*\*, Kukila Sarma Barua \*\*\*

\* Associate professor ,Jorhat Institute of Science and Technology

\*\*Asstt . Professor , D.C.B.Girls' College , Jorhat

\*\*\*Associate Professor, D.C.B.Girls' College, Jorhat.

**ABSTRACT** : It is observed that most of the numerical problems have been solved by developing algorithm using high level languages , such as FORTRAN ,C,C++, Visual Basic ect ,which are not so easy to handle by all readers .

In this paper we have developed formulae in excel worksheet for solving numerical problems without using high level language which is very familiar and easy accessible to all .

**Keywords** : interpolation, difference table , excel worksheet

#### **INTRODUCTION :**

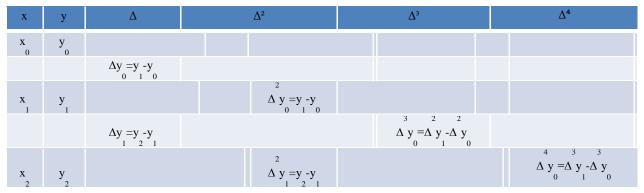
Interpolation is the process of computing intermediate values of a function from the set of given or tabulated values of the function. For example ,suppose the population of a city is given for last five years 1971,1981,1991,2001and 2011. The process of computing the population of the city for the year 1975 is called interpolation .the process of interpolation is very much interesting and useful for all branches science , humanities ,commerce , and in technical branches . There are several methods of interpolation but the most suitable interpolation formulae are given by Newton and Lagrange . Newton introduced three interpolation formulae ,known as Newton's forward interpolation , Newton's backward interpolation and Newton's general interpolation formula .

Now let us briefly discuss the Newton's forward interpolation formula.....

Let a function y=f(x) takes the values  $y_0$ ,  $y_1$ ,  $y_2$ ,  $y_3$ , ...,  $y_n$  when the independent variable x takes the equidistant values  $x_0$ ,  $x_1$ ,  $x_2$ ,  $x_3$ , ...,  $x_n$  respectively where  $x_1 - x_0 = x_2 - x_1 = x_3 - x_2 = ... = x_n - x_{n-1} = h$ . The differences  $y_1 - y_0$ ,  $y_2 - y_1$ ,  $y_3 - y_2$ ... are called the first differences and is denoted by  $\Delta y_0 \Delta y_1$ ,  $\Delta y_2$ ..... respectively.

Similarly the second and the higher order differences are as follows...

With these differences we construct the difference table as follows...





(An ISO 3297: 2007 Certified Organization)

### Vol. 2, Issue 12, December 2013

		$\Delta y = y - y_2$		$\Delta^{3} y = \Delta^{2} y - \Delta^{2} y$	
X 3	у 3		$\Delta^2 \mathbf{y} = \mathbf{y} - \mathbf{y}$		
		$\Delta y = y - y_{3}$			
<b>X</b> 4	У <sub>4</sub>				

Newton's Forward Interpolation formula is

 $y = y_0 + u\Delta y_0 + u(u-1)\Delta^2 y_0/2 + u(u-1)(u-2)\Delta^3 y_0/3! + u(u-1)(u-2)(u-3)\Delta^4 y_0/4!$ 

 $+u(u-1)(u-2)(u-3)(u-4)\Delta^5 y_0/5!+...$ 

Where  $u = \frac{x - x_0}{h}$ For better understanding let us consider a interesting problem ..... The population of a city in last five decennial censuses was as follows

Year	1971	1981	1991	2001	2011
Population	12	19	31	47	62
(in lacs )					

The difference table is

x	У	Δ	Δ²	$\Delta^3$	$\Delta^4$
1971	12				
		7			
1981	19		5		
		12		-1	
1991	31		4		-4
		16		-5	
2001	47		-1		
		15			
2011	62				
Hore $y = 1075$ $y = 1071$	and h = 10				

Here x = 1975  $x_0 = 1971$  and h = 10

So 
$$u = \frac{x - x_0}{h} = \frac{1975 - 1971}{10} = 0.4$$



(An ISO 3297: 2007 Certified Organization)

Vol. 2, Issue 12, December 2013

By Newton's Forward Interpolation formula......  $y = y_0 + u\Delta y_0 + u(u-1)\Delta^2 y_0/2 + u(u-1)(u-2)\Delta^3 y_0/3! + u(u-1)(u-2)(u-3)\Delta^4 y_0/4! + u(u-1)(u-2)(u-3)(u-4)\Delta^5 y_0/5! + .....$   $= 12+0.4 \times 7 + 0.4 \times (0.4-1) \times 5/2 + 0.4 \times (0.4-1) \times (0.4-2) \times (-1)/6 + 0.4 \times (0.4-1) \times (0.4-2) \times (-1)/6$  = 12+2.8 - 0.6 - 0.064 + 0.1664

#### =14.302

Hence the population of the city in the year 1975 is estimated as 14.302 lacs (approximately)

#### EXISTING IN-BUILT SOFTWARE FOR NUMERIC CALCULATION :

Though the interpolation method is interesting but the computational part is laborious and time consuming as is

contains higher decimal places . Therefore sometimes the student feels bore.

Therefore the mathematician and the computer experts introduce many suitable software for numeric computations. Such as FORTRAN, C,C++, Visual Basic ,MATLAB etc. As for example let us discuss the problem in Visual Basic programme .

The same problem can be solve in high-level programming languages like Visual Basic, C, C++, java etc. We have solved this problem by using Visual Basic. Visual Basic is a third-generation event-driven programming language first released in 1991. Visual Basic was designed to be easily learned and used by beginner programmers. Visual Basic is not only a programming language, but also a complete graphical development environment. The language not only allows programmers to create simple GUI applications, but to also develop complex applications.

Visual Basic's main selling point is the ease with which it allows the user to create nice looking, graphical programs with little coding by the programmer, unlike many other languages that may take hundreds of lines of programmer keyed code. As the programmer works in the graphical environment, much of the program code is automatically generated by the Visual Basic program.

We solved the above problem in Visual Basic. We can build our own formula in Visual Basic to solve our problem. To build a formula or program in Visual Basic the reader must have the knowledge of Visual Basic. But one advantage is that it can be used as a software tool. To use the software the user does not need the knowledge of Visual Basic. It can be beneficial for organisation. Here below statements shows how to use the software:

First user needs to select number of points.

	4
NEWTON'S FORWARD INTERPOLATION FORMULA	
Select Number of Points	
3	
5 6 7	

By selecting the number of points, a table will automatically appear where user can insert the value of X. After inserting the values in X, the user needs to put the value in Interpolation point field. And then user have to click the **Generate** button to see



ISSN: 2319-8753

## International Journal of Innovative Research in Science, Engineering and Technology

(An ISO 3297: 2007 Certified Organization)

### Vol. 2, Issue 12, December 2013

G Forwa	ard Interploation					and	result	in	the	result	box.
		N		FORWARD INT		ON FORM	ULA				
	T(x)	1971 776968	1981 19		1		Interpolation Po				
	X [1971	f(X)	ΔΥ	Δ²Υ Δ³Υ	Δ4Υ						
	1981	7848722	79040	400	0						
	2001	8008002	80240	400							
			R	esult: 7801250							

#### MAIN RESULT : DEVELOPMENT OF NEW TECHNIQUES FOR NUMERIC CALCULATION BY USING MS WORKSHEET

We see that to handle all these software we have to know the resptive high level languages for each software. Therefore it is not easy accessible for all. But in Microsoft Office we find a very interesting and easy accessible file known as MS **excel worksheet** in which we can develop the formulae for numeric computations. And for this we need not require any high level

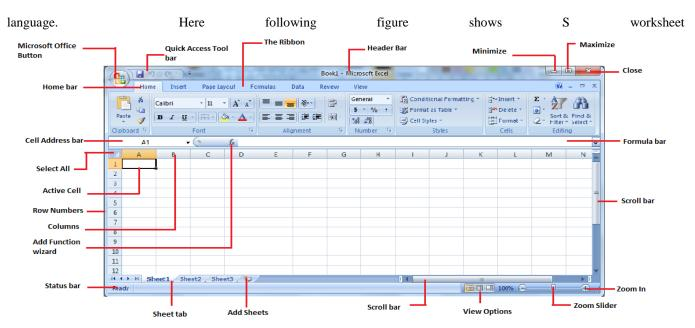


### ISSN: 2319-8753

## International Journal of Innovative Research in Science, Engineering and Technology

(An ISO 3297: 2007 Certified Organization)

### Vol. 2, Issue 12, December 2013

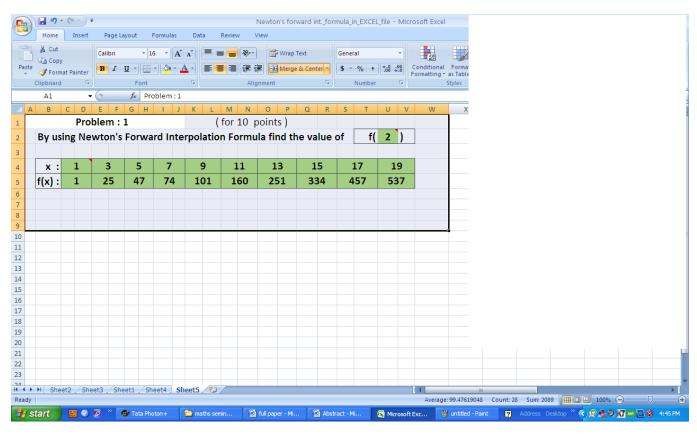


First construct the table in MS excel Worksheet by the given data as follows



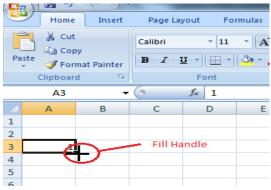
(An ISO 3297: 2007 Certified Organization)

### Vol. 2, Issue 12, December 2013



To construct the difference table by cell linking type =C4 in the cell A8 and type =C5 in the cell B8. Type =E4 and =E5 in the cells A10 and B10 and so on . Then you will see that the values in the table carried over to the difference teble .

For first difference type **=B10-B8** in the cell C9. Bring your mouse over bottom-right corner of the cell C9 till the pointer turns to a cross shape.





(An ISO 3297: 2007 Certified Organization)

### Vol. 2, Issue 12, December 2013

Drag the fill handle across the cells to C 26. Delete the unnecessary cells. For the second difference type =C11-C9 in the cell E10 and drag the fill handle .Repeat this process all differences you require . Then you will see that your difference table is constructed .If you change the values in the given table then the difference table will be automatically changed .



For the value of **x** type = 02 in the cell B27 .Any value of x for which you require the interpolation put in the cell O2 For the value of **u** type = (B27-A8)/(A10-A8) in the cell C28

101 310	pbyst	cp cuic	ulutions	type the	ionnulu	c unu s	ign in up	piopii		43 3110		J V V .			
cell	B33	C33	D33	E33	F33	G33	H33	133	J33	K33	L33	M33	N33	033	P33
Туре															
as	<mark>=B8</mark>	+	<mark>=C28</mark>	X	<mark>=C9</mark>	+	<mark>=C28</mark>	×	<mark>=C28</mark>		1	X	<mark>=E10</mark>	<mark>/</mark>	<mark>2!</mark>

For step by step calculations type the formulae and sign in appropriate cells as shown below.

B35	C35	D35	E35	F35	G35	H35	135	J35	K35	L35	M35	N35	035	P35
	+	<mark>=C28</mark>	X	<mark>=C28</mark>	-	1	×	<mark>=C28</mark>	-	<mark>2</mark>	×	<mark>=G11</mark>	/	<mark>3!</mark>

						G3						M3		03	Р3	Q3	R3	S3	Т3	U3
E	337	C37	D37	E37	F37	7	H37	137	J37	K37	L37	7	N37	7	7	7	7	7	7	7
		+	<mark>=C28</mark>	x	<mark>=C28</mark>	-	1	<mark>x</mark>	<mark>=C28</mark>	-	2	<mark>x</mark>	<mark>=C28</mark>	-	3	x	<mark> 12</mark>	/	4!	

B39	C39	D39	E39	F39	G39	H39	139	J39	K39	L39	M39	N39	039	P39	Q39	R39
	+	<mark>=C28</mark>	x	<mark>=C28</mark>	-	1	X	<mark>=C28</mark>	-	<mark>2</mark>	x	<mark>=C28</mark>	-	<mark>3</mark>	x	<mark>=C28</mark>
			S39	Т39	U39	V39	W39	X39	Y39	Z39	AA39	AB39				





(An ISO 3297: 2007 Certified Organization)

Vol. 2, Issue 12, December 2013

4	×	=K13	/	51				
-	<u>^</u>		<u> </u>	<b>.</b>				

B41	C41	D41	E41	F41	G41	H41	141	J41	K41	L41	M41	N41	041	P41	Q41	R41
	+	<mark>=C28</mark>	×	<mark>=C28</mark>	-	1	×	<mark>=C28</mark>	-	<mark>2</mark>	×	<mark>=C28</mark>	-	<mark>3</mark>	x	<mark>=C28</mark>
				T41	U41	V41	W41	X41	Y41	Z41	AA41	AB41				
				<mark>4</mark>	x	<mark>=C28</mark>	-	<mark>5</mark>	x	<mark>=M14</mark>	<mark>/</mark>	<mark>6!</mark>				

B43	C43	D43	E43	F43	G43	H43	143	J43	K43	L43	M43	N43	043	P43	Q43	R43
	+	<mark>=C28</mark>	×	<mark>=C28</mark>	-	1	X	<mark>=C28</mark>	-	2	X	<mark>=C28</mark>	-	<mark>3</mark>	X	<mark>=C28</mark>
			S43	T43	U43	V43	W43	X43	Y43	Z43	AA43	AB43	AC43	AD43	AE43	AF43
			-	<mark>4</mark>	<mark>x</mark>	<mark>=C28</mark>	-	<mark>5</mark>	×	<mark>=C28</mark>	-	<mark>6</mark>	<mark>X</mark>	<mark>=015</mark>	<mark>/</mark>	<mark>7!</mark>

B45	C45	D45	E45	F45	G45	H45	145	J45	K45	L45	M45	N45	045	P45	Q45	R45
	+	<mark>=C28</mark>	x	<mark>=C28</mark>	-	1	x	<mark>=C28</mark>	-	2	<mark>x</mark>	<mark>=C28</mark>	-	<mark>3</mark>	x	<mark>=C28</mark>
			S45	T45	U45	V45	W45	X45	Y45	Z45	AA45	AB45	AC45	AD45	AE45	AF45
			-	<mark>4</mark>	x	<mark>=C28</mark>	-	<mark>5</mark>	x	<mark>=C28</mark>	-	<mark>6</mark>	×	<mark>=C28</mark>	-	<mark>7</mark>
								AG45	AH45	AI45	AJ45	AK45	AL45	AM45	AN45	AO45
								X	<mark>=Q16</mark>	/	<mark>8!</mark>					

B47	C47	D47	E47	F47	G47	H47	147	J47	K47	L47	M47	N47	047	P47	Q47	R47
+ =C28		<mark>=C28</mark>	×	<mark>=C28</mark>	-	1	<mark>x</mark>	<mark>=C28</mark>	-	2	x	<mark>=C28</mark>	-	<mark>3</mark>	×	<mark>=C28</mark>
			S47	T47	U47	V47	W47	X47	Y47	Z47	AA47	AB47	AC47	AD47	AE47	AF47
			-	<mark>4</mark>	x	<mark>=C28</mark>	-	5	<mark>x</mark>	<mark>=C28</mark>	-	<mark>6</mark>	<mark>x</mark>	<mark>=C28</mark>	-	7
								AG47	AH47	AI47	AJ47	AK47	AL47	AM47	AN47	AO47
								X	<mark>=C28</mark>	-	<mark>8</mark>	X	<mark>=S17</mark>	/	<mark>9!</mark>	

For the main calculations of Newton's forward interpolation formula type appropriate formulae in the respective cells as shown below .

A49	B49	C49	D49	E49	F49	G49	H49
=	<mark>=B33</mark>	+	=D33*F33	+	=H33*(J33-L33)*N33/2	+	<mark>=D35*(F35-H35)*(J35-L35)*N35/6</mark>
	149			J3	9	К49	
	+		<mark>=D37*(F37-H37</mark>	<mark>)*(J37-L</mark>	37)*(N37-P37)*R37/24	+	
				L49	)		M49



(An ISO 3297: 2007 Certified Organization)

### Vol. 2, Issue 12, December 2013

=D39*(F39-H39)*(J39-L39)*(N39-P39)*(R39-T39)*V39/120 +			
N49	O49		
=D41*(F41-H41)*(J41-L41)*(N41-P41)*(R41-T41)*(V41-X41)*Z41/720	+		
PQ49		R49	
=D43*(F43-H43)*(J43-L43)*(N43-P43)*(R43-T43)*(V43-X43)*(Z43-AB43)*AD43/	<mark>′5040</mark>	+	
ST49			U49
=D45*(F45-H45)*(J45-L45)*(N45-P45)*(R45-T45)*(V45-X45)*(Z45-AB45)*(AD4	5-AF45)*AH45/40	<mark>320</mark>	+
V49			
=D47*(F47-H47)*(J47-L47)*(N47-P47)*(R47-T47)*(V47-X47)*(Z47-AB47)*(AD47-	AF47)*(AH47-AK4	7)*AM47/3628	<mark>80</mark>

For final result type as follows in the appropriate cells

A50	BCD50	
=	<mark>=B49+D49+F49+H49+J49+L49+N49+P49+S49+V49</mark>	

Thus you will get a self-built application for solving any problem having all total 10 points by using Newton's forward Interpolation Formula . For problems of fewer than 10 points you have only to delete the values appeared in the unnecessary cells in the difference table .

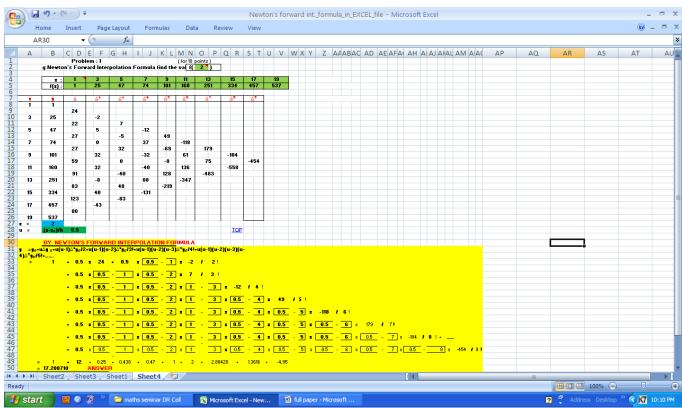
<b>)</b>	<b>9</b> • 7 •	(** ) •								Ne	wton's	forward	l intfor	mula_in	_EXCEL	_file - N	licroso	ft Excel						<u> </u>			
	Home	Insert	Pa	age Layout	Form	ulas	Data	R	leview	Viev	/																<ul> <li>–</li> </ul>
	B8	-	0	$f_{\mathcal{K}}$																							
А		В	С	D E	F	G	H I	J	K L	M	I 0	P	Q F	s s	TU	VV	V X Y	Z	AAAB AG	DA C	AEAFA	G AH	AI AJ	AKAL	AM	OA 1A	AP
	BY N	IEWTO	N'S F	ORWAR	D INT	ERP	OLATI	ON F	ORN	IULA																	
У	=y <sub>o</sub> +u	∆y₀+u(ւ	1-1)/	∆²y₀/2+u	(u-1)(	(u-2	)∆³y₀/	3!+u	(u-1)	(u-2)	u-3)/	<mark>∆⁴y₀/</mark> 4	l+u(u	-1)(u-	2)(u-3	3)(u-4	)∆⁵y₀/	/5!+									
								_	_																		
=		1	+	0.5 x	24	+ (	0.5 x	0.5	<b>-</b>	x	-2 /	2 !															
			+	0.5 x	0.5	_	1 x	0 5	5 -	×	7/	3 1															
			÷								-																
			+	0.5 x	0.5	-	1 x	0.5	5 -	x (	).5 -	З х		12 /	4 !												
			+	0.5 x	0.5		1 x	0 5	-	~ (		2 .			4 ~	49	/ ב ו										
			1	0.5 x	0.5		1 ^	0.5		<u> </u>		2.			7 ^		5:										
			+	0.5 x	0.5	-	1 x	0.5	5 -	x (	).5 -	Зх	: C	).5 -	4 x	0.5	- x	-118	/ 6!								
			+	0.5 x	0.5	-	1 x	0.5	5 -	x (	).5 -	З х	: C	).5 -	4 x	0.5	×	0.5	- 6 x	179	) / 7 !						
			+	0.5 x	0.5	_	1 x	0 5		x (	5 -	зх		5 -	4 x	05	. v	0.5	- 6 x	0 5	7 .	-104	1/8	+			
				0.5 X	0.5		1 1	0.5	·	<u> </u>													1				
			+	0.5 x	0.5	_	1 x	0.5	5 -	x (	0.5	3 x	: C	).5 -	4 x	0.5	×	0.5	- 6 x	0.5	5 - 7 >	0.5	5 -	8 x	-454	/9!	
_		1	+	12 +	03	+ (	n 4 +	0.47	7 +	+ 2	42 +	З	+	1	+	-5											
	17.2	.08710			NSWE		0.4 .	0.17								9											
	1																										
• •	I She	eet3 📈 Sh	neet1	/ Sheet4	Sheet	t5 🗸	Sheet6	She	et7	cell link	She	et8 📈	Sheet9	Shee	t10 /	<b>2</b> /	14	1		-		ш		1 1 1			
iy				_	_		_				_	_	_	_	_				_			_					
sta	art	<b>9</b>	2	° 📄 math	is semina	r DR C	Coll	🧿 Goi	ri Tera G	aon 197	5	🗐 full	paper - M	licrosoft .	(	Micros	oft Excel	- New	🛛 🥡 un	itled - P	aint		2	🔮 Add			(10:08

We think everyone having minimum computer knowledge can use the MS Excel for calculations and for storing data. We find that this worksheet is very much interesting and usefull for numeric calculations involving in **NUMERICAL ANALYSIS**. Specially in interpolation, solution of algebraic and transcendental equations, numerical differenciation and integrations. we can develop the process as our choice. The construction of difference table is quite easy and interesting in excel worksheets. Once we construct a difference table for higher points it can be use for every cases of fewer points also by deleting the unnecessary points. In the same way once we put a formula for higher points it can be use for all fewer points. Complete Worksheet Page :-



(An ISO 3297: 2007 Certified Organization)

### Vol. 2, Issue 12, December 2013



Similarly we can show that the solution of algebraic and transcendental equation, numerical differentiation and integration also be done in MS Excel worksheets by developing appropriate formulae.

#### CONCLUSION

From the above discussion it is clear that MS Excel worksheet is a quite interesting and useful for computational part of interpolation formulae, solution of algebraic and transcendental equation, numerical differentiation and integration of numerical analysis . It is much more easier than all other in-built software available in the computers . It is utmost studentfriendly and easy accessible by all users . Therefore we think a chapter "NUMERICAL ANALYSIS IN MS EXCEL" shall be introduce in the degree Curriculum .

#### REFERENCES

- 1. Scarbough. James B , Numerical Mathematical Analysis
- 2. Saxena , H.C.. , Finite Differences And Numerical Analysis
- 3. Bora, Niruj Kamal , Chutia . Chandra , A text Book of Computer Skill
- 4. Singh . Vishnu Priya, Microsoft office 2007 .