

| e-ISSN: 2319-8753, p-ISSN: 2320-6710| <u>www.ijirset.com</u> | Impact Factor: 7.089| ||Volume 9, Issue 4, April 2020||

End To End Securing IoT Device with Hierarchy Access Control

K.Periyarselvam¹, Benjamin Jebaraj.I², Dr.P.Sivakumar³

Assistant Professor, Department of ECE, GRT Institute of Engineering and Technology, Tiruttani, India.¹

PG Scholar, Department of ECE, GRT Institute of Engineering and Technology, Tiruttani, India²

Professor, HOD of ECE Department, GRT Institute of Engineering and Technology, Tiruttani, India³

ABSTRACT: In spite of the fact that, Internet of Things (IoT) technologies is not reaching maturity yet and there are many challenges to overcome. The Internet of Things combines actual and virtual anywhere and anytime; fascinate the attention of both constructor and hacker. Necessarily, leaving the devices without human interference for a long period could lead to theft and IoT incorporates many such things. In this context, security is the most significant of them. Today scenario, there are millions of connected devices and billions of sensors and their numbers are growing. All of them are expected secure and reliable connectivity. Consequently, companies and organizations adopting IoT technologies require well-designed security IoT architectures. In this paper, technological perspective of Internet of Things security.Because, the protection was a major concern when just two devices were coupled. The security analysis indicates that the CoAP mechanism is secure and will prevent any unauthorized access. The results show exceptional compatibility and performance with different setups and configuration.

KEYWORDS: IoT, CoAP , CoCO-RED, RTO, RTT.

I. INTRODUCTION

Internet of Things (IoT) technology has attracted much attention in recent years for its potential to alleviate the strain on healthcare systems caused by an aging population and a rise in chronic illness. Healthcare is an essential part of life. Unfortunately, the steadily aging population and the related rise in chronic illness are placing significant strain on modern healthcare systems. The Internet of Things (IoT) has been widely identified as a potential solution to alleviate the pressures on healthcare systems. With a rapid growth in human population and medical expenditure, healthcare has become one of most significant issues for both individuals and governments. The Fundamental aim is to ensure diverse range of things that can be connected and operated such that they can interact with themselves and users. IoT network aims to exchange things in secure and reliable way through IT infrastructure. It includes Cyber security to prevent the attacks in Modern Technology. IoT's consists of wireless mobile nodes which communicate through wireless links. There are certain limitations in the type of network such as short battery life, bandwidth constraints, security etc. Security is considered a main concern with respect to IoT environment. Due to wireless communication links, dynamic changing topologies, the networks are vulnerable to variety of attacks such as node compromise, eavesdropping, DDoS, routing attacks. The identification of these types of attacks is a challenging task. Intrusion detection is an adequate way to identify such type of attacks in IoT.

PROBLEM STATEMENTS

•For security through digital signatures, a public key infrastructure is required, and this is a significant challenge to IoT systems. Public key infrastructure can protect against both loss of confidentiality and loss of integrity.

•The encryption process with the public key requires computational and memory resources that are beyond many wireless sensor systems, especially when frequent data transmission is required.

•Sensitive information which are hacked by IoT devices are the common Attacks in IoT. Compromise IoT components to launch attacks against a third-party (e.g. security breaches of smart grid, connected cars, e-health care, and smart city).

OBJECTIVES

•To enhance cyber security of IoT devices and networks.

•To analyze and investigate the bandwidth attacks that decreases the performance of network.

•To send the alert and update messages to the user for every two minutes in the critical situations.

•To prevent and detect the intrusion in IoT devices are the add-ons of the IDS.

IJIR SET

| e-ISSN: 2319-8753, p-ISSN: 2320-6710| <u>www.ijirset.com</u> | Impact Factor: 7.089|

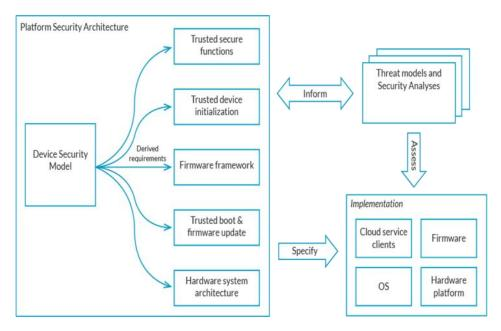
||Volume 9, Issue 4, April 2020||

II. RELATED WORKS

In [8] overview about the security and privacy challenges of IoT applications in smart grids which suffers physical attacks such as battery removal or modification, so detecting unauthorized changes on a meter is a challenge task. Introduce [22] the architecture IoT of secure packet forwarding and efficient privacy preserving authentication by proposing new efficient privacy preserving data aggregation without public key holomorphic encryption. Cloud computing could help by offering on-demand and scalable storage, as well as processing services that can scale to IoT requirements. The Internet of Things (IoT) [7] could enable innovations that enhance the quality of life, but it generates unprecedented amounts of data that are difficult for traditional systems, the cloud, and even edge computing to handle. Fog computing is designed to overcome these limitations. In [12] how to integrate and apply IoT devices in health care services efficiently. We will focus on two essential categories which are the emergency and the operational services trying to highlight some new ideas of handling these services using IoT. The detection [18] metrics such as number of packets received and transmitted to validate the Intrusion Ratio (IR) by the IDS agent. A technique is proposed to identify whether the router node is a malicious node or not using the IR value. If IDS system detects the malicious node, it sends the alert message to the leaf nodes to isolate the malicious node in next data transmission. The aim of the proposed work is to minimize the Intrusion Ratio. Gateway architecture [13] is selected as the most appropriate for resource-constrained devices, and for high system availability. Two key technologies to assist system auto-management are identified. Firstly, support for system auto-configuration will enhance system security. Secondly, the automatic update of system software and firmware is needed to maintain on-going secure system operation.

III. METHODOLOGY

A prevention technique is to enhance cyber security of IoT devices and networks against DDoS attacks which consume the bandwidth in modern Internet of things (IoT) devices. DDoS is truly a ruthless challenge and is difficult to detect, and decreases the performance of the network. DDoS includes a group of attacker nodes and targets the victim to prevent the legitimate users from accessing the network services and resources.



Any system is vulnerable if a user has unauthorized access to the data without proper identification. Analyse the traffic between the nodes and can contribute in the network operation in a negative way. Create congestion, fake routing, and disturb the smooth functionality of the network. The attacker can add the malicious data packet which degrades and delays the performance of the services to a great extent.

PROPOSED APPROACH

A new method for sensor monitoring such as ECG, Pressure and Pulse rate based on Internet of Things (IoT) techniques. ECG data are gathered using a wearable monitoring node and are transmitted directly to the IoT cloud



| e-ISSN: 2319-8753, p-ISSN: 2320-6710| <u>www.ijirset.com</u> | Impact Factor: 7.089|

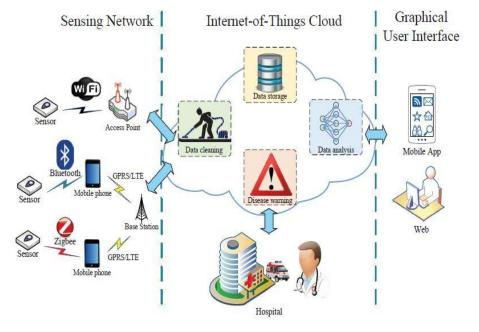
||Volume 9, Issue 4, April 2020||

using Wi-Fi. Both the HTTP and CoAP protocols are employed in the IoT cloud in order to provide visual and timely ECG data to users. Nearly all smart terminals with a web browser can acquire ECG data conveniently, which has greatly alleviated the cross-platform issue. Experiments are carried out on healthy volunteers in order to verify the reliability of the entire system.

TECHNIQUES USED

- 1. RPL border router selection algorithm.
- 2. Congestion Control Random Early Detection (CoCo-RED) Techniques.
- 3. Retransmission Timeout (RTO) algorithm.
- 4. Round-Trip Time (RTT) estimation techniques.

SYSTEM ARCHITECTURE



The Sensors data gathered from the human body will be transmitted directly to the IoT cloud using Wi-Fi without the need of a mobile terminal.Compared with Bluetooth or Zigbee, WI-Fi can provide higher data rates and wider coverage areas. In order to provide convenient and timely access to Sensors data for users, both the HTTP and CoAP servers are deployed in the IoT cloud. A web-based graphical user interface is implemented so that it provides ease of access for doctors and patients alike using smart phones of different OS platforms to access to the data services provided by the IoT cloud.

- MODULE 1-Sensing Network Module
 - Sensor module
 - Controller module
- Wi-Fi module
 - MODULE 2-IoT Cloud
 - Data analysis
- MODULE 3-GUI
 - Admin module
 - o Doctor module

MODULE 1: Sensing Network Module DESCRIPTION:

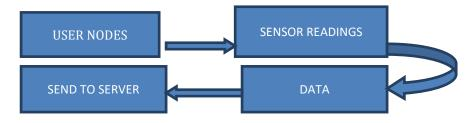
The sensing network is the foundation of the entire system, which is responsible for collecting physiological data from the body surface and transmitting these data to the IoT cloud through a wireless channel. Wearable sensors are usually adopted in this system, which have little impact on the user's daily life. Through this means, sensor data can be



| e-ISSN: 2319-8753, p-ISSN: 2320-6710| <u>www.ijirset.com</u> | Impact Factor: 7.089|

||Volume 9, Issue 4, April 2020||

recorded over long hours or even days. Then, the sensor signals are processed through a series of procedures, such as amplification, filtering, etc., to improve the signal quality and to meet the requirements of wireless transmission.

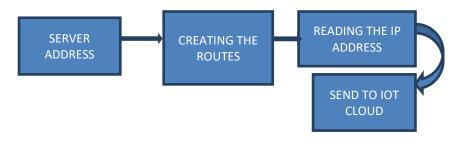


INPUT : User nodes Sensor readings data, login name and password.

OUTPUT: If the sensor data is valid then send to server.

MODULE 2: IoT Cloud DESCRIPTION:

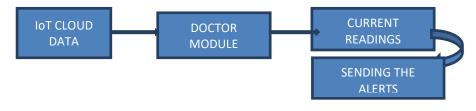
Sensors data can be stored and analysed effectively and efficiently. With the aid of an IoT cloud, computation-intensive data process and analysis tasks can be carried out in powerful servers, which greatly ease the burden of smart devices.



INPUT : Server generated the IP address OUTPUT: Send the data to IoT Cloud.

MODULE 3-GUI DESCRIPTION:

The GUI is responsible for data visualization and management. It provides easy access to the data in the IoT cloud. Users can log onto the cloud to acquire visualized sensor data in real time. Generally, two kinds of GUIs are available for users to visualize sensor data, i.e., mobile apps and webpages. A mobile app can provide an immediate response to user input, while webpages are more convenient in terms of maintenance and upgrade.



INPUT: Analysis of Sensor data from IoT Cloud by Doctor module OUTPUT: Send the alerts to the nodes.

Т

RPL BORDER ROUTER SELECTION ALGORITHM

Using this border router, how to transmit data to the internet, how neighbours are understood and how the routes are computed by using the RPL border router algorithm. The following components are needed.

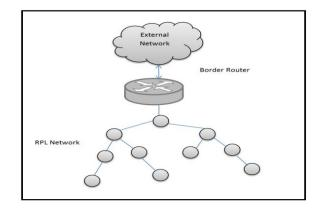
- Border-router
- UDP-server
- Slip-bridge



| e-ISSN: 2319-8753, p-ISSN: 2320-6710| <u>www.ijirset.com</u> | Impact Factor: 7.089|

||Volume 9, Issue 4, April 2020||

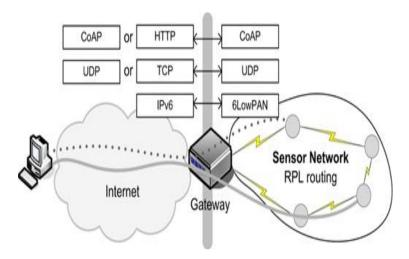
• Httpd-simple.



UDP-server nodes will form a DAG with the border router set as the root. The border router will receive the prefixthrough a SLIP (Serial Line Interface Protocol) connection and it will be communicated to the remaining of the nodes in the RPL network. In the border-router, the portion of code the node configured as the border router waits for the prefix to be set. Once it receives, the border router is set as the root of the DAG after which it sets the prefix of the rest of the nodes in the network. By default the border router host a simple web page.

COAP

Constrained Application Protocol (CoAP) is a software protocol intended to be used in very simple electronics devices that allows them to communicate interactively over the Internet.It is particularly targeted for small low power sensors, switches, valves and similar components that need to be controlled or supervised remotely, through standard Internet networks. CoAP is an application layer protocol that is intended for use in resource-constrained internet devices, such as WSN nodes.



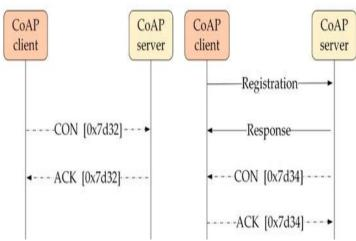
CONGESTION CONTROL RANDOM EARLY DETECTION (COCO-RED) TECHNIQUES

CoCo-RED was designed to deliver a congestion control that is not only adaptive to network conditions but suitable for IoT characteristics. CoAP-based message transmission and Observing Resource message transmission. CON: confirmable; ACK: acknowledgement.



| e-ISSN: 2319-8753, p-ISSN: 2320-6710| www.ijirset.com | Impact Factor: 7.089|

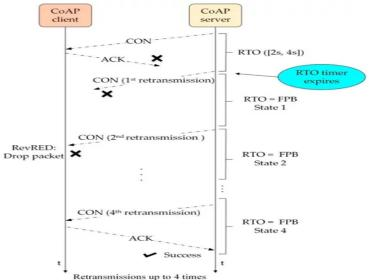
||Volume 9, Issue 4, April 2020||



According to the problems of the CoAP congestion control mechanisms suggested in the previous section, we propose the Congestion Control Random Early Detection (CoCo-RED) mechanism, which emerges from Random Early Detection (RED) gateways for congestion avoidance in packet-switched networks.

RETRANSMISSION TIMEOUT (RTO) ALGORITHM

RTO calculation randomly selected from the interval of 2-4 s, buffer management from the client, and retransmission. All the components were under the control of this mechanism in both the client and the server. The server starts calculating and determining the RTO timer by randomly selecting in intervals of 2-4 s. Then, it sends the CON message to the client, and the server needs an ACK message response within the period of the RTO timer; otherwise, the server undergoes retransmission.



ROUND-TRIP TIME (RTT) ESTIMATION TECHNIQUES

The CoAP does not adjust the RTO in accordance with the round-trip time (RTT).Consequently, if the chosen RTO value for the default CoAP mechanism is below a certain RTT, this may result in a failure of retransmission from the CoAP. Round trip time(RTT) is the length of time it takes for a signal to be sent plus the length of time it takes for an acknowledgement of that signal to be received. This time therefore consists of the propagation times between the two points of signal.

IV. RESULTS AND DISCUSSIONS

Cooja is the Contiki network simulator. Cooja allows large and small networks of Contiki motes to be simulated. Motes can be emulated at the hardware level, which is slower but allows precise inspection of the system behaviour, or at a less detailed level, which is faster and allows simulation of larger networks. Cooja is a highly useful tool for Contiki



| e-ISSN: 2319-8753, p-ISSN: 2320-6710| <u>www.ijirset.com</u> | Impact Factor: 7.089|

||Volume 9, Issue 4, April 2020||

development as it allows developers to test their code and systems long before running it on the target hardware. Developers regularly set up new simulations both to debug their software and to verify the behaviour of their systems.

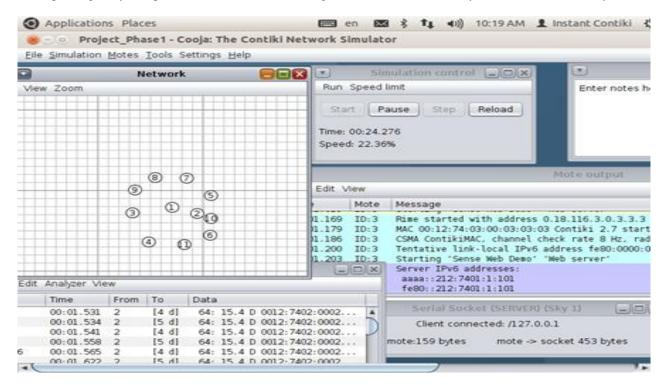


Figure 4.1 shows the distribution of sky motes for HTTP &CoAP Communication.

Add 10 motes using Random positioning. Next in the Network Panel, click on View and add the following: Radio Environment, Mote ID and addresses. Now if you click on a Mote, it will display the Effective Radio coverage (green zone) and interference zone (grey zone) according to the selected medium model. The network setup for this demonstration can be seen in Figure 16. Mote 1 in this case is a Border Router mote which is compiled using firmware to be found in /contiki/examples/ipv6/ rpl-border-router/ border-router. c. To establish the bridge with the Border Router, first right click the Border Router mote 1 and select 'Mote tools for Sky1' then 'Serial Socket (SERVER)'. This will create a serial port on the Border Router which is accessible via UDP port number 60001 on the local machine.

Applications Places	en en	\times	\$ 1	■)))	10:22 AM	1 Instant	Contiki	4
🤒 – 💿 ContikiRPL - Mozilla Firefox								
<u>F</u> ile <u>E</u> dit <u>V</u> iew Hi <u>s</u> tory <u>B</u> ookmarks <u>T</u> ools <u>H</u> elp								
ContikiRPL								
(aaaa::212:7401:1:101]			ය - C	8	🔻 Google		Q 🖓	
Neighbors								
fe80::212:7405:5:505 fe80::212:7404:4:404 fe80::212:7402:2:202 fe80::212:7405:303 fe80::212:7406:6:606 fe80::212:7407:7:707 fe80::212:740a:a:a0a								
Routes								
aaaa::212:7405:5:505/128 (via fe80::212:7405:5:505) aaaa::212:7406:6:606/128 (via fe80::212:7405:5:505) aaaa::212:7404:4:404/128 (via fe80::212:7404:4:404) aaaa::212:7402:2:202/128 (via fe80::212:7402:2:202) aaaa::212:7403:3:303/128 (via fe80::212:7403:3:303) aaaa::212:7407:7:707/128 (via fe80::212:7407:7:707) aaaa::212:740a:a:a0a/128 (via fe80::212:740a:a:a0a)	16711421s 16711414s 16711412s 16711413s 16711413s							

Figure 4.2 RPL Border Routers Routing table web pages for Proposed Model



| e-ISSN: 2319-8753, p-ISSN: 2320-6710| <u>www.ijirset.com</u> | Impact Factor: 7.089| ||Volume 9, Issue 4, April 2020||

Figure shows the RPL Border Router web page .By default the border-router applications includes a built-in web server, displaying information about the network, such as the immediate neighbors (1-hop located) and the known routes to nodes in its network.

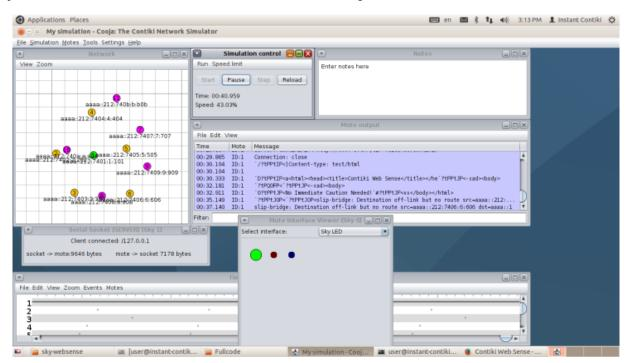


🗉 📄 sky-websense 🔤 user@instant-contiki... 🍃 Fullcode

Figure 4.3 HTTP Web Sense Transmitter for Proposed model

🛃 My simulation - Cooj... 🗧 user@instant-contiki... 😻 Contiki Web Sense - ... 😻

Figure 4.3 shows the sky-web sense application generates sensing data and provides access to the latest data via built-in web server. The actual IPv6 prefix is set in your tunslip6 application Keep adding motes and watches your network grow. On the sky-web sense node, the sensors enabled for this test are temperature and pressure. The results consult the web server by searching for http://[aaaa::212:7405:5:505] in the web browser to see the available readings.





| e-ISSN: 2319-8753, p-ISSN: 2320-6710| <u>www.ijirset.com</u> | Impact Factor: 7.089|

||Volume 9, Issue 4, April 2020||

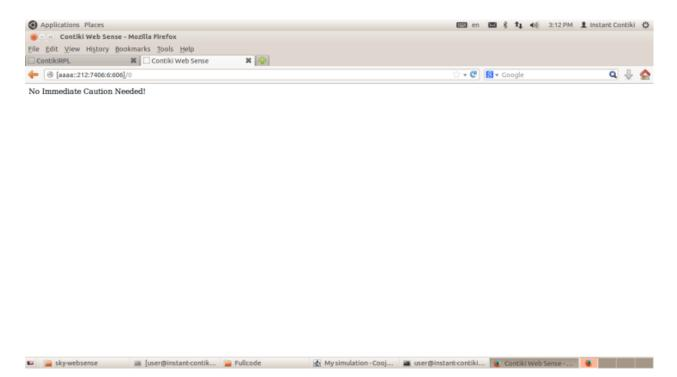


Figure 4.4 HTTP Web Sense Receiver for Proposed model

Figure 4.4 shows the sky-web sense application generates sensing data and provides access to the latest data via built-in web server. The results consult the web server by searching for http://[aaaa::212:7405:5:505]/1 in the web browser to control the actuators connects to mote.

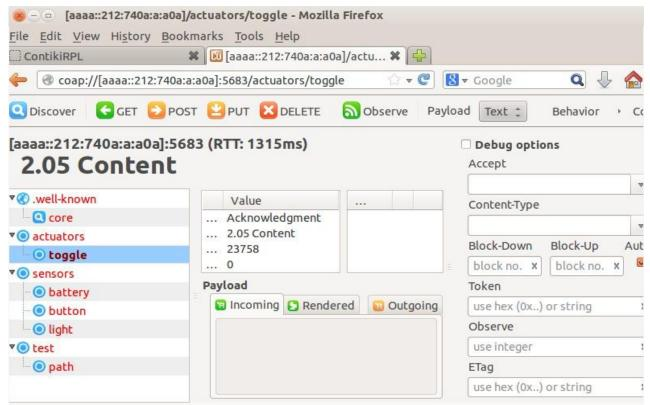


Figure 4.5 SetupCoAP for Proposed model



| e-ISSN: 2319-8753, p-ISSN: 2320-6710| <u>www.ijirset.com</u> | Impact Factor: 7.089|

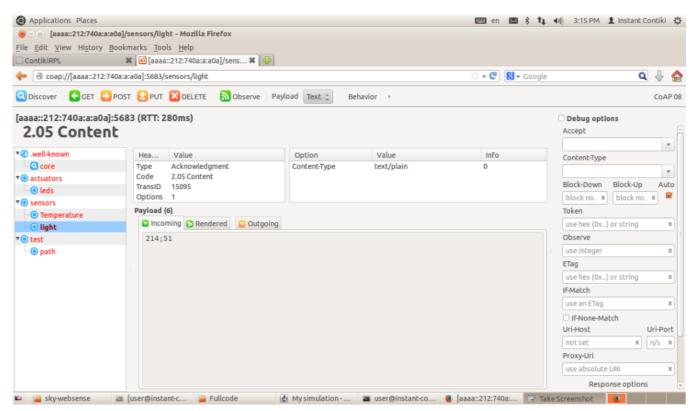
||Volume 9, Issue 4, April 2020||

Figure shows the setup of an IPv6 network with CoAP resources. A CoAP client (your web browser with the Copper plug in) polls the CoAP resource on the mote, and displays its content. The address 'Cooja2' may be substituted with the IPv6 address, e.g., [aaaa:: 212:7402:2:202] To start discovering the available resources, press "DISCOVER" and the page will be populated in the left side.

Applications Places				🎫 en 🖾 🖇 👣	📣 3:14 PM 💄 Instant Contiki 🛟
8 - e [aaaa::212:740a:a:a0	0a]/ - Mozilla Firefox				
File Edit View History Bo	ookmarks <u>T</u> ools <u>H</u> elp				
ContikiRPL	🗱 🔝 [aaaa::212:740a:a:a0a]/ 🛛 🗱 🚭]			
@ coap://[aaaa::212:740	0a:a:a0a]/			्रि 🕶 😋 🚷 🕶 Google	۹ 🎍 🏠
🝳 Discover 🛛 🗲 GET 🔁 F	POST 😫 PUT 🔀 DELETE 🔊 Observe 🛛	Payload Text 🗧 Beł	havior >		CoAP 08
[aaaa::212:740a:a:a0a]:!	5683				Debug options
					Accept
• @ .well-known					
Core	Header Value Type	Option	Value	Info	Content-Type
 Core actuators 	Code				
leds	TransID				Block-Down Block-Up Auto
* ensors	Options				block no. 🛪 block no. 🛪 🐱
Temperature	Payload				Token
light	Incoming Rendered Outgoin	ng			use hex (0x) or string x
▼	mode=on				Observe
e path					use integer x
	-				ETag
					use hex (0x) or string x
					If-Match
					use an ETag X
					If-None-Match Uri-Host Uri-Port
					not set x n/s x
					Proxy-Uri
					use absolute URI ×
					Response options -
🖬 🃔 sky-websense	[user@instant-contik] Fullcode	🛃 My simu	ulation - Cooj 🔳 us	er@instant-contiki 🔋 [aaaa:	212:740a:a:a0 😻

Figure 4.6 Control motes from CoAP for Proposed model

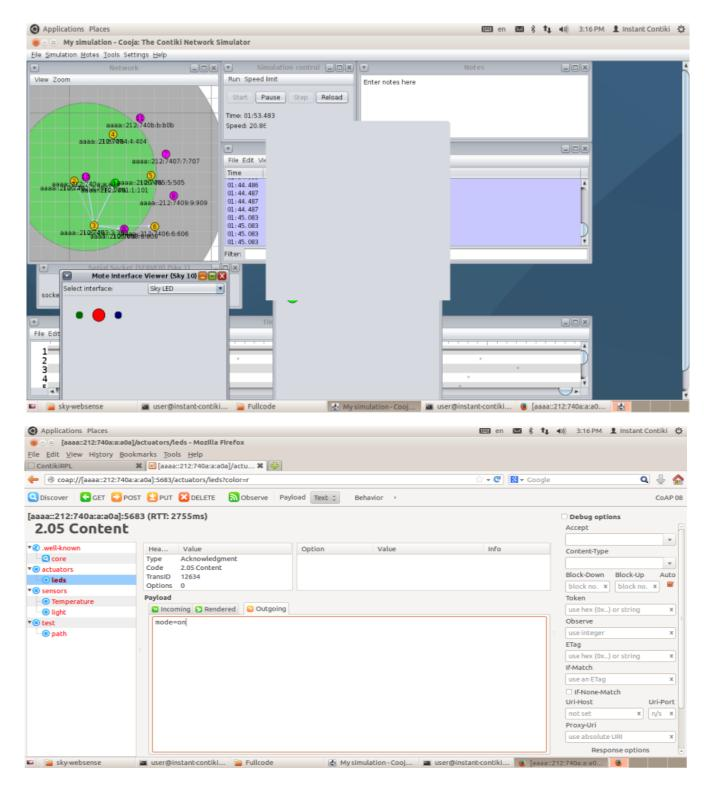
Figure 4.6 shows the setup of an IPv6 network with CoAP resources select the toggle resource and use POST to see how the RED led of the server mote will toggle. The status of a LED (actuators/toggle) is modified by posting a value to it.





| e-ISSN: 2319-8753, p-ISSN: 2320-6710| <u>www.ijirset.com</u> | Impact Factor: 7.089|

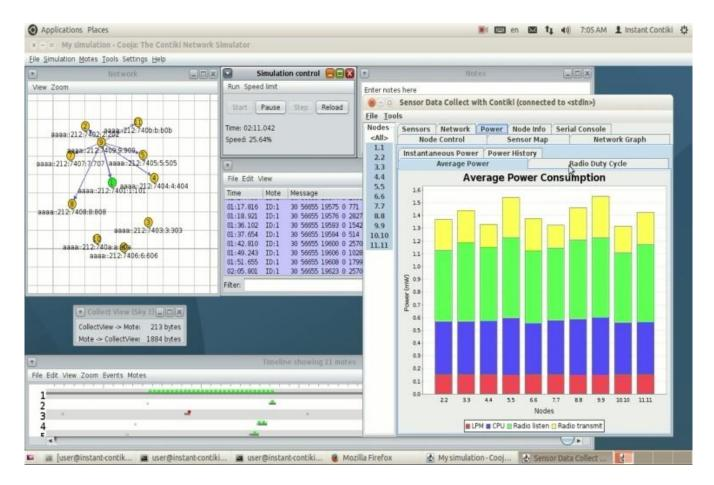
||Volume 9, Issue 4, April 2020||





| e-ISSN: 2319-8753, p-ISSN: 2320-6710| <u>www.ijirset.com</u> | Impact Factor: 7.089|

||Volume 9, Issue 4, April 2020||



V.CONCLUSION

A low-power CoAP implementation for Contiki produces high energy efficiency with the help of generic radio duty cycling mechanism. We experimentally evaluated our implementation in a multi hop network and showed that the use of a duty cycle results in a low power consumption, at the cost of a higher latency. There are three major components for implementing IoT on different applications: Security, Privacy and Trust. While increasing the growth of IoT, security is more important for reliable data transferred among the billions of smart objects. In this research, we concentrate on CoAP protocol application layer protocol on IoT devices. A new congestion control mechanism for CoAP Observe Group Communication, namely CoCo-RED (Congestion Control Random Early Detection), based on buffer management and backoff algorithms in order to reduce the congestion of transmitted packets. Adapted from the TCP protocol, this congestion control mechanism can replace the previous CoAP. It can detect and predict congestion before packet loss occurs, especially when high network traffic density causes buffer overflow. Three major issues were also raised in this study: (1) RTO timer calculation, (2) average queue (AvgQ) and packet drop calculation, and (3) the use of the back off algorithm for retransmission.

REFERENCES

- T. A. Ahanger and A. Aljumah, "Internet of Things: A Comprehensive Study of Access. doi: 10.1109/ACCESS.2018.2876939
 Security Issues and Defense Mechanisms," in IEEE
- [2] AhamadAhanger, Tariq. (2018). Defense Scheme to Protect IoT from Cyber Attacks using AI Principles. International Journal of Computers Communications & Control. 13. 915-926. 10.15837/ijccc.2018.6.3356.
- [3] Abdullah Aljumah, Tariq Ahamad,"A Novel Approach for Detecting DDoS using Artificial Neural Networks". International Journal of Computer Science and Network Security, 132 VOL.16 No.12, December 2016.
- [4] AbdulazizAldaej and Tariq Ahamad, "AAODV (Aggrandized Ad Hoc on Demand Vector): A Detection and Prevention Technique for Manets" International Journal of Advanced Computer Science and Applications(IJACSA), 7(10), October 2016.
- [5] Ahamad T, Aljumah A," Hybrid Approach Using Intrusion Detection System", International Journal of Engineering Research & Technology, Vol. 3 Issue 2, February - 2014
- [6] L. Catarinucci et al., "An IoT-Aware Architecture for Smart Healthcare Systems," IEEE, 2015.



e-ISSN: 2319-8753, p-ISSN: 2320-6710 www.ijirset.com | Impact Factor: 7.089

||Volume 9, Issue 4, April 2020||

- [7] V. Dastjerdi and R. Buyya, "Fog Computing: Helping the Internet of Things Realize Its Potential," IEEE, vol. 49, no. 8, pp. 112-116, Aug. 2016
- [8] F. Dalipi and S. Y. Yayilgan, "Security and Privacy Considerations for IoT Application on Smart Grids: Survey and Research Challenges," in 2016 IEEE 4th International Conference on Future Internet of Things and Cloud Workshops (FiCloudW), 2016, pp. 63-68.
- G. Fortino, A. Guerrieri, C. Savaglio, and W. Russo, "Integration of Agent-based and Cloud Computing for the Smart Objects-oriented IoT," [9] researchgate, 2014.
- [10] J. Guo, "Smartphone-Powered Electrochemical Biosensing Dongle for Emerging Medical IoTs Application," in IEEE Transactions on Industrial Informatics, vol. 14, no. 6, pp. 2592-2597, June 2018.
- Q. Jing, A. V Vasilakos, J. Wan, J. Lu, and D. Qiu, "Security of the Internet of Things: perspectives and challenges," Wirel. News, 2014. [11]
- [12] S. I. Lakkis and M. Elshakankiri, "IoT based emergency and operational services in medical care systems," 2017 Internet of Things Business Models, Users, and Networks, Copenhagen, 2017, pp. 1-5.
- [13] H. Lin and N. W. Bergmann, "IoT Privacy and Security Challenges for Smart Home Environments," MDPI, 2016.
- [14] E. Oriwoh, H. M. al-Khateeb, and M. Conrad, "Responsibility and Non-repudiation in resource-constrained Internet of Things scenarios," in Conference: Conference: International Conference on Computing and Technology Innovation, 2015.
- [15] R. Petrolo, V. Loscri, and N. Mitton, "Towards a Smart City based on Cloud of Things," Int. ACM MobiHocWork.Wirel.Mob.Technol.Smart Cities, 2014.
- [16] Paunović, Nemanja, JelenaKovačević, and Ivan Rešetar. "A methodology for testing complex professional electronic systems." Serbian Journal of Electrical Engineering 9.1 (2012): 71-80.
- [17] K. Rose, S. Eldridge, and L. Chapin, "THE INTERNET OF THINGS: AN OVERVIEW, Understanding the Issues and Challenges of a More Connected World," 2015.
- [18] R. Stephen and L. Arockiam, "Intrusion Detection System to Detect Sinkhole Attack on RPL Protocol in Internet of Things," Int. J. Electr. Electron.Comput.Sci. Eng., vol. 4, no. 4, 2017.
- [19] R. H. Weber, "Internet of Things - New security and privacy challenges," Comput. lawSecur. Rev., vol. 26, pp. 23-30, 2010.
- [20] T. Xu, J. B. Wendt, and M. Potkonjak, "Security of IoT Systems: Design Challenges and Opportunities," IEEE, 2014.
 [21] Xenakis, C. Panosb, I. Stavrakakisb, "A comparative evaluation of intrusion detection architectures for mobile ad hoc networks", Computers & Security, vol. 30, no. 1, pp. 63-80, 2011.
- [22] J. Zhou, Z. Cao, X. Dong, and A. V. Vasilakos, "Security and Privacy for Cloud-based IoT: Challenges," IEEE Commun. Mag., vol. 55, no. 1, pp. 26-33, Jan. 2017.