

SCIENCE | ENGINEERING | TECHNOLOGY

e-ISSN: 2319-8753 | p-ISSN: 2347-6710

EDIA

INTERNATIONAL JOURNAL OF INNOVATIVE RESEARCH

IN SCIENCE | ENGINEERING | TECHNOLOGY

Volume 10, Issue 10, October 2021

INTERNATIONAL STANDARD SERIAL NUMBER INDIA

Impact Factor: 7.569

9940 572 462

6381 907 438

 \bigcirc





e-ISSN: 2319-8753, p-ISSN: 2347-6710 www.ijirset.com | Impact Factor: 7.569



|| Volume 10, Issue 10, October 2021 ||

DOI:10.15680/IJIRSET.2021.1010101

Efficacy of Moxonidine in Therapy of Arterial Hypertension in Type 2 Diabetes Mellitus

Shahnoza Kadirjonovna Yusupova, Yusupov Kodirjon Abdusattarovich, Muhayyo Komiljon qizi

Xaydarova, Sevara Ravshanbek qizi Halilova

PhD, Associate Professor, Head of the Department of Hospital Therapy and Endocrinology, Andijan State Medical Institute, Andijan, Uzbekistan

PhD, Associate Professor, Department of Military Field Surgery, Andijan State Medical Institute, Andijan, Uzbekistan

Assistant of the Department of Hospital Therapy and Endocrinology, Andijan State Medical Institute, Andijan,

Uzbekistan

Assistant of the Department of Hospital Therapy and Endocrinology, Andijan State Medical Institute, Andijan,

Uzbekistan

At a combination moxonidine and enalaprile in 107 patients2 type of diabetes with arterial hypertension the more expressed hypotensive effect in matching with monotherapy of enalaprile is obtained. Metabolic parameters of a blood also were improved, and the functional activity of a sympato-adrenal system has decreased.

KEYWORDS: moxonidine, enalaprile, arterial hypertension, type 2 diabetes

Every year, the number of patients with type 2 diabetes mellitus (DM) is increasing all over the world. A large number of studies have demonstrated that type 2 diabetes mellitus (DM) is often combined with cardiovascular diseases, including arterial hypertension (AH). The development of diabetes and hypertension are interrelated diseases. Thus, in a study by T.W. Gress et al (2000) showed that over 6 years of follow-up, the incidence of type 2 diabetes in patients with hypertension was more than 2 times higher than in normotensive patients. On the other hand, an increase in the level of glycemia is also associated with an increase in the risk of developing hypertension [1,2,3,5].

Large clinical trials have shown that tight blood pressure control reduces the incidence of cardiovascular disease and mortality in people with type 2 diabetes [7]. Metabolic disorders of all types observed in diabetes, as well as dysregulation of the endocrine system, primarily significant changes in the level of counterinsular hormones, including catecholamines, are the reasons for an increase in blood pressure (BP), which not only aggravates the course of diabetes, but also serves as an additional factor contributing to the deterioration of the function of the cardiovascular and other systems [5,8,10,11].

An effective drug used for the treatment of arterial hypertension is moxonidine, a sympatholytic, an agonist of imidazoline receptors of the central nervous system. A number of clinical studies have shown the effectiveness of moxonidine in the treatment of hypertension, which was comparable to the effectiveness of other modern antihypertensive drugs [4,6,9,11].

The aim of this study is to evaluate the effectiveness of the use of combination therapy of moxonidine with an ACE inhibitor (enalapril) on the functional state of the sympathoadrenal system (SAS), the activity of the key enzyme of oxidative deamination of catecholamines (CA) - monoamine oxidase (MAO) in patients with type 2 diabetes with hypertension.

Material and methods of research: 107 men aged 35 to 65 years (mean age - 55.82 ± 1.3 years) were studied with a diagnosis of type 2 diabetes with hypertension, which was established in accordance with the WHO criteria (1999) and VNOK. The control group consisted of 20 apparently healthy men aged 30-55 years. Patients with type 2 diabetes with hypertension by the method of random sampling after the survey were divided into 2 subgroups, which were comparable in terms of age, duration of arterial hypertension and diabetes mellitus, office systolic and diastolic blood pressure (Table 1).Patients of subgroup - A - 67 people received traditional treatment, consisting of a diet (table No. 9), antihypertensive therapy, antihypertensive therapy (enalapril at a dose of 10 mg per day);

L C C

e-ISSN: 2319-8753, p-ISSN: 2347-6710 www.ijirset.com | Impact Factor: 7.569

Volume 10, Issue 10, October 2021

| DOI:10.15680/IJIRSET.2021.1010101|

Table 1 Clinical characteristics of patients with type 2 diabetes with hypertensio

Indicators	Subgroup A (n=67)	Subgroup B (n=40)
Average age, years	55,73±1,46	56,0±2,68
Blood glucose mmol / l	11,05±0,67	11,14±0,74
Duration of hypertension, years	9,32±0,53	9,9±0,95
Duration of type II diabetes, years	4,96±0,65	5,10±1,07
SBP, mm Hg Art.	163,24±1,86	164,5±3,11
DBP, mm Hg Art.	94,19±0,89	94,5±1,74

Subgroup - B - 40 patients who also received traditional treatment, consisting of a diet (table No. 9), antihypertensive therapy, in addition to antihypertensive therapy (enalapril at a dose of 10 mg per day) received moxonidine (physiotens) in doses of 0.2-0, 6 mg.

To judge the functional state of the SAS, the daily urinary excretion of adrenaline (A), norepinephrine (HA), dopamine (DA) and DOPA was determined by the fluorometric method modified by E.Sh. Matlina. In the blood serum, the MAO activity was determined by the colorimetric method of A.V. Balakleevsky. Determination of lipid peroxidation products (LPO) by the level of malondialdehyde (MDA) in blood serum was carried out according to the method of V.B. Gavrilova, A.R. Gavrilova and A.M. Mazhul, determined by reaction with 2-thiobarbituric acid.

The diagnosis in the examined patients was established on the basis of clinical examination data, functional and laboratory-instrumental research methods. The study was carried out on the 1st day of admission to the hospital before the start of treatment, and 12 weeks after the start of treatment.

The arithmetic mean values for the compared groups and their mean errors $(M \pm m)$ were calculated by the method of variation statistics, the reliability of the difference between the compared values was determined using the Student's t-test.

Results of the study: After the treatment, after 12 weeks in patients of subgroup A, there was a positive dynamics of blood pressure levels, as the levels of SBP and DBP decreased by 15.0% and 9.7%, respectively, and in subgroup B these indicators decreased by 16.8% and by 11%, respectively.

From the data in Table 2, it follows that both drugs are comparable in terms of the hypotensive effect on office SBP and DBP, while Physiotens reduced the magnitude and rate of the morning rise in blood pressure, which makes it a promising drug for the prevention of cerebral and cardiac complications of hypertension.

When analyzing the activity of the sympathoadrenal system after treatment (Table 3) in subgroup A, we observed a statistically significant decrease in the daily excretion of CA and DOPA in relation to the initial values. Thus, the excretion of total A decreased by 12.8% (1.13 times) (P <0.05), HA - by 13.6% (1.14 times) (P <0.02), YES - by 6.4% (1.1 times) (P <0.001), DOPA - by 25.0% (1.25 times) (P <0.001). Also, the indicators of the coefficient ratios of CA, their precursors and metabolites were normalized.

In subgroup B, after treatment with moxonidine, we observed a more pronounced statistically significant decrease in the daily excretion of CA and DOPA, and the values of these parameters approached those of the control group. Thus, the excretion of total A decreased by 20.4% (1.2 times), AN by 25.6% (1.3 times), YES - by 8.9% (1.1 times), DOPA - by 45.4% (1.25 times) (P <0.01-0.001). Also, the indicators of the coefficient ratios of CA, their precursors and metabolites were normalized (Table 2).

Table 2

Daily excretion of catecholamines in healthy and patients with type 2 diabetes in combination with hypertension before and after treatment

		group				
КА,	fraction	I – control	subgroup A (n=67)		subgroup b (n=40)	
мкг/сут	s	(n=20)	Before	After treatment	Before	Before
			treatment		treatment	treatment
А	free	4,6±0,17	6,74±0,27	5,87±0,24	6,16±0,34	5,36±0,29
	cong.	3,6±0,10	8,43±0,38	7,6±0,34	7,85±0,4	6,28±0,32
	sum.	8,2±0,21	15,17±0,6	13,45±0,53*	14,01±0,66	11,64±0,55^
NE	free	9,9±0,21	11,76±0,51	10,82±0,47	11,39±0,59	10,48±0,54
	cong.	8,7±0,21	15,66±0,59	13,31±0,5	14,74±0,71	10,32±0,5
	sum.	18,6±0,29	27,42±0,9	24,13±0,8**	26,12±0,78	20,79±0,62^^
DA	free	152,0±2,69	160,95±2,91	157,73±2,85	153,18±4,14	150,11±4,06

International Journal of Innovative Research in Science, Engineering and Technology (IJIRSET)



e-ISSN: 2319-8753, p-ISSN: 2347-6710 www.ijirset.com | Impact Factor: 7.569

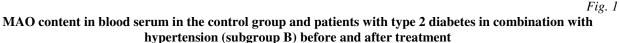
Volume 10, Issue 10, October 2021

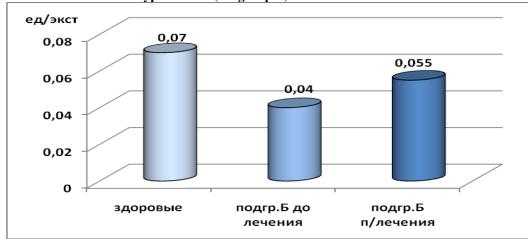
DOI:10.15680/IJIRSET.2021.1010101

	cong.	135,7±2,51	165,48±2,4	148,93±2,16	161,33±4,62	138,74±3,97
	sum.	287,7±3,99	326,42±3,73	306,7±3,54^^	314,5±7,51	288,8±6,88**
DOFA		45,4±0,5	59,99±1,37	47,99±1,10^^	60,20±2,25	48,16±1,80^^

Note: P is the reliability of the differences between the indicator before and after reatment according to Student's t-criterion: * -P < 0.05; ** - P < 0.02; $^{-} P < 0.01$; $^{-} P < 0.001$.

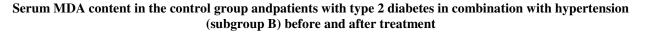
Assessment of monoamine oxidase activity of blood in patients with type 2 diabetes with AH revealed a statistically significant decrease in MAO activity (Table 4). After active therapy with antioxidants, we noted a significant increase in enzyme activity by 20.9% (1.3 times) (P < 0.001), which is higher than the initial level (Fig. 2)





In the group receiving combined antihypertensive therapy with moxonidine, we noted a more significant significant increase in MAO activity by 27.5% (1.4 times) (P < 0.001) in relation to the initial level and the approach of these indicators to the values of the control group.

The results of the analysis of LPO processes showed that there is a significant decrease in the secondary products of LPO - MDA, the level of which decreased from 6.82 ± 0.44 nmol / ml to 4.43 ± 0.28 nmol / ml, which amounted to 53.8% (in 1.54 times). The MDA values after treatment in this subgroup were significantly close to the value of the control group (Fig. 2).



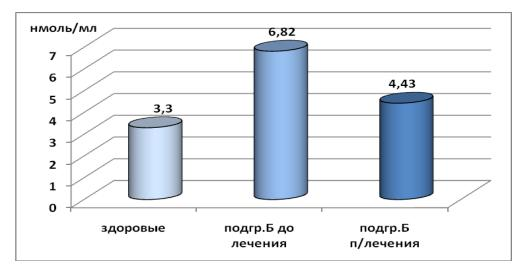


Fig. 1

International Journal of Innovative Research in Science, Engineering and Technology (IJIRSET)

よう家 IJIRSET | e-ISSN: 2319-8753, p-ISSN: 2347-6710| www.ijirset.com | Impact Factor: 7.569

Volume 10, Issue 10, October 2021

DOI:10.15680/IJIRSET.2021.1010101

Discussion. Currently, diabetes is considered not only as a syndrome of hyperglycemia, but also as a systemic metabolic disorder, which is often combined with chronic activation of the sympathoadrenal system.

Moxonidine, which selectively binds to imidazoline receptors, reduces SAS activity and produces a hypotensive effect due to a decrease in peripheral vascular tone, catecholamine secretion, renin and aldosterone activity [7], which is also confirmed by our data. Our studies have shown that a significant change in the LPO system immediately affects the SAS activity, which was expressed by a decrease in the daily excretion of adrenaline, norepinephrine, dopamine and DOPA, an increase in the level and improvement of the catalytic activity of MAO.

In the HOT study, it was shown that target blood pressure levels are very rarely achieved with the use of a single antihypertensive drug [8]. In people with type 2 diabetes, the drug of choice for lowering blood pressure should be an angiotensin-converting enzyme inhibitor or angiotensin receptor blocker, to which a second antihypertensive drug is added as needed.

The results of this study indicate that when moxonidine is added to the first-line antihypertensive drug, along with an increase in the hypotensive effect, it also has a beneficial effect on the normalization of metabolic processes, which reduces the risk of cardiovascular complications in type 2 diabetes with hypertension. Thus, the combined antihypertensive therapy of enalapril with moxonidine in patients with type 2 diabetes with hypertension effectively reduces both systolic and diastolic blood pressure, suppressing the activity of the sympathoadrenal system, and also favorably affects the parameters of carbohydrate metabolism.

REFERNCES

- 1. Babenko A.Yu. The role of hypoglycemic drugs in blood pressure control in patients with type 2 diabetes. Arterial hypertension. 21 (4). 2015. 334-348.
- 2. Izzo R., de Simone G., Trimarco V. at al. Hypertensive target organ damage predicts incident diabetes mellitus. Eur Heart J. epub 27 June 2013.
- Gress TW, Nieto FJ, Shahar E, Wofford MR, Brancati FL / Hypertension and antihypertensive therapy as risk factors for type 2 diabetes mellitus. N Engl J Med. 2000; 342 (13): 905-912.doi: 10.1056 / NEJM200008243430813
- 4. Solomaa VV, Strandberg TE, Vanhanem H, Naukkarinen V, Sarna S, Mietlinen TA. Glucose tolerance and blood pressure: long term follow up in middle aged men BMJ. 1991; 302 (6775): 493-496
- 5. Prichard B., Owens C, Gracham B. Pharmacology and clinical use of moxonidinc, a new centrally acting sympatholytic antihypenensive agent. J. Hum. Hypenens. 1997, 11 (Suppl. 1), S20-S45.
- Tolkacheva V.V., Villevalde S.V., Kobalava Zh.D. The state of carbohydrate metabolism and the transformation of prediabetes into type 2 diabetes mellitus depending on the diagnostic method in patients with high cardiovascular risk arterial hypertension without a history of diabetes mellitus. Arterial hypertension. Volume 18.No.2.2012.C83.
- Waters J., Ashford J., Jager B. et al. Use of moxonidine as initial therapy and in combination in the treatment of essential hypertension - results of the TOPIC (Trial of Physiotens in Combination) Study. J. Clinical Basic Cardiol. 1999, 2. 219-224.
- Hansson L, Zanchetti A, Carruthers SG, Dahlöf B, Elmfeldt D, Julius S, Menard J, Rahn KH, Wedel H, Westerling S. Effects of intensive blood-pressure lowering and low-dose aspirin in patients with hypertension: principal results of the Hypertension Optimal Treatment (HOT) randomized trial. HOT Study Group. Lancet 1998; 351: 1755-1762.
- Akhadov Sh.V., Ruzbanova G.R., Akhadova A.Sh. The effect of the original enalapril Renitek on the reninangitensin-aldosterone and sympathoadrenal systems in patients with arterial hypertension. Arterial hypertension. 2010. Volume 16. No.1. 66-73.
- 10. Chubenko E.A., Belyaeva O.D., Bazhenova E.A., Nifontov S.E., Berkovich O.A. Experience of using moxonidine in patients with metabolic syndrome. Arterial hypertension 2014; 2: 128-135.
- 11. Simonenko V.B., Goryutsky V.N., Dulin P.A. The role of insulin resistance in the pathogenesis of arterial hypertension. Clinical medicine. 2014; 9: 27-33.
- 12. Minushkina L.O. Possibilities of using moxonidine in the treatment of arterial hypertension in patients with metabolic syndrome and diabetes mellitus. Cardiology. 2011; 4: 74-78.





Impact Factor: 7.569





INTERNATIONAL JOURNAL OF INNOVATIVE RESEARCH

IN SCIENCE | ENGINEERING | TECHNOLOGY





www.ijirset.com