

# International Journal of Innovative Research in Science, Engineering and Technology

(An ISO 3297: 2007 Certified Organization)

Vol. 2, Issue 11, November 2013

# OPTIMIZATION OF CARBON SOURCES, TEMPERATURE AND pH FOR NITRATE REMOVAL IN SYNTHETIC NITRATE RICH MEDIUM USING *BACILLUS SP*. (SW-59)

Seenivasagan, R<sup>1</sup>., Rajakumar, S<sup>2</sup>. and Ayyasamy P.M<sup>3</sup>.

Ph.D. Scholar, Department of Microbiology, Periyar University, Salem - 636 011, India<sup>1</sup>.

Assistant Professor, Department of Marine Biotechnology, Bharathidasan University, Tiruchirappalli - 620 024, India<sup>2</sup>.

Assistant Professor, Department of Microbiology, Periyar University, Salem - 636 011, India<sup>3</sup>.

**Abstract:** The efficient nitrate reducing bacterial species was isolated from water sample collected from Salem district of Tamil Nadu, India. The bacterial strain *Bacillus* sp. (SW-59) selected as potential organism and it showed a better nitrate removal efficiency in the nitrate reduction test. Influence of various carbon sources, incubation temperature and pH on nitrate removal was studies in mineral salts medium (MSM) supplemented with 100 mg/L of nitrate. Efficient nitrate reduction of 84.02% was attained in MSM amended with 0.5% of starch at an optimum temperature of 35°C and pH 7. This observation has led to the conclusion that the bacterial strain (SW-59) showed better efficiency for nitrate removal from synthetic nitrate-rich wastewater.

**Keywords:** Nitrate removal, *Bacillus* sp., Carbon source, Starch, Temperature, pH,

#### I. INTRODUCTION

Water wealth was under threat due to one of the most widely existing elements in nature, nitrogen which is an essential element for creatures growing and breeding [1]. Increasing this nitrate concentrations constitute a serious environmental problem, especially groundwater is a source of drinking water [2]. Agriculture is the most extensive source of nitrate to groundwater and additional sources include landfill leachate, leaking septic tanks, animal waste disposal, treated wastewater discharged to rivers and municipal storm water runoff [3, 4]. Nitrate due to its high water solubility imposing a serious threat and causing ecological disturbances [5]. The ecological effects contributing to eutrophication of rivers, hypoxia, toxic algal blooms, shifts in the food chain, loss of biodiversity, loss of fish stocks, habitat degradation in streams, deterioration of water sources, lakes and elevated  $N_2O$  emissions [6]. Nitrate is transformed to nitrite in the digestive system which creates the condition known as methemoglobinemia also called as Blue Baby Syndrome [7].

Due to several hazards by nitrate, proper handling is needed to solve the nitrate contamination in ground water and soil. The physical and chemical technologies for the nitrate removal are relatively expensive and produce concentrated waste brines requiring further treatment or disposal [8]. The biological denitrification is an alternative technology and there are no secondary waste products [9]. Microbes have been applied to clean up groundwater, soils, lagoons, sludge and process-waste streams [10]. Main parameters influencing denitrification are oxygen concentration, the availability of C and NO<sub>3</sub>, temperature and pH [11]. Hence, the present study was aimed to investigate the removal of nitrate by *Bacillus sp.* (SW-59) in the synthetic medium amended with various carbon sources. Effect of various temperatures and pH on the nitrate removal was also studied to find out suitable optimization.

Copyright to IJIRSET www.ijirset.com 6315



# International Journal of Innovative Research in Science, Engineering and Technology

(An ISO 3297: 2007 Certified Organization)

Vol. 2, Issue 11, November 2013 II. MATERIALS AND METHODS

#### A. Bacterial isolation

The bacterial strains were isolated from the water samples collected from Salem district of Tamil Nadu, India. The bacterial strains were screened by nitrate reduction test using potassium nitrate broth for the removal of nitrate. The ability of the isolate to reduce nitrate to nitrite and ammonium were determined by the addition of 1 mL Nessler's reagent to the enriched broth. Based on the deep intensity of the color, the isolate *Bacillus* sp. (SW-59) was selected as best nitrate reducer.

#### B. Optimization of carbon substrates on nitrate removal

Mineral salt medium (MSM) with 100 mg/L of NO<sub>3</sub><sup>-</sup> and 1% of different carbon substrates such as glucose, starch and cellulose were prepared and sterilized. About 10<sup>4</sup> CFU/mL of SW-59 was inoculated to the medium and kept in a shaker (120 rpm) at room temperature for 84h. The samples were drawn aseptically at regular intervals of 12, 24, 36, 48, 60, 72 and 84h and the bacterial growth was analyzed using UV-Vis spectrophotometer (Cyberlab UV100, USA). The reduction of nitrate (phenol disulphonic acid method) and formation of nitrite (NEDA method) and ammonium (Nessler's reagent) in the medium were estimated by standard methods [12].

#### C. Effect of various concentration of starch on nitrate removal

Starch was found to be ideal carbon source in nitrate removal when compared to other carbon sources. Hence, MSM was prepared with 100 mg/L of  $NO_3^-$  and 0.25, 0.50, 0.75, 1.0 and 1.25 % concentrations of soluble starch and sterilized. To this one ml of inoculum containing  $10^4$  CFU/mL of SW-59 was inoculated and kept in a shaker (120 rpm) at  $35^{\circ}$ C for 84h. The samples were aseptically drawn at regular intervals and the bacterial growth, nitrate, nitrite and ammonium were estimated. In this study, starch at 0.5% exhibited a significant nitrate removal. Hence, starch at 0.5% was optimized as a potential concentration for further nitrate removal studies.

#### D. Optimization of various temperatures on nitrate removal

MSM with 100 mg/L of NO<sub>3</sub><sup>-</sup> and supplemented with 0.5% starch was prepared and sterilized. Cells of SW-59 (10<sup>4</sup> CFU/ml) were inoculated to the previously prepared medium and kept in a shaker (120 rpm) at various temperatures 25, 30, 35, 40 and 45°C for 84 h. At every 12h, the bacterial growth, nitrate, nitrite and ammonium contents in the medium were determined.

#### E. Optimization of various pH on nitrate removal

MSM with 100 mg/L of  $NO_3^-$  at various pH (5, 6, 7, 8 and 9) and supplemented with 0.5% starch was prepared and sterilized. About  $10^4$  CFU/ml of SW-59 was inoculated to the medium and kept in a shaker (120 rpm) at presumptively optimized temperature of 35°C for 84 h. Every 12 h, the bacterial growth, nitrate, nitrite and ammonium were estimated

### F. Analysis of Linear correlation $(R^2 score)$

Effect of different carbon sources, starch concentrations, temperatures and pH on nitrate reduction was carried out and the results were interpreted through correlation (R<sup>2</sup> score) using Microsoft Excel (2007 version) to confirm their optimum conditions [13].

#### III. RESULTS AND DISCUSSION

The bacterial species Bacillus sp. (SW-59) was isolated from the water samples of the Salem district and showed better efficiency for the nitrate removal. Bacillus sp. can use  $NO_3^-$  as their primary electron acceptor in aerobic condition when low oxygen availability restricts their metabolism [14]. Thus the bacteria supplies electron from organic degradation and enhances  $NO_3^-$  reduction.



# International Journal of Innovative Research in Science, Engineering and Technology

(An ISO 3297: 2007 Certified Organization)

### Vol. 2, Issue 11, November 2013

### A. Effect of various carbon sources on nitrate removal

Effect of various carbon sources on nitrate removal was carried out and the results are given in Fig. 1. Among the three carbon sources, starch exhibited the highest nitrate reduction rate which was 82.9% and maximum bacterial growth was 1.219 OD at 84 h. The formation of nitrite was found to be maximum 1.213 mg/L (Fig. 1c) in glucose at 12 h and ammonium formation 11.04 mg/L (Fig. 1d) was higher in synthetic medium amended with glucose at 24h. The addition of organic source and carbon energy is required for denitrifications process because in the process of biological denitrification, nitrates are used by bacteria as a final electrons acceptor in the electron transport chain and are reduced to nitrogen [15].

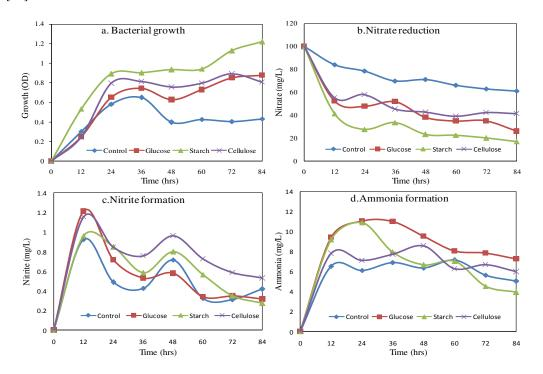


Fig. 1. Optimization of various carbon sources on nitrate removal in synthetic medium

#### B. Effect of various starch concentrations on nitrate removal

The *Bacillus* sp. (SW-59) reduced maximum level of nitrate about 84.08% and bacterial growth of 1.254 OD in synthetic medium with 0.5% starch after 84h (Fig. 2). The nitrite formation was found to be maximum 5.639 mg/L in synthetic medium supplemented with 0.25% starch at 24 h and then decreased thereafter (Fig. 2c). The level of ammonium 18.24 mg/L was also formed in synthetic medium with 0.5% starch at 24h (Fig. 2d). Hence, starch at 0.5% concentration was used as selective carbon source for further experiments of removal of nitrate. Our results are correlated with Kim *et al.* [16] where the use of starch as a carbon source in the on-site biological treatment of nitrate in ground water was successful with a nitrogen removal efficiency of 99.5% and corresponding to 4.3 g of soluble starch.

### C. Effect of various temperatures for nitrate removal

The bacterial isolate SW-59 reduced maximum level of nitrate 83.23% at 35°C for 84 h compare than other temperature (25, 30, 40 and 45°C) and bacterial growth in 1.271 OD at 72h (Fig. 3). The nitrite formation of about 0.596 mg/L in 45°C at 48h and ammonium showed 14.04 mg/L at 25°C (Fig. 3c and d). There were several studies that had investigated the effect of temperature on denitrifications rates. Muller *et al.* [17] studied the denitrification rates found were certainly upper limits because the conditions in vitro supply of NO<sub>3</sub><sup>-</sup> and control of temperature, an aerobiosis and moisture-favor denitrifications.

Copyright to IJIRSET www.ijirset.com 6317



# International Journal of Innovative Research in Science, Engineering and Technology

(An ISO 3297: 2007 Certified Organization)

# Vol. 2, Issue 11, November 2013

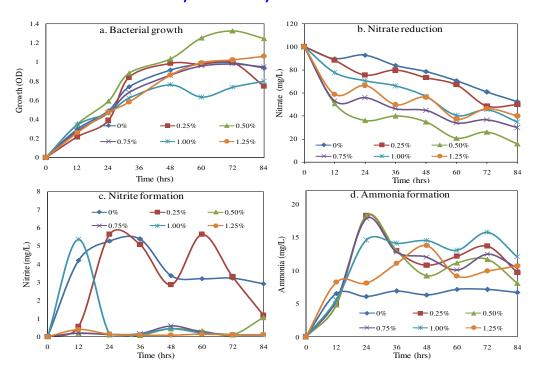


Fig. 2. Optimization of various starch concentration on nitrate removal in synthetic medium

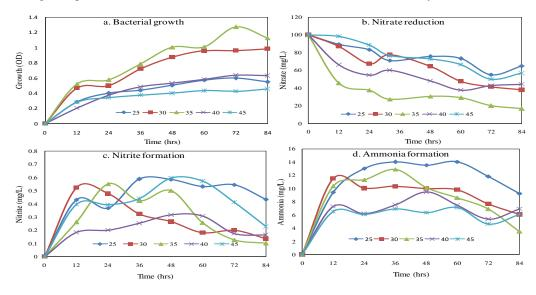


Fig. 3. Optimization of various temperatures on nitrate removal synthetic medium (Legend Values: °C)

Copyright to IJIRSET <u>www.ijirset.com</u> 6318



# International Journal of Innovative Research in Science, Engineering and Technology

(An ISO 3297: 2007 Certified Organization)

### Vol. 2, Issue 11, November 2013

#### D. Effect of pH for nitrate removal

The maximum of nitrate was reduced to 85.88% and bacterial growth of about 1.348 OD in synthetic medium amended with 0.5% starch in pH 7 at 35°C for 84hr when compare than other pH 5, 6, 8 and 9 (Fig. 4). The maximum nitrite 0.917 mg/L at pH 7 for 12h and ammonium 8.48 mg/L at pH 8 for 60h (Fig. 4c and d). However, studies on denitrification in pH were scarce. Saleh-Lakha *et al.* [18] stated that temperature and pH plays a role in influencing denitrifier growth, metabolism, gene expression and subsequent denitrification.

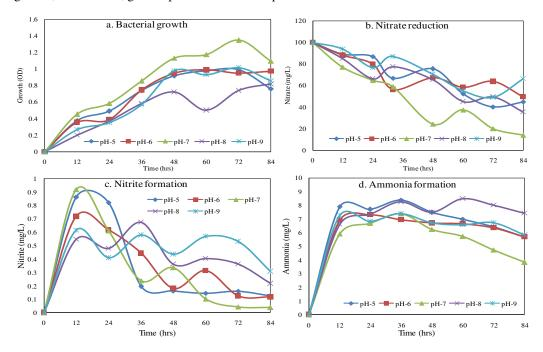


Fig. 4. Optimization of various pH on nitrate removal in synthetic medium

## E. Analysis of linear correlation ( $\mathbb{R}^2$ score) for nitrate reduction

The correlation between the different carbon sources, effects of starch concentration, temperature and pH on nitrate reduction were found to be significant level of 0.959 (Fig. 5). The removal rates of nitrate were plotted versus different carbon source, starch dosage, temperature and pH; the data were plotted on a nearly straight line, indicating that the reaction was pseudo-first-order with respect to optimized conditions. Our result was similar to Song *et al.* [19] in which good agreement with the pseudo first and second order kinetic models with the relatively high correlation coefficients (R<sup>2</sup>>0.98).

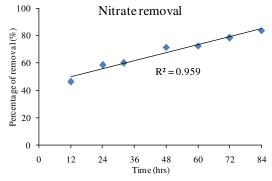


Fig. 5. Analysis of correlation (R<sup>2</sup> score) for optimized values

Copyright to IJIRSET www.ijirset.com 6319



# International Journal of Innovative Research in Science, **Engineering and Technology**

(An ISO 3297: 2007 Certified Organization)

### Vol. 2, Issue 11, November 2013 IV. CONCLUSION

Bacillus sp. SW-59 was isolated from water samples collected from Salem district, Tamil Nadu and had better efficiency in terms of nitrate reduction. The nitrate reduction by SW-59 was severally influenced by various carbon sources, temperature and pH. Starch at 0.5% could be used as the best carbon source, the temperature at 35°C and neutral pH were optimum in the synthetic wastewater. The results of R<sup>2</sup> score showed a good linear correlation between the parameters. Thus, the Bacillus sp. (SW-59) could be reduced nitrate below the permissible limit within 24 h.

#### V. ACKNOWLEDGEMENT

The Authors are thankful to University Grants commission (UGC), New Delhi for providing financial support to carryout this research work.

#### REFERENCES

- Wu, W., Yang, F., and Yang, L., "Biological denitrification with a novel biodegradable polymer as carbon source and biofilm carrier", [1] Bioresource Technology, Vol 118, pp.136-140, 2012.
- Choi J., Batchelor, B., Won, C., and Chung, J., "Nitrate reduction by green rusts modified with trace metals", Chemosphere, Vol 86, pp.860-[2]
- Hiscock, K.M., Lloyd, J.W., and Lerner, D.N., "Review of natural and artificial denitrification of groundwater", Water Research, Vol 25, [3] pp.1099-1111, 1991.
- [4] Schmidt, C.A., Mark and Clark, W., "Efficacy of a denitrification wall to treat continuously high nitrate loads", Ecological Engineering, Vol 42, pp.203-211, 2012.
- Liu, A., Ming, M., and Ankumah, R.O., "Nitrate contamination in private wells in rural Alabama, United States", Science of the Total [5] Environment, Vol 346, pp.112-120, 2005.
- Warneke, S., Schipper, L.A., Bruesewitz, D.A., and McDonald, I., "Stewart cameron rates, controls and potential adverse effects of nitrate removal in a denitrification bed", Ecological Engineering, Vol 37, pp.512-522, 2011.
- Chan, T.Y.K., "Vegetable-borne nitrate and nitrite and the risk of methaemoglobinaemia", Toxicology Letters, Vol 200, pp.107-108, 2011. [7]
- Ergas, S. J., and Rheinheimer, D.E., "Drinking water denitrification using a membrane bioreactor", Water Resources, Vol 38, pp.3225-3232, [8]
- Moreno, B., Gomez, M.A., Ramos, A., Gonzalez-Lopez, J., and Hontoria, E., "Influence of inocula over start up of a denitrifying submerged filter applied to nitrate contaminated groundwater treatment", Journal of Hazardous Material, Vol 127, pp.180-186, 2005.

  Boopathy, R., "Factors limiting bioremediation technologies", Biorecourse Technology, Vol 74, pp.63-67, 2000. [9]
- [10]
- Lind, L.P.D., Audet, J., Tonderski, K., and Hoffmann, C.C., "Nitrate removal capacity and nitrous oxide production in soil profiles of [11] nitrogen loaded riparian wetlands inferred by laboratory microcosms", Soil Biology & Biochemistry, Vol 60, pp.156 – 164, 2013.
- [12] APHA., "Standard methods for the examination of water and wastewater", 21st American Public Health Association, Baltimore, Mary, USA,
- [13] Park, D., Yun, Y.S., and Park, J.M., "Use of dead fungal biomass for the detoxification of hexavalent chromium: screening and kinetics", Process Biochemistry, Vol 40: pp.2559-2565, 2005.
  Granli, T., and Bockman, O., "Nitrous oxide from agriculture". Norwegian Journal of Agricultural Science, Vol 12, pp.128, 1994.
- Cyplik, P., Marecik, R., Piotrowska-Cyplik, A., Olejnik, A., Drożdżyńska, A., and Chrzanowski, L., "Biological Denitrification of High [15] Nitrate Processing Wastewaters from Explosives Production Plant", Water Air Soil Pollution, Vol 223, pp.1791-1800, 2012.
- Kim, Y.S., Nakano, K., Lee, T.J., Kanchanatawee, S., and Matsumura, M., "On-site nitrate removal of ground water by an immobilized [16] psychrophilic denitrifier using soluble starch as a carbon source", Journal of Bioscience and Bioengineering, Vol 93, pp.303-308, 2002.
- Muller, M.M., Sundman, V., and Skujinst, J., "Denitrification in Low pH Spodosols and Peats Determined with the Acetylene Inhibition [17] method", Applied and Environmental Microbiology, Vol 40, pp.235-239, 1980.
- Saleh-Lakha, S., Shannon, K.E., Henderson, S.L., Goyer, C., Trevors, J.T., Zebarth, B.J., and Burton, D.L., "Effect of pH and Temperature on Denitrification Gene Expression and Activity in Pseudomonas mandelii\_Saleema", Applied and Environmental Microbiology, Vol 75, pp.3903-3911, 2009.
- Song, H., Yao, Z., Wang, M., Wang, J., Zhu, Z., and Li, A., "Effect of dissolved organic matter on nitrate-nitrogen removal by anion [19] exchange resin and kinetics studies", Journal of Environmental Sciences, Vol 25, pp.105-113, 2013.