

(An ISO 3297: 2007 Certified Organization) Vol. 3, Issue 8, August 2014

The Influence of Dopant and Substrate Temperature on the Current-Volltage Characteristics for CdTe/P-GaAs Heterojunction

F.Y. Al- Shaikley¹, M.F.A.Alias², A.A.Alnajjar³, A.A.J.Al-Douri³

Assistant Professor, Department of Physics, Education College, Al-Mustansirya University, Baghdad-Iraq¹

Professor, Department of Physics, Science College, University of Baghdad, Baghdad-Iraq²

Associate Professor, Department of Applied Physics, Sciences College, University of Sharjah, Sharjah-UAE³

Professor, Department of Applied Physics, Sciences College, University of Sharjah, Sharjah-UAE³

ABSTRACT: Thin films of undoped and doped CdTe with thickness around 500 ± 10 nm were deposited by thermal evaporation technique onto (100) p-GaAs wafer. The effect of both Al and Sb dopant percentages (0.5, 1.5 and 2.5) and substrate temperatures (RT and 423K) on the optoelectronic properties of CdTe/p-GaAs heterojunction was studied. I-V characteristics under illumination for the prepared CdTe/p-GaAs heterojunctions showed a good significant photovoltaic effect. The value of short circuit current (I_{sc}) for CdTe/p-GaAs heterojunction doped with Sb was higher than that doped with Al. The effect of Al doping on the value of the open-circuit voltage (V_{oc}) was more than Sb doped. The outcomes of all these measurements for various (Al and Sb)doping of thin CdTe deposited on GaAs were indicated that 2.5%Sb-doped CdTe/p-GaAs heterojunction device used as basic for fabricating photo sensors.

KEYWORDS: CdTe/p-GaAs heterojunction, Al and Sb dopant, I-V characterization.

I. INTRODUCTION

The fabrication of II-VI/III-V heterojunctions has been a topic of great interest due to their potential applications in optoelectronic devices [1]. The most promising of these devices had cadmium telluride (CdTe) as one of the semiconductors in the junction. CdTe is a unique among II-IV group of binary semiconducting compounds, as it has both p- and n-type conduction [2]. This permits the fabrication of solar cells in both homo- and heterojunction configuration [3-6]. Its band gap about 1.5eV, just in the middle of the solar spectrum, and possess high absorption coefficient (α) (>10⁴ cm⁻¹) for the visible solar spectrum make CdTe very good candidate material for photovoltaic conversion [7]. Moreover CdTe has attracted much attention for producing X-ray and gamma-ray detectors operating at room temperature [8,9], as well as a buffer layer for the growth of Hg_{1-x}Cd_xTe or Hg_{1-x}(Cd_yZn_{1-y})_xTe for infrared detectors [10-12] and it is a promising host material as doping with magnetic impurities such as Co, Fe, Mn for magneto-optic devices [13-15].

The use of III-V semiconductors substrates such as GaAs has been largely explored in photonic and high-speed optoelectronic monolithic devices due to their direct band gap and the possibility to use them as high-quality massive substrates [16]. Thin CdTe films are usually grown on GaAs substrate, despite the high lattice mismatch between CdTe and GaAs, because the strain induced by lattice mismatch can be relaxed by misfit dislocations [17].

Several techniques had been reported to the growth of CdTe on GaAs substrates, such as pulsed laser deposition (PLD) [18], hot wall epitaxy (HWE) [19], metal organic chemical vapor deposition (MOCVD) [20], radio frequency (RF) sputtering [21], molecular beam epitaxy (MBE) [22], and thermal evaporation method [23].



(An ISO 3297: 2007 Certified Organization)

Vol. 3, Issue 8, August 2014

The main focus of this work is to study the optoelectronic properties of CdTe/p-GaAs heterojunctions fabricated using thermal evaporation technique. This method is much less complicated than the techniques currently used for fabrication CdTe / GaAs heterojunction. The effect of dopant concentration of Al and Sb at both substrate temperatures (RT and 423K) on the optoelectronic properties for CdTe/p-GaAs heterojunctions has been investigated.

II. EXPERIMENTAL PROCEDURE

Heterojunctions of CdTe/GaAs have been fabricated at both substrate temperatures (T_s) equal to room temperature (RT) and 423K by thermal evaporation technique at vacuum about 10⁻⁶ Torr using the Edward E306A coating system. The thickness (t) of undoped and doped CdTe with various weight percentages (0.5, 1.5, and 2.5) of Al and Sb was around 500±10nm. The p-type of GaAs wafer (Zn-doped GaAs ($p=(1-5)x10^{17}cm^{-3}$)) with thickness 600µm and (100) orientation was used in this work. A GaAs wafer was clean and prepare with processes mentioned in ref. [24].

The illuminated current-voltage (I-V) characteristics at room temperature under forward and reverse bias voltages within the range and (-2.0-2.0)V for CdTe/GaAs heterojunction prepared with various deposition conditions were performed with different intensities (20, 60 and 100)mW/cm² measured by solar meter by using a Halogen lamp type Kaiser at Sharjah University, Sharjah-UAE.

III. RESULTS AND DISCUSSION

The current-voltage characteristics under illumination are one of the optoelectronic characteristic for heterojunction. The photocurrent is considered as an important parameter that plays an effective role in solar cell devices.

The I-V characteristics at the forward and reverse-bias voltage in dark and under illumination from the CdTe side, with various light intensity (20, 60 and 100 mW/cm²) for undoped and doped CdTe/p-GaAs heterojunctions with various doping percentage of Al and Sb deposited at RT and 423K are investigated. From this investigation, it has been selected some of heterojunctions which are possessed more sensitivity to illumination than the other prepared heterojunctions. The current-voltage characteristics under illumination of the selected heterojunctions are shown in Figs.1,2,3 for CdTe/p-GaAs. It is observed that, in general, the forward I-V characteristics in dark of these heterojunction show the exponential rise at low voltage (below 0.2V). This is due to the decrease in the width of depletion region at the junction as a result of an increase in the majority carriers injected by the applied voltage which lead to the decrease in the built-in potential. As the bias is increased the forward current (I_f) increases and the deviation from the exponential behavior is highlighted in these figures. At higher voltage the I-V dependence are linear due to the influence of appreciable series resistance on the junction characteristics [24]. Upon illumination of the junction, more carriers are generated and forward current increases.

Figs.1,2,3 show the I-V characteristics for undoped and 2.5% Al-doped CdTe/p-GaAs heterojunctions deposited at 423K and for 1.5% and 2.5% Sb-doped heterojunctions deposited at RT and 423K respectively. It is seen that the illuminated forward current increases with increasing the incident light intensity and with increasing the bias voltage.



(An ISO 3297: 2007 Certified Organization)

Vol. 3, Issue 8, August 2014

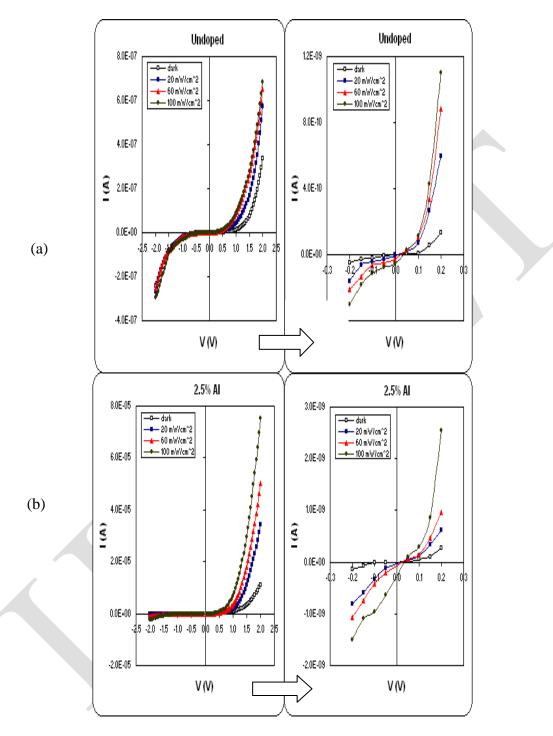


Fig.1 I-V characteristics for CdTe/p-GaAs heterojunctions deposited at 423K in dark and under illumination with various light intensity for (a) undoped and (b) 2.5% Al-doped.



(An ISO 3297: 2007 Certified Organization)

Vol. 3, Issue 8, August 2014

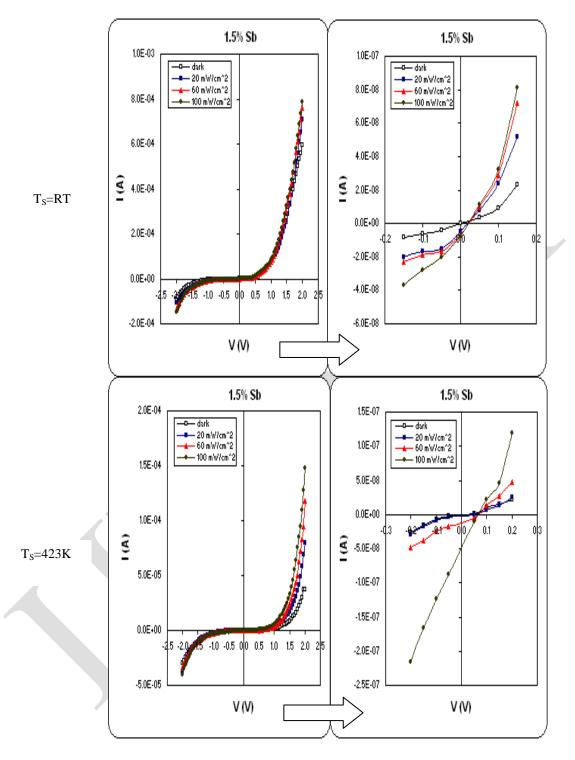


Fig.2 I-V characteristics CdTe/p-GaAs heterojuntions deposited at RT and 423K in dark and under illumination with various light intensity for 1.5% Sb-doped.



(An ISO 3297: 2007 Certified Organization)

Vol. 3, Issue 8, August 2014

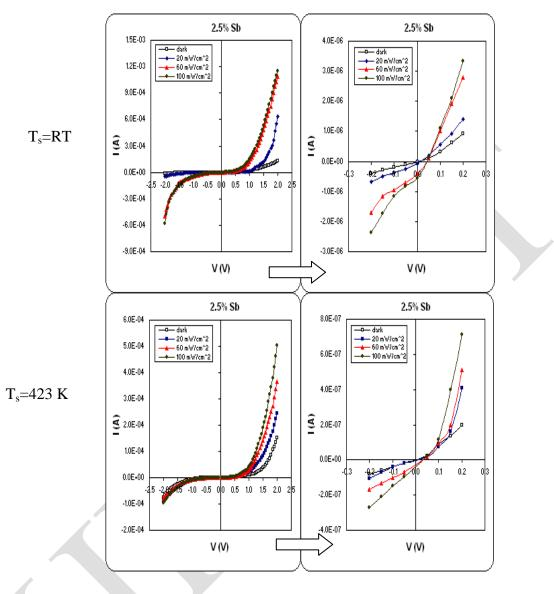


Fig.3 I-V characteristics in dark and under illumination with various light intensity for 2.5%Sb-doped CdTe/p-GaAs heterojunctions deposited at RT and 423K.

Also it is clear that illuminating the junctions increased the reverse bias current as expected from the electron-hole pair generation in the depletion region if the incident photon energy is greater than the smallest direct band gap of the heterojunction [25].

The generated electron-hole pairs within the depletion width, and within a diffusion length outside of the depletion width are quickly swept away due to the strong electric field producing the photocurrent in the reverse-bias direction which increases with increasing of the incident light intensity due to the increase in the number of photo generated electrons and holes in the depletion region [25].

Another noticeable remark from Figs.1,2,3 is that, in general, the effect of illumination on the reverse current (I_r) for heterojunction doped with 2.5% Al deposited 423K is more than those for doped with 2.5% Sb and undoped



(An ISO 3297: 2007 Certified Organization)

Vol. 3, Issue 8, August 2014

heterojunctons. Also it is found that I_r increases about one order of magnitude with increasing of the incident light intensity to 100mW/cm^2 at reverse bias voltage equal to 0.2V.

The results of the current-voltage characteristics under illumination for CdTe/n-GaAs heterojunctions in earlier paper [23] showed more significant photovoltaic effect than for CdTe/p-GaAs heterojunctions in the present work. The outcome of above measurements indicates clearly a good response of these prepared heterojunctions to illumination which makes them a candidate for fabrication optoelectronic devices. This required a lot of investigation to enhance this response by look for other parameters such as thickness of film, annealing temperature and also to study the surface analysis of heterojunction with conjunction with various parameters. The short circuit current (I_{sc}) and open circuit voltage (V_{oc}) are among several main parameters used to describe device behavior and quality.

Figs.4 (a and b) illustrate the variation of I_{sc} and V_{oc} as a function of doping percentage of Al and Sb in the CdTe thin film for CdTe/p-GaAs heterojunctions, which deposited at RT and 423K and illuminated at a light intensity of 100mW/cm² (AM1). Fig.4 (a) shows that the increasing in doping percentage caused an increase in the value of I_{sc} about one order of magnitude for Al-doped CdTe/p-GaAs heterojunctions deposited at RT and 423K, however opposite trend has been observed for heterojunction deposited at RT and doped with 2.5% Al, i.e., the value of I_{sc} is decreased. The increase in doping percentage of Sb from 0.5% up to 2.5% resulted to an increase in I_{sc} around a factor of five times and one order of magnitude for heterojunctions deposited at RT and 423K respectively. In general, it can be noticed that the effect of both T_s on I_{sc} for heterjunction doped with Sb is clearer than for heterojunction doped with Al. The value of I_{sc} for Sb-doped heterojunction is more than that for heterojunction doped with Al.

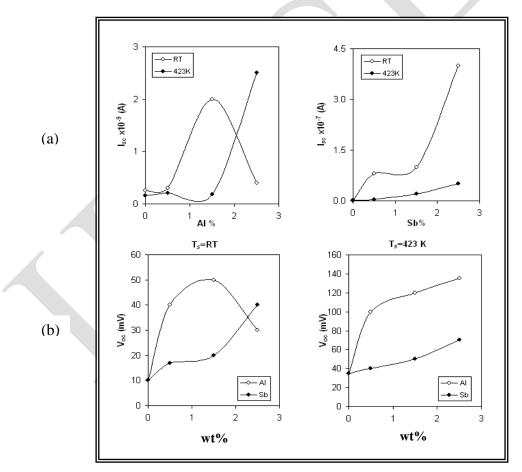


Fig.4 Variation of (a) I_{sc} , (b) V_{oc} with doping percentage of Al and Sb for CdTe/p-GaAs heterojunction deposited at RT and 423K.



(An ISO 3297: 2007 Certified Organization)

Vol. 3, Issue 8, August 2014

In general, Fig.4 (b) illustrates that the effect of Al doping on Voc is more than that for doped with Sb at both deposition temperatures. The value of V_{oc} is increased around a factor of five and four for Al- and Sb-doped heterojunctions deposited at RT with increasing doping to 1.5% and 2.5% respectively. An opposite trend is shown for heterojunction doped with 2.5 % Al and deposited at RT.On the other hand, the value of V_{oc} is increased about one order of magnitude and around a factor of two times for heterojunctions doped with Al and Sb which deposited at 423K respectively. Another noticeable remark is that the value of V_{oc} for heterojunctions deposited at 423K is more than that deposited at RT for both types of doping.

The reduction in the Isc and Voc values can be attributed to various factors such as the presence of series resistance, doping concentration on both sides of the junction, and high defect density as a result of the large lattice mismatch between CdTe and GaAs which give rise to allowed energy states within the band gap and i.e within the depletion region and these interface states introduce very effective recombination centres for the photo generated electrons and holes [26, 27].

IV. CONCLUSION

Studies of I-V characteristics under illumination with various light intensity (20, 60 and 100) mW/cm² for CdTe/p-GaAs heterojunctions were performed in an attempt to enhance understanding how processing steps including the addition of aluminium, antimony in CdTe thin film and substrate temperature affects the heterojunction's properties. From the results of these studies it can conclude that:

I-V characteristics under illumination for CdTe/p-GaAs heterojunctions showed a good significant photovoltaic effect.

In general, the value of I_{sc} for CdTe/p-GaAs heterojunction doped with Sb is more than that for Al-doped.

The effect of T_s on I_{sc} for heterjunction doped with Sb is more clear than for heterojunction doped with Al

The influence of Al doping on V_{oc} is higher than that for Sb at both T_s .

The value of V_{oc} for heterojunctions deposited at 423K is more than that deposited at RT for both types of doping.

CdTe/p-GaAs heterojunctions doped with 2.5%Sb in CdTe thin films deposited at RT and 423K indicate clearly a good response to illumination which make it a candidate material for fabricating optoelectronic devices.

REFERENCES

[1] M.] M. Kim, M. Han, T. Kang, and T. Kim, "Effect of thermal annealing on the structural and optical properties of CdTe (111)/GaAs (100) heterostructures", Thin Solid Films, V.310, 132-173, 1997.

C.Panchal, A. Opanasyuk, V. Kosyak, M. Desai, and I. Protsenko," Structural and Sub structural Properties of the Zinc and Cadmium [2] Chalcogenides Thin Films ", J. Nano-Electron. Phys., V.3, N.1 , 274-301, 2011.

W. Mohamed and M. Shehathah," Effect of Series Resistance on Photovoltaic Properties of In-Doped CdTe Thin Film Homojunction [3] Structure", Engineering Journal of the University of Qatar, V.14, 161-175, 2001.

M. Radu, V. Ghenescu, I. Stan, L. Ion, C. Besleaga, A. Nicolaev, T. Mttran, C. Tazlaoanu, A. Radu, O. Porumb, M. Ghenescu, M. Gugiu, and [4] S. Antohe, "Photovoltaic Properties of the CdS/CdTe Heterojunction Solar Cell Before and After Proton Irradiation", Chalcogenide Letters, V.8, N.8,477-485,2011.

L. Tingliang, H. Xulin, Z. Jingquan, F. Lianghuan, WuLili, L. Wei, Z. Guanggen, and L. Bing," Effect of ZnO Films on CdTe Solar Cells", [5] Journal of Semiconductors", V.33, N.9,093003-0930036-1-6, 2012.

C. Li, J. Poplawsky, Y. Wu, A. Lupini, A. Mouti, D. Leonard, N. Paudel, K. Jones, W. Yin, M. Al-Jassim, Y. Yan, and S. Pennycook,," From [6] Atomic Structure to Photovoltaic Properties in CdTe Solar Cells", Ultramicroscopy, V.134, 113-125,2013.

V. Nikale, S. Shinde, C. Bhosala, and K. Rajpure," Physical properties of spray deposited CdTe thin films: PEC performance", Journal of [7] Semiconductors, V.32, N.3 033001-1-7, 2011.

[8] N. Lovergine, P. Prete, L. Tapfer, F. Marzo and A.M. Mancini, "Hydrogen Transport Vapour Growth and Properties of Thick CdTe Epilayers for RT X-ray Detector Applications", Cryst. Res. Technol., V.40, N.10-11,1018-1022, 2005.
[9] V. Gnatyuk, S. Levytskyi, O. Vlasenko, and T. Aoki," Electrical Properties of CdTe-Based Structures with an *n*-Layer Formed by Laser-

Induced Doping", Journal of Advanced Research in Physics, V.2, N.2,021103-1-4,2011.

[10] D. Protasov, V. Kostuchenko, V. Varavin, S. Dvoretsky, and N. Mikhailov, "Determination of Shockley-Read recombination center Parameters in MBE p-Hg_{1-x}Cd_xTe/GaAs via Photoconductivity in Magnetic Field ", Physica Status Solidi (c), V.7, N.6, 1633-1635, 2010.

[11] M. Chakraborty," Dimentional Effect on Optical Properties of Cadmium Zinc Telluride Thin Films", International Journal of Engineering Science and Technology, V.3, N.10, 7402-7407, 2011.



ISSN: 2319-8753

International Journal of Innovative Research in Science, Engineering and Technology

(An ISO 3297: 2007 Certified Organization)

Vol. 3, Issue 8, August 2014

[12] M. Jaime-Vasquez, R. Jacobs, C. Nozaki, J. Benson, L. Almeida, J. Arias, and J. Pellegrino, "Understanding the Evaluation of CdTe Buffer Layer Surfaces on ZnTe/Si(211) and GaAs (211)B during Cyclic Annealing", Journal of Electronic Materials, V.41, N.10, 2975-2980,2012.
 [13] I. Caraman, G. Rusu, and L. Leontie," Photoelectrical and Optical Properties of Cd_{1-x} Mn_xTe Single Crystal and Thin Films JOAM", J.

Optoelectronics and Advanced Materials, V.8, N.1, 107-111,2006. [14] U. Alver, E. Bacaksız, and E. Yanmaz," Structural and Magnetic and Optical Properties of Co-Diffused CdTe thin Films", Journal of Alloys

and Compounds, V. 456, 6-9, 2008. [15] S. Gad1, M. Boshta1, A. Abo El-Soud and Y. el-Gendy," Effect of Annealing Temperature on the Structural and Optical Properties of Cd_{1-x}

Mn_xTe Thin Films", International Journal of the Physical Sciences, V.5, N.7,1004-1008, 2010.

[16] C. Polop, I. Mora-Sero, C. Munuera, J. Garcia de Andres, V. Munoz-Sanjose, and C. Ocal," Twin Coarsening in CdTe(111) Films Grown on GaAs(100) ", Acta Material, V.54, 4285-4291, 2006.

[17] A. Al-Douri, A. Alnajjar, M. Alias and F. Al-Shakily," Morphology of CdTe Thin Films and CdTe/GaAs Heterojunction", International Journal of Nanoelectronics and Materials, V.5, N.1, 67-75, 2012.

[18] W. Shen and H. Kwok, "Crystalline phases of II-VI compound semiconductors grown by pulsed laser deposition", Appl. Phys. Lett., V. 65, N. 17, 2162-2164,1994.

[19] J. Wang, K. Kikuchi, B. Koo, Y. Ishikawa, W. Uchida and M. Isshiki, "HWE growth and evaluation of CdTe epitaxial films on GaAs", J. Cryst. Growth, V.187.373-379,1998.

[20] M. Niraula, T. Aoki, Y. Nakanishi, and Y. Hatanaka, "Growth and doping studies of CdTe epilayers on GaAs substrates by low-pressure plasma-radical-assisted metalorganic chemical vapor deposition", J. Cryst. Growth, V.200, 90-95, 1999.

[21] M. Melendez-Lira, S. Lopez-Lopez, Z. Rivera-Alvarez, and S. Jimenez-Sandoval, "Optical and Structural Characterization of the Heterostructure CdTe/GaAs Grown by RF Sputtering", Superficies y Vacio, V.8, 85-88, 1999.

[22] J. Kim, R. Jacobs, L. Almeida, M. Jaime-Vasquez, C. Nozaki, J. Smith," TEM Characterization of HgCdTe/CdTe Grown on GaAs(211)B Substrates", Journal of Electronic Materials, V.42, N.11,3142-3147, 2013.

[23] F. Al-Shaikley, M. Alias, A. Alnajjar, and A. Al-Douri," Current-Voltage Characteristics under Illumination for CdTe/n-GaAs Heterojunction", The Twenth Scientific Conference of College of Education, Al-Mustansirya University, V.4.,668,2013.

[24] S. Iyayi and A. Oberafo, "Studies on a-Se/n-Si and a-Te/n-Si Heterojunctions", J. Appl. Sci. Environ. Mgt., V.9, N.1,143-145,2005.

[25] D. Neamen, "Semiconductor Physics and Devices", 1992.

[26] R. Masut, A. Roth, J. Dubowski and L. Lenchyshyn, "Characterization of CdTe/GaAs Heterojunctions with Photo voltage Measurements", Semicond.Sci. Technol., V.1, 226-228,1986.

[27] P. Sarmah and A. Rahman, "Current-Voltage Characteristics of Ag, Al, Ni-(n)CdTe Junctions", Bull. Mater. Sci., V. 24, N.4, 411-414, 2001.