

(An ISO 3297: 2007 Certified Organization)

Vol. 3, Issue 7, July 2014

Palm Oil Cake: A Potential Substrate for L-Asparaginase production

Ch V Satya^{*}, C. Anuradha, D. Sri Rami Reddy

Center for Biotechnology, Department of Chemical Engineering, College of Engineering, Andhra University,

Visakhapatnam - 530 003, AP, India

ABSTRACT: L-asparaginase is one of the known drugs in the treatment of cancer especially acute lymphoblatic leukemia. In this study, the production of high levels of L-asparaginase was obtained from *Aspergillus wentii*in solid state fermentation using agro industrial wastes like coconut oil, palm oil, white and black sesame oil cakes. Palm oil cake showed maximum enzyme production with *Aspergillus wentii* when used as the substrate source in solid state fermentation (SSF). A 48 h fermentation time under aerobic conditions with moisture content of 89.51% and inoculum volume 30% V/W in SSF appeared optimal for enzyme production. The optimum temperature and pH for enzyme activity were 34°C and 5.8 respectively.

KEY WORDS: Solid state fermentation, Palm oil cake, Asparaginase, Aspergillus wentii

I. INTRODUCTION

L-asparaginase attracted much attention because of its use as effective therapeutic agent against lymphocytic leukemia and other kinds of cancer in man (1). Cancer cells differentiate themselves from normal cells in diminished expression of L-asparagine (2, 3). Hence, they are not capable of producing L-asparagine, and mainly depend on the L-asparagine from the circulating plasma pools (2).

L-asparaginase production using microbial systems has attracted considerable attention, owing to the costeffective and eco-friendly nature. A wide range of microorganisms such as filamentous fungi, yeasts, and bacteria have proved to be beneficial sources of this enzyme (4, 5, 6, 7, 8)

The SmF technique is a cost intensive, highly problematic, and poorly understood unit operation (9). SSF offers numerous advantages over submerged fermentation (SmF). SSF should not be seen as a technology, which can simply replace SmF. Solid-state fermentation is a very effective technique as the yield of the product is many times higher when compared to that in SmF(10), and it also offers many other advantages (11).

The objective of this study was to produce L-asparaginase from *Aspergillus wentii* with palm oil cake by solid state fermentation.

II. MATERIALS AND METHODS

Microorganism and cultivation conditions: *Aspergillus wentii* NCIM 941 procured from National Collection of Industrial Microorganism (NCIM), Pune, wasmaintained on potato dextrose agar medium, incubated at 37^oC, stored in refrigerator and subcultured monthly.

Copyright to IJIRSET



(An ISO 3297: 2007 Certified Organization)

Vol. 3, Issue 7, July 2014

Preparation of seed medium

Conidial suspension was prepared from a freshly raised four day old culture of *Aspergillus wentii* and inoculated to 100 ml of asparagines-dextrose-salts broth that contained L-asparagine (1.0%), dextrose (0.2%), $kH_2PO_4(0.05\%)$, MgSO₄.7H₂O(0.01%) and pH was adjusted to 7.2 (12).

Substrates: Locally available coconut oil cake, palm oil cake, black sesame oil cake and white sesame oil cake were obtained from M/S Laxmi Durga Enterprises Oil mill and grounded. The ground material was collected and used as substrate in SSF.

Enzyme production by Solid State Fermentation

Five grams of the oil cake was taken in 250 ml Erlenmeyer flasks and moistened with 4 ml 0.01M phosphate buffer (pH 6.5). The thoroughly mixed fermentation media was sterilized by autoclaving for 15 min at 15 psi and 121° C and then inoculated with 1 ml of the previously prepared fungal suspension at 37° C for desired time period.For the extraction of crude enzyme, weighed quantity of fermented substrate was mixed with phosphate buffer (1:5) (13,14). The mixture was homogenized, filtered and the filtrate was centrifuged and clear supernatant was used for enzyme assay.

Quantitative assay for the estimation of L-asparaginase Activity:

To determine the enzyme activity, 5mL of the culture broth was withdrawn aseptically from the flasks at an interval of every 24h. The broth was filtered using Whatmann filter paper no.1 and then centrifuged at 9000 rpm for $8\min(14)$. The supernatant thus obtained was used as crude extract for L-asparaginase assay. Assay of enzyme was carried out as per Imada *et al.*(15).

International Unit

The enzyme activity was expressed in IU. One IU of L-asparaginase is the amount of enzyme which liberates 1μ mole of ammonia per mL per min(μ mole/mL/min)

III. RESULTS AND DISCUSSION

In SSF, the selection of a suitable substrate for the fermentation process is a critical factor. In the present study, among the four substrates screened (Fig 1)palm oil cake with *A. wentii* gave highest enzyme production. The optimization studies of the fermentation parameters were carried out using palm oil cake as the substrate for the production of L-asparaginase.



(An ISO 3297: 2007 Certified Organization)

Vol. 3, Issue 7, July 2014

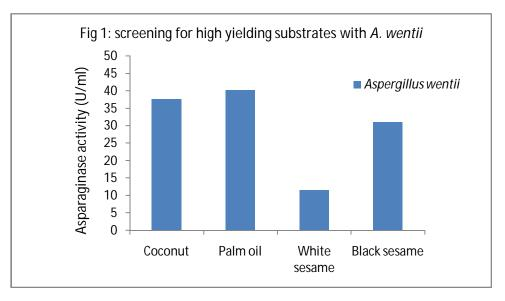


Fig 1:Screening for high yielding substrates with A. wentii

Effect of Incubation time, moisture content, Temperature, pH on L-asparaginase production by *Aspergillus* species

SSF was carried out for a period of 144h. The fermented flasks were taken at every 24h and the enzyme extraction was done as described earlier. The enzyme production showed growth relatedness as the fermentation time progressed and the maximum enzyme production(73.251 IU) was observed after 48h. (Fig 2). Similar observations were reported by Alberdon Silva Santos et al¹³ for the production of L-asparaginase by *Aspergillus terreus* at 48th h.

Production medium with different moisture content was used to determine its influence on asparaginase production. Maximum enzyme yield was observed at 89.51% (v/w) with 82.353 IU of enzyme activity(Fig 3). Moisture content is a critical factor in SSF since the moisture of the medium determines the microbial growth and enzyme yield (16)

Incubation temperature is another important factor, which affects the enzyme production in SSF. Maximal enzyme production of 84.954 IU was recorded at 34°C and production was reduced at temperatures higher than 34°C(Fig 4).

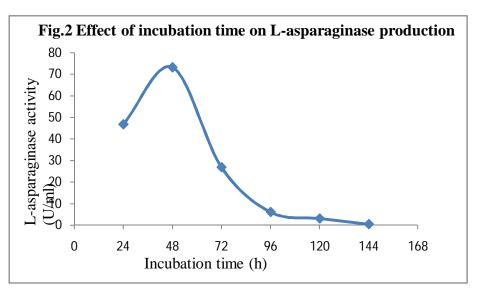
The pH influence on L-asparaginase activity was studied using 0.1 M phosphate buffer at different pH values of 5.7-8.0 and maximum enzyme activity 90.025 IU was obtained with pH 5.8, with a gradual decrease at lower pH value, as well as a sharp decline at higher values (Fig 5). pH strongly influence many enzymatic processes and transports the cell growth and product production.Similar observations were reported by Abha Mishra¹⁷ with pH 6.5 for the production of L-asparaginase from*Aspergillus niger* under solid state fermentation.

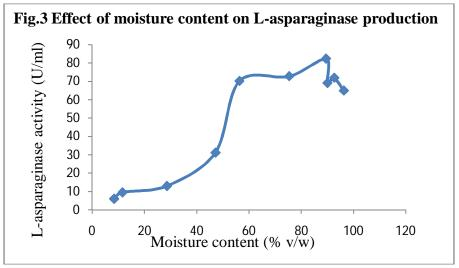




(An ISO 3297: 2007 Certified Organization)

Vol. 3, Issue 7, July 2014

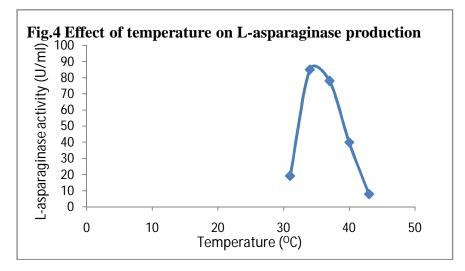


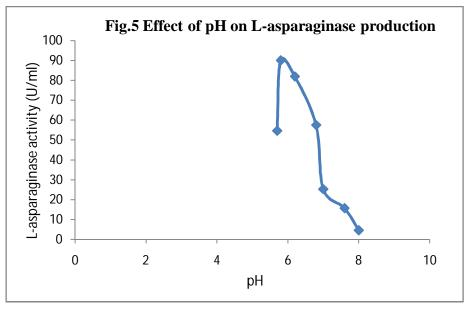




(An ISO 3297: 2007 Certified Organization)

Vol. 3, Issue 7, July 2014







In the present investigation, the maximum value of L-asparaginase activity obtained after the optimization of all the fermentation parameters was (89.954 IU), which clearly demonstrated the scope for exploring filamentous fungi for the production of therapeutic enzymes like L-asparginase using SSF.



(An ISO 3297: 2007 Certified Organization)

Vol. 3, Issue 7, July 2014

L-asparaginase can be produced from low-cost untreated biomass residues without addition of supplements to enhance growth or production. SSF revealed the possibilities of effective utilization of oil cakes for value addition through biotechnological means. These processes help in reducing the outlay of production.

The study suggests that choosing an appropriate substrate and organism when coupled with process level optimization improves enzyme production markedly. Developing an asparaginase production process based on palm oil cake as a substrate using *Aspergillus wentii* in SSF is economically attractive as it is a cheap and readily available raw material in agriculture based countries.

ACKNOWLEDGEMENT

Author Ch V Satya is thankful to Department of Science and Technology, New Delhi for financial assistance under Women Scientist (WOS-A) Scheme.

REFERENCES

- 1. Ekert H: Clinical paediatric Haemotology and oncology, Black well Sci. Pub New York 1982, pp: 245
- Swain AI, Jaskolski M, Housset D, Mohana Rao JK, Włodawer A: Crystal structure of *Escherichia coli* L-asparaginase, an enzyme used in cancer therapy. Proc Natl Acad Sci USA 1993; 90:1474-1478
- Mannan, S, Sinha A, Sadhukhan R, Chakrabarty SL: Purification, characterization and antitumor activity of L-asparaginase isolated from *Pseudomonas* stutzeri MB- 405. Curr Microbiol 1995; 30:291-298
- 4. Sarquis MIM, Oliviera E.M.M., Santos A.S. and Da-Costa G.L., Production of L-asparaginase by filamentous fungi, Mem. Inst. Oswaldo Cruz 2004; 99:489-492.
- 5. Elzainy TA and Ali TH: Detection of the antitumor glutaminase-asparaginase in the filamentous fungi. J. Appl. Sci 2006; 6: 1389-1395.
- Ferrara MA, Severino NMB, Mansure JJ, Martin AS, Oliveira EMM, Siani AC, Jr NP, Torres FAG and Bon EPS., Asparaginase production by a recombinant *Pichiapastoris* strain harbouring *Saccharomyces cerevisiae ASP3* Gene, Enz. Microbial Technol 2006; 39:1457-1463.
- 7. Borkotaky B, and Bezbaruah RL: Production and properties of asparaginase from a new Erwinia sp. Folia Microbiol 2002; 47: 473-476.
- 8. Prakasham RS, Rao CS, Rao RS, Lakshmi GS and Sarma PN: L-asparaginase productionby isolated *Staphylococcus* sp.-6A: Design of experiment considering interaction effect for process parameter optimization, J. Appl. Microbiol.2007; 102: 1382-1391.
- 9. Datar R: Economic of primary separation steps in relation to fermentation and genetics engineering. Process Biochem1986; 21:19-26.
- 10. Arima K: Microbial enzyme production in Global Impact of Applied Microbiology, M.P. Starr (eds.), John Willey, New York, USA 1964; Pp. 279-299.
- 11. Lonsane BK, Ghildyal NP, Budiatman S and Ramakrishnan SV: Engineering aspects of solid-state fermentation. Enzyme Microb. Technol 1985; 7: 228-256.
- 12.Narayana K J P, Kumar K G and Vijaya Lakshmi M. L-asparaginase production by *Streptomyces albidoflavus*. Indian Journal of Microbiology. 2008; 48:331-336.
- 13. Alberdan Silva Santos, Maria Inez de Moura Sarquis, Edna Maria Morais Oliveira and Gisela Lara da Costa. Production of L-asparaginase by Filamentous Fungi., Memorias do Instituto Oswaldo Cruz., Rio de Jenerio, 2004; 99: 489–492.
- 14. Ashraf A. El-Bessoumy, Mohamed Sarhan and Jehan Mansour. Production, isolation and purification of L-Asparaginase from *Pseudomonas* aeruginosa 50071 using solid-state fermentation. J. Biochemistry and Molecular Biology, 2004; 37: 387 393.
- 15.Imada A, Igarasi S, Nakahama K and Isono M. Asparaginase and glutaminase activities of microorganisms. J. Gen. Microbiol., 1973; 76: 85-89.
- 16. Nishio N, Tai K, and Nagai S. Hydrolase production by *Aspergillus niger* in solid state cultivation. European Journal of Applied Microbiology and Biotechnology. 1979; 8: 263-270.
- 17. Abha Mishra. Production of L-asparaginase, an anticancer agent, from *Aspergillus niger* using agricultural waste in solid state fermentation. Appl. Biochem. and Biotechnol., 2006; 35: 33-42.