

(An ISO 3297: 2007 Certified Organization) Vol. 3, Issue 10, October 2014

Application of Value Engineering for Cost Reduction of Household Furniture Product - A Case Study

Chougule Mahadeo Annappa¹, Dr. Kallurkar Shrikant Panditrao²

Principal, A.G. Patil Polytechnic Institute, Vijapur Road, Solapur (Maharashtra), India.¹

Principal, AET's Atharva College of Engineering, Charkop Naka, Malad (West) Mumbai, India.²

ABSTRACT: Value Engineering is a proven management technique that can make valuable contributions to value enhancement and cost reduction in furniture industry. A case study of furniture industry is discussed in which the material size of the product is changed according to the value engineering methodology. M/s Gayatri Industries, Sangli (Maharashtra) has been manufacturing different types furniture products and supplying to local dealers and customers directly. This paper introduces how to apply theories and methods of Value Engineering in the industry. Value engineering with its different phases can be implemented in any product to reduce the cost. The material is chosen such that the cost is reduced without affecting the value of the product and its design. To find the best possible alternative from the choices, we have used the tools such as Function analysis, Functional Evaluation and Decision Matrix, which gives the most appropriate results.

KEYWORDS: Value Engineering, Functional analysis, Function Evaluation, Decision Matrix, Furniture Industry.

I. INTRODUCTION

Lawrence D. Miles established the Value Engineering in the monograph of "Techniques of Value Analysis and Engineering" in 1947. In the monograph he pointed out that success of a free enterprise in the overall long-term competition lay in continuously selling the best value to customers and evoking expected price, and the best value is function and cost. Value Engineering can help to determine the best scheme that meets all the needs of the customers with the lowest cost. Since 1978, the theory of Value Engineering was introduced into China, it has been widely adopted by many companies and made great economic benefits. With 35 years' practice, the theory and methodology of Value Engineering has been recognized by the academic community, especially the business circles, which has been one of the significant methods to improve product quality, reduce product cost. However, in India, VE is mostly associated to any alternative design with the intention of cost cutting exercise for a project, which is merely one of the initial intentions of the VE. This paper outlines the basic frameworks of Value Engineering and presents a case study showing the cost reduction of Value Engineering in a Furniture Manufacturing Industry.

The practice of VE doesn't imply that there may be intentional "gold plating," conscious neglect of responsibility, or unjustifiable error or oversight by the design team. VE simply recognizes that social, psychological, and economic conditions exist that may inhibit good value. The following are some of the more common reasons for poor value:

- Wrong beliefs, insensitivity to public needs or unfortunate experience with products or processes used in unrelated prior applications.
- Lack of information, usually caused by a shortage of time. Too many decisions are based on feelings rather than facts.
- Habitual thinking, rigid application of standards, customs, and tradition without consideration of changing function, technology, and value.
- Reluctance to seek advice, failure to admit ignorance of certain specialized aspects of project development.
- Risk of personal loss, the ease and safety experienced in adherence to established procedures and policy.



ISSN: 2319-8753

International Journal of Innovative Research in Science, Engineering and Technology

(An ISO 3297: 2007 Certified Organization)

Vol. 3, Issue 10, October 2014

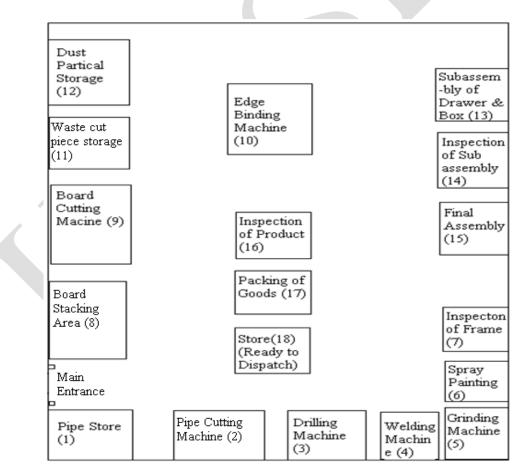
- Over specifying, costs increase as close tolerances and finer finishes are specified. Many of these are unnecessary
- Negative attitudes, failure to recognize creativity or innovativeness.
- Poor human relations, lack of good communication, misunderstanding, jealousy, and normal friction between people are usually a source of unnecessary cost.

II. OPTIMIZATION OF FURNITURE PRODUCT (DIVAN) : A CASE STUDY ANALYSIS

In this paper we have discussed the furniture product, a Divan manufactured in Gayarti Industries, Sangli, Maharashtra (India) since 5 years. The major products of the industry are Different types of Computer work stations, Office Tables, Bed, Benches, Wardrobe, Study Table, TV Stand, and Stools etc. currently supply to local dealers and customers.

- i. Value Engineering is applied as pre the following steps to the furniture product:-
- ii. Functional Analysis Worksheet is prepared for the different parts of the product.
- iii. Functional Evaluation is done of each part
- iv. Numerical Evaluation Sheet is prepared
- v. Creativity Worksheet
- vi. Selection of alternative is done through Decision Matrix
- vii. Finding and Recommendation
- viii. Conclusion

III. WORK STATION LAYOUT





(An ISO 3297: 2007 Certified Organization) Vol. 3, Issue 10, October 2014

DIVAN



Figure No.1 'Divan' Manufactured in Gayatri Industries, Sangli

Detailed function analysis of different parts of furniture product (Divan) as shown in the table below

Part Name/	Quantity	Fu	Function		Part	As	ssembly
Description	Quantity	Verb	Noun	Basic	Secondary	Basic	Secondary
		Hold	Assembly	X		X	
Steel Frame	1	Hold	Parts		X		
(Complete)	1	Provide	Strength		X		
		Provide	Grip		X		
DedTon		Holds	Material		Х		
Bed Top (Diwan Top)	1	Provide	Surface	Х			
(Diwali Top)		Improve	Appearance	X			
Side Strip	2	Support	Frame		Х		
(Long)	Z	Improve	Appearance	X			
Side Strip	1	Support	Frame		Х		
(Short)	1	Improve	Appearance	Х			
Leg Strip	1	Support	Frame		Х		
Leg Sulp		Improve	Appearance	Х			

 Table-1
 Functional Analysis Worksheet

Costing of different parts of furniture product (Divan) as shown in the table below

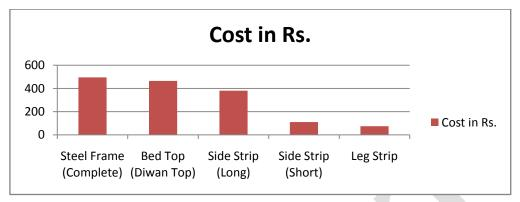
Sr. No.	Part	Quantity	Cost in Rs
А	Steel Frame (Complete)	1	495.00
В	Bed Top (Diwan Top)	1	465.00
C	Side Strip (Long)	2	380.00
D	Side Strip (Short)	2	111.00
E	Leg Strip	4	75.00
		Total	1526.00

Table-2Total Costing of Divan



(An ISO 3297: 2007 Certified Organization)

Vol. 3, Issue 10, October 2014

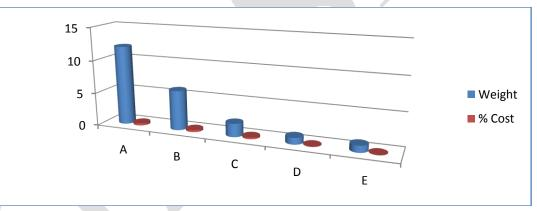


Graph 1. Cost of each part of divan (In Rupees)

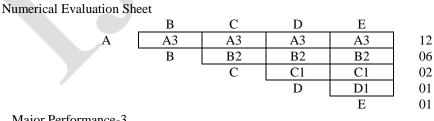
Detailed functional evaluation of different parts of furniture product (Divan) with weight and percentage cost in the product as shown in the table below

Key Letter	Part	Function	Weight	% Cost
А	Steel Frame (Complete)	Hold Assembly	12	32.43%
В	Bed Top (Diwan Top)	Provide Surface	06	30.47%
С	Side Strip (Long)	Support Frame	02	24.90%
D	Side Strip (Short)	Support Frame	01	7.28%
E	Leg Strip	Improve Appearance	01	4.92%

Table-3 Functional Evaluation



Graph 2. Component's Weight and % Cost



Major Performance-3 Medium Performance-2 Minor Performance-1



(An ISO 3297: 2007 Certified Organization)

Vol. 3, Issue 10, October 2014

IV. CREATIVE PHASE

The central theme of the creative phase is "what else could do the same needed function?" the ranking of the function based on the value gap in descending order, is the indicator to which one must pinpoint in order to get the maximum advantages. In order to more ideas, the group restored to the brainstorming technique. The following ideas were generated during this phase,

- 1. Make the design simpler
- 2. Use the wheels for movement
- 3. Make it in powder coating
- 4. Reduce the thickness of the board
- 5. Use waste pieces of required size in some places
- 6. Reduce the size of the board in same places
- 7. Reduce the gauge of the pipe

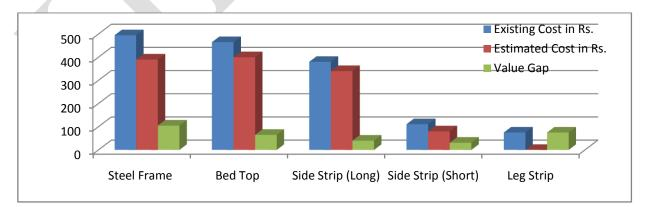
The first phase of brainstorming usually result in quantity generation and the second phase generates a qualitative evaluation. The ideas are evaluated against five parameters as shown in table of feasibility ranking matrix.

No. of Comparison Parameters	1	2	3	4	5	Total	%
Durability	1	1	0	0	0	2	20
Maintenance Cost	0	0	1	1	0	2	20
Stability	1	0	1	1	0	3	30
Compactness	1	0	0	0	0	1	10
Appearance	0	0	1	1	0	2	20

Table 4Forced Decision Matrix

Function-Cost-Worth-Analysis (FCWA) is prepared by using function of product, existing and estimated cost of product, tentative alternatives and value gap.

Fu	nction	Existing	Worth		Value	
Verb	Noun	Cost in Rs.	Tentative Alternative	Estimated Cost in Rs.	Gap	Ranking
Hold	Assembly	495.00	M.S.	390.00	105.00	Ι
Provide	Surface	465.00	Board	400.00	65.00	III
Improve	Appearance	380.00	Board	340.00	40.00	IV
Improve	Appearance	111.00	Board	80.00	31.00	V
Improve	Appearance	75.00	Eliminate	00.00	75.00	II
	Total	1526.00		1180.00	346.00	
	Tal	ole 5 Functi	on-Cost-Worth-A	nalysis (FCWA)		



Graph 3. Existing Cost, Estimated Cost and Value Gap



(An ISO 3297: 2007 Certified Organization)

Vol. 3, Issue 10, October 2014

V. EVALUATION PHASE

Parameters				
a) Rigidity		b) Light '	Weight	
c) Durability		d) Appea	rance	
Alternative –I	Change gauge of	f material (Pipe)	
Alternative –II	Reduce thicknes	s of Board	(Wherever Re	quired)
В	С	D	RAW	FINAL

	В	С	D	SCORE	SCORE			
А	A3	A2	A2	07	7			
	В	B2	B2	04	4			
		С	C1	01	1			
			D	01	1			
	Table	e 6 Weightag	Weightage of the Parameters					

Different parameters i.e. Rigidity, weight, durability and appearance are calculated for existing and proposed furniture product by using evaluation matrix as shown in the table below

Parameters weightage	Rigidity	Light Weight	Durability	Appeara- nce	Total
Alternative	7	4	1	1	
Existing	4 28	3 12	3	3 3	46
Alternative –I	4 28	4 16	3	3 3	50
Alternative –II	4 28	5 20	3	3 3	54

5	Excellent
4	Very Good
3	Good
2	Fair
1	Poor

Table 6 Evaluation Matrix

VI. RECOMMENDATION PHASE

The evaluation Matrix indicates that the second alternative is better than the existing as well as first alternative. The cost benefit analysis is also done for both alternatives along with the existing one as shown below. Table 8 Cost Benefit Matrix

Sr. No	Parameters	Existing	Alternative I	Alternative II
1	Steel Frame	495.00	297.00	297.00
2	Plywood	781.00	756.00	680.00
3	Hardware	50.00	50.00	50.00
4	Frame Painting	100.00	100.00	100.00
5	Other	100.00	100.00	100.00
	Total	1526.00	1303.00	1227.00



(An ISO 3297: 2007 Certified Organization)

Vol. 3, Issue 10, October 2014

Based on Evaluation Matrix as well as the cost benefit analysis, alternative-II is recommended.

VII. IMPLEMENTATION PHASE

Subsequently, the samples as per alternative-I & alternative-II are manufactured and are tested with the costumer. Feedback/reports are found to be satisfactory for both alternatives.

In Alternative-I and Alternative-II, weight reduction is found with cost reduction.

VIII. AUDIT PHASE

The proposal is put up to the management / finance department for approval, mentioning the price of the product before and after the value engineering test was conducted and the final implementation of the proposal.

IX. CONCLUSION & FUTURE SCOPE

From this Case Study it is observed that how the value engineering is used for the cost reduction without the change in the product design & its value. A proper decision matrix is prepared for choosing the appropriate alternative from the feasible choices available. The total saving which can be incurred per product by the implementation of above recommendations are 19.60% for alternative-II and 14.61% for alternative-I.

The Value Engineering process and procedures are generally well defined and well-understood at all levels in the industry. VE is recognized as an effective way to improve the performance of a product with reduction in cost. The quality (qualifications and experience) of the team leader and specialists is a key ingredient to the success of the VE program. It is more effective and influential on the performance, quality, and cost of a product when done relatively early in the production schedule.

In future, furniture product design can be modified so that the value of the product can be enhanced. Also other Industrial Engineering techniques can be used for further improvement in the product.

REFERENCES

[1] Amit Sharma and Harshit Srivastava "A Case Study Analysis through the Implementation of Value Engineering" International Journal of Engineering Science and Technology (IJEST), Vol. 3 No. 3 March 2011 pp 2204-2213

[2] Habibollah Najafi, Amir Abbas Yazdani, Hosseinali Nahavandi, "Value Engineering and Its Effect in Reduction of Industrial Organization Energy Expenses" World Academy of Science, Engineering and Technology pp 62, 2010.

[3] Hisaya Yokota, "Why Problems Cannot Be Solved and Why VE Is Effective?" Value Engineering Center Sekido 1-7-5, Tama-shi, Tokyo, 206-8550, Japan 042/372-0111.

[4] Xu Jun "Application Research on Value Engineering in Link Chain Enterprise" International Conference on Computer Science and Software Engineering, 2008

[5] Jin Wang, Lufang Zhang, Xiaojian Liu, "Material Application and Innovation in Furniture Design." ©2009 IEEE

[6] P. F. THEW, "Value Engineering in the Electronic Industry" paper presented at a Joint I.E.R.E.-I.E.E. Conference at Nottingham in July 1967

[7] Don J. Gerhardt, Ingersoll Rand, "Managing Value Engineering in New Product Development."
[8] L.D. Miles "Techniques and Approaches of Value Engineering," A Reference Book.
[9] Dr. Habil. Ferenc Nádasdi , CVS, Ph.D., FSAVE, College of Dunaújváros Hungary, Dunaújváros, Táncsics M. u. 1/a., "Can Value Added Strategies Enhance the Competitiveness Of Products?"

BIOGRPHY



Mr. M.A. Chougule (Ph.D. Scholar in Mechanical Engg.) Principal, A.G. Patil Polytechnic Institute, Solapur, Maharashtra, (India) Date of Birth: 20th April 1965, Teaching Experience: 27 Yrs., Industrial Experience: 2 Yrs.