

(An ISO 3297: 2007 Certified Organization)

Vol. 4, Issue 4, April 2015

Performance and Emission Analysis on C.I Engine with Palm Oil Biodiesel Blends at Different Fuel Injection Pressures

R.Samsukumar¹, M.Muaralidhararao², A. Gopala Krishna³, Y.Jayaraju⁴, P.Surya Sri Vatsav⁵,

V.H.Manikanta⁶, S.V.V.Satish⁷, S.A.C.Bhuvannaidu⁸

Associate Professor, Department of Mechanical Engineering, Swarnandhra College of Engineering & Technology,

Narasapuram, W.G Dist., A.P, India¹

Professor, Department of Mechanical Engineering, Swarnandhra College of Engineering & Technology, Narasapuram,

W.G Dist., A.P, India²

UG Students, Department of Mechanical Engineering, Swarnandhra College of Engineering & Technology,

Narasapuram, W.G Dist., A.P, India⁴⁻⁸

Professor, Department of mechanical engineering, JNTUK, Kakinada, AP, India³

ABSTRACT: In the present days the price and usage of petroleum products are increased more and more, due to this the search of alternative fuels has gain more importance in order to replace it. Coming to the diesel engines the best alternative fuel is Biodiesel, because it can be used directly without changing the engine modifications. The methyl esters of vegetable oil are known as Biodiesel. That means the fatty acids present in the vegetable oil are mainly responsible for the production of Biodiesel. The methyl esters of palm oil can be derived through Transesterification process. Experiments have carried out to examine the properties of palm oil biodiesel, performance and emissions of the engine with different blends (20%PBD, 40%PBD, 80%PBD, and 100% PBD) at different fuel injection pressures (190, 210, and 230bar) and the results obtained are compared with diesel (base line test values). A "computerized variable compression ratio multi fuel direct injection water cooled engine" is used for the performance analysis. The main parameters considered for the performance analysis were Brake power and Brake thermal efficiency. Indus Six Gas Smoke analyzer and Smoke Meter were used for Emission analysis. The parameters considered for the emissions analysis were percentages of Carbon monoxide (CO) and Nitrogen oxides (NOx), because those are the very dangerous gases.

KEYWORDS: POME, Transesterifiation, fuel injection pressures, Exhaust gas, Performance, PBD (palm oil biodiesel)

I. INTRODUCTION

The concept of using vegetable oil as an engine fuel is developed by Rudolf Diesel (1858-1913).First he done the experiment on peanut oil in 1900. Unfortunately Diesel was died in 1913 before his vision of a vegetable oil powered engine. After that the petroleum companies introduced diesel as an engine fuel, because of its best fuel properties it gain more importance than vegetable oils. But after 1970's the usage and price of this diesel becomes more and more hence every country want to replace it with an alternative fuel. Hence the research of fuel from vegetable oils starts again [1-2]. The research is not only limited for vegetable oils, lot of researches were also developed on producing the fuel from edible, non edible oils, animal fats and leaves etc. The fuel produced from these sources is called as Biodiesel because Bio means "Nature" since it comes from the natural sources and used for the running of the engine, hence it is called BIODIESEL. Vegetable oils also have the fuel properties such as density, cetane number, calorific value, heat of vaporization etc. But straight vegetable oils cannot be used directly in the



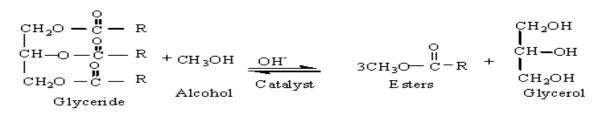
(An ISO 3297: 2007 Certified Organization)

Vol. 4, Issue 4, April 2015

running of the engine because these have high viscosity, high density and low volatility. These properties of the oil may cause poor atomization of fuel, sticking of piston ring, cold starting trouble etc. Hence the required properties of the fuel for this oil can be enhanced through a process called "Transesterification" [3-4]. The main purpose of producing biodiesel is, it produces fewer emissions compared to diesel and it is also a renewable source. Today many people doing researches on the performance and emission of the engine with different oils such as Palm oil, Pongamia oil, Jatropa oil, Neemseed oil, Fish oil etc. Recently one of the experiment is done with fish oil and its blends without engine modifications, the results says that by using this; the performance of the engine (B.P., Brake thermal efficiency) is slightly less compared to diesel. Coming to emissions it produces less HC, CO and SMOKE emissions compared to diesel but, the NOx were increased [5]. Another experiment is done by using a HHO generator for the existing engines to reduce pollution and to increase fuel efficiency. By using this they conclude that; the performance of the engine is increased 30-40% than the previous [6]. Coming to Palm oil, there are many advantages are there by using palm oil for the production of biodiesel. Because, Oil palm, an oleaginous tropical plant, has the highest oil productivity per unit of land on earth. The yield of palm oil is 5000 kg/hectare, which is high compared to the yielding capacity of others oils. Among other crops for producing fuel, palm oil demonstrates good competitiveness. Palm oil blended diesel has emerged as an alternative fuel for an internal Combustion engine satisfying certain criteria, such as requiring minimum engine modification, Offering uncompromised engine life and not being hazardous to human health and the Environment during production, transportation, storage and utilization [7]. In order to increase the performance and controlling the emissions, the engine modifications were done, the modifications effect on both performance and emissions of the engine. [8] One of the modifications was changing the fuel injection pressure. Fuel injection pressure is the common modification done on the engine to change the pressure of fuel injected into the combustion chamber. [9] By changing the fuel injection pressure 240bar with linseed oil they get the good results. [10]

II. PRODUTION OF BIODIESEL & CHECKING PROPERTIES

Palm oil is selected for the analysis. Palm oil is converted into Biodiesel through Transesterifiation. In Transesterification reaction we mix palm oil with Methanol and heated to a temperature 60-70^oC, in the presence of a base catalyst alcoholic KOH (potassium hydroxide). The ratio of proportions of palm oil, methanol, and base solution are 10:5:3. After the reaction is completed we got two products, one is Biodiesel and other is Glycerin. Now we separate Biodiesel from Glycerin by means of a separating funnel. After that the Biodiesel obtained is water washed twice to get pure Biodiesel. The chemical reaction is represented as



CH2OCOR' + 3ROH CH2OH + R'COOR [11]

(Vegetable oil) (Alcohol) (Glycerin) (Biodiesel)

Now the Biodiesel is checked for its fuel properties like Viscosity, Density, Flash and Fire point, acid value, Cloud and Pour point. The viscosity was measured with Redwood viscometer (IS: 1448(P25)) at 40^oC. Flash and Fire point were measured with Pensky Marten flash point apparatus (IS: 1448(P66)). The density was measured with Hydrometer (IS: 1448(P16)). Acid value can be measured according to ASTM D974 by indicator titration method. Cloud and Pour points were found by using a test tube ,thermometer rapid cloud and pour point tester (IS: 1448(P10)).



(An ISO 3297: 2007 Certified Organization)

Vol. 4, Issue 4, April 2015

PROPERTIES OF THE PALM OIL BIODIESEL

Table 2

Property	Value
Viscosity	5.7mm ² /sec
Density	0.867g/ml
Flash point	160^{0} C
Fire point	192 [°] C
Acid value	0.43mg of KOH/gm
Cloud point	18^{0} C
Pour point	$16^{0}\mathrm{C}$
Calorific value	40,062KJ/KG
Saponification value	199.46
Cetane number	65

III. EXPERIMENTAL APPARATUS AND PROCEDURE

The analysis is done on the Computerized Variable Compression ratio multi fuel direct injection water cooled engine. The experiment is done at constant compression ratio (16.5) of the engine. Initially we have done the base line tests, which are with diesel at three fuel injection pressures 190, 210 and 230bar, and then experiment is repeated with different ratios of palm oil biodiesel blends (20% PBD, 40% PBD, 80% PBD, and 100% PBD). For each blend the experiment is repeated for different fuel injection pressures i.e.at 190bar, 210bar, 230bar. After that we compare the values of performance and emissions obtained from each blend with the base line test values at the particular fuel injection pressure.

Engine specifications

Engine : 4 stroke computerized variable compression ratio multi fuel direct injection water cooled engine Make: TECH-ED Basic engine: Kirloskar Rated power: 5 HP (DIESEL) Rated power: Up to 3 HP (PETROL) Bore diameter: 80mm Stroke length: 110mm Connecting rod length: 234mm Swept volume: 551cc Compression ratio: 5:1 to 20:1 Rated speed: 1500 rpm

During the running of the engine the performance analysis is done with different blends at various loads and at a particular fuel injection pressure. The emission analysis is done by using INDUS SIX GAS SMOKE ANALYZER & SMOKE METER. The six gas analyzer gives the percentages of CO (carbon monoxide), NOx (Nitrogen oxides), Sox (sulphur oxides), O2 (oxygen), CO2 (carbon dioxide), HC (Hydro carbons) and the smoke meter gives amount of smoke coming from engine exhaust.



(An ISO 3297: 2007 Certified Organization)

Vol. 4, Issue 4, April 2015

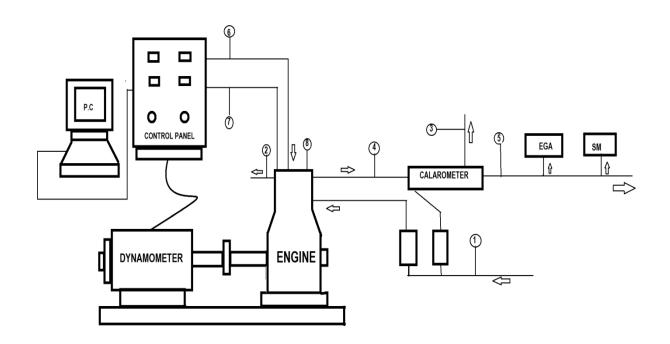


FIGURE3.1(1)WATER INLET TO THE CALORIMETER AND ENGINE (T_1^0C) ,(2)WATER OUTLET FROM THE ENGINE JACKET (T_2^0C) ,(3)WATER OUTLET FROM CALORIMETER (T_3^0C) ,(4)EXHAUST GAS INLET TO CALORIMETER $(T_4^0C)'$ (5)EXHAUST GAS OUTLET FROM THE CALORIMETER (T_5^0C) ,(6)ATMOSPHERIC AIR TEMPERATURE (T_6^0C) ,(7)FUEL FLOW,(8)PRESSURE TRANSDUCER. EGA: EXHAUST GAS ANALYER,SM : SMOKE METER,PC: PERSONAL COMPUTER

IV. RESULTS AND DISCUSSION

The analysis is done using palm oil biodiesel blends at different proportions and at different fuel injection pressures, the results obtained is compared with the base line test values (diesel).

Comparison of Break Power

The break power of all blends is compared with diesel at three fuel injection pressures separately

At 210bar fuel injection pressure:

The following figure 4.1.1 shows the break power of various blends at various loads. The brake power increases with increase in load for all blends. The break power produced is almost same with all blends and diesel. But with increasing the loads the blend 20% PBD gives best results than the diesel.



(An ISO 3297: 2007 Certified Organization)

Vol. 4, Issue 4, April 2015

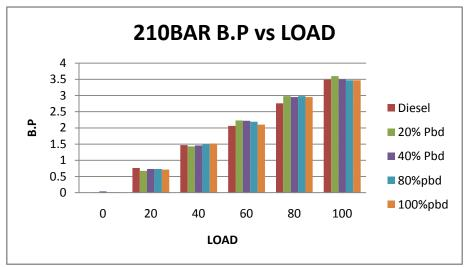
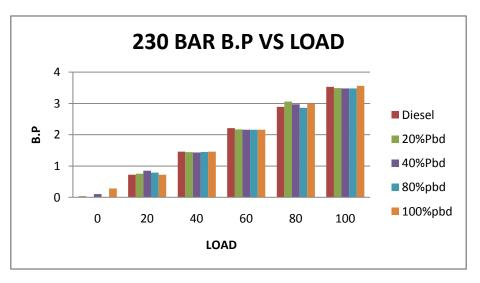
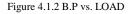


Figure 4.1.1 B.P vs LOAD

At 230bar fuel injection pressure:

The figure 4.1.2 shows break power produced by various blends at various loads at a pressure of 230bar. Here also the brake power produced is almost same in all cases, but the 100%PBD gives the best results than diesel at higher loads.





At 190bar fuel injection pressure:

Figure 4.1.3 shows the shows break power produced by various blends at various loads at pressure of 190bar. From the figure we can say that at 190bar diesel shows the best results compared to all blends at higher loads. Coming to blends here 20% blend shows the best results at higher loads.



(An ISO 3297: 2007 Certified Organization)

Vol. 4, Issue 4, April 2015

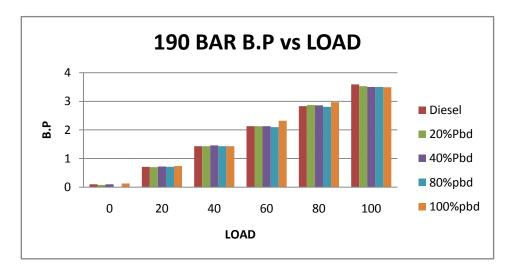


Figure4.1.3 B.P vs. LOAD

From above analysis we can finally say the 20%PBD is best at 210 bar and 190bar fuel injection pressures and 100%PBD is best at 230bar fuel injection pressures in terms of performance.

Emissions analysis:

 $\label{eq:concentrated} The \ emission \ analysis \ is \ mainly \ concentrated \ on \ the \ percentages \ of \ Co \ and \ No_{x,} \\ because \ those \ are \ the \ dangerous \ gases. The \ emission \ analysis \ was \ done \ as \ follows.$

At 210bar fuel injection pressure:

The figures below shows the emissions (CO and NOx) coming from the engine exhaust with various blends at various loads and at a fuel injection pressure of 210 bar. From the figures 4.2.1.a and 4.2.1.b we can say that CO emissions are low for 20% PBD when compared with other blends and diesel.

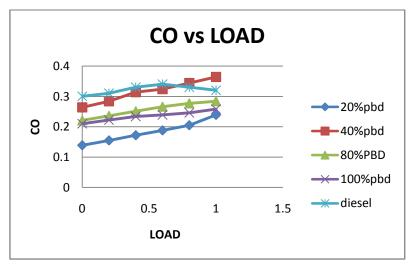


Figure 4.2.1.a



(An ISO 3297: 2007 Certified Organization)

Vol. 4, Issue 4, April 2015

Coming to NOx emissions 100%PBD, 80%PBD, 20%PBD are emitting less NO_x compared to diesel. Finally (by taking the average) 20%PBD at 210bar Fuel injection pressure gives the best results in terms of emissions (CO and Nox).

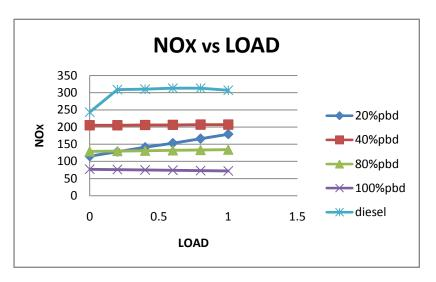


Figure 4.2.1.b

At 230bar fuel injection pressure:

The figures below shows the emissions (CO and NOx) coming from the engine exhaust with various blends at various loads and at a fuel injection pressure of 230bar. From the figure4.2.2.a and 4.2.2.b, 100%PBD, 20%, 40% gives lower CO emissions than diesel.

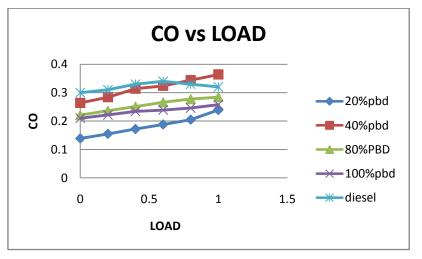


Figure 4.2.2.a



(An ISO 3297: 2007 Certified Organization)

Vol. 4, Issue 4, April 2015

Coming to NOx emissions 100%, 20% PBD gives lower emissions compared to diesel and other blends. Finally we can say that 100% PBD gives best results at 230bar fuel injection pressure in terms of emissions.

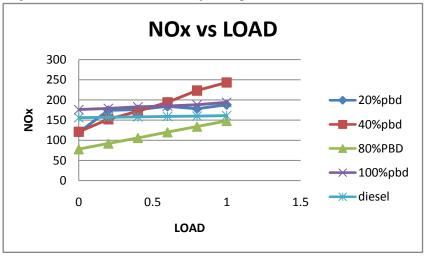


Figure 4.2.2.b

At 190bar fuel injection pressure:

The figures below shows the emissions (CO) coming from the engine exhaust with various blends at various loads and at a fuel injection pressure of 190bar. From the figure4.2.3.a, at 190bar fuel injection pressure all the blends gives best results in terms of emissions (CO).

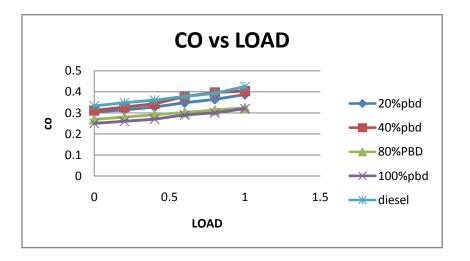




Figure 4.2.3.b, at 190bar fuel injection pressure all the blends gives best results in terms of emissions (NOx). Finally we found 20%,100% PBD gives lower emissions compared to diesel and others blends.



(An ISO 3297: 2007 Certified Organization)

Vol. 4, Issue 4, April 2015

But taking the performance (B.P) into consideration 20% blend gives best results.

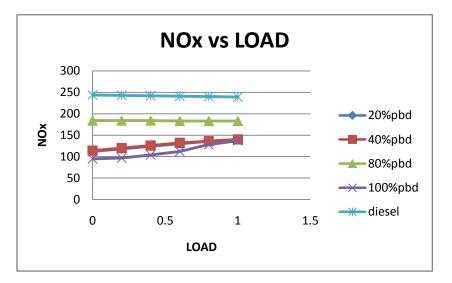


Figure 4.2.3.b

From the overall comparisons above, we found three best results both in terms of performance and emissions (by taking the average of both performance and emissions). Those are

- 20% PBD at 210bar, 190bar fuel injection pressures &
- 100% PBD at 230bar fuel injection pressure.

Now in order to find the one best result we again compare these three with the results of diesel at 210bar (standard result).

Best results comparison:

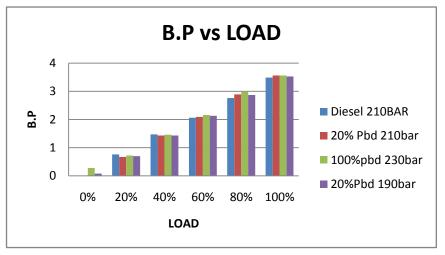
Brake power comparison:

The figure below shows the brake power produced with various blends at various loads(brake power produced in best results). From the figure 4.3.1, we can say that 20% PBD at 210bar fuel injection pressure and 100% PBD at 230bar fuel injection pressure gives the best results in terms of performance.



(An ISO 3297: 2007 Certified Organization)

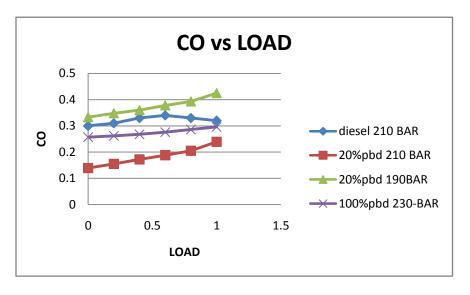
Vol. 4, Issue 4, April 2015





Emission comparison:

The figures below shows the comparison of emissions (CO and NOx) coming from the engine exhaust at best results. From the figures 4.3.2.a and 4.23.2.b, 20%PBD at 210bar and 100%PBD at 230bar gives lower emissions compared to other.





From Figure 4.23.2.b, we can say that NOx at 210bar and 100%PBD at 230bar gives lower emissions compared to other. 20% pbd at 210 bar NOx has lesser emission when compared to 100%pbd at 230 bar



(An ISO 3297: 2007 Certified Organization)

Vol. 4, Issue 4, April 2015

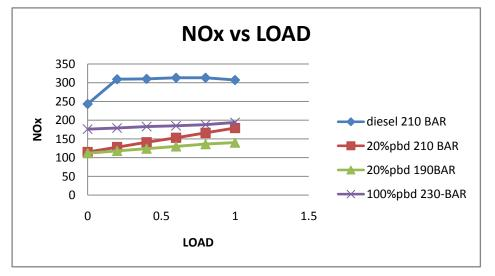


Figure 4.3.2.b

V. CONCLUSION

- Without engine modifications (i.e. at 210bar standard engine pressure) 20%PBD gives the best results both in performance and emissions
- With engine modifications (i.e. by changing the fuel injector pressure to 230bar) 100% PBD shows the best results both in performance and emissions.

Words used:

PBD -palm oil biodiesel

Acknowledgement:

We were thankful to AICTE, as this research work was carried out by the experimental setup (Computerize VCR Engine, Exhaust Gas Analyser & Smoke meter) funded by AICTE under RPS (Research Promotion Scheme) sanctioned to Dr.M.Muralidhara Rao, Swarnandhra College of Engineering and Technology, Narasapur.

REFERANCES

- Jawad Nagi, Syed Khaleel Ahmed, Farrukh Nagi (2008). "Palm Biodiesel an Alternative Green Renewable Energy for the Energy Demands of the Future" ICCBT 2008 - F - (07) - pp79-94, 2008.
- Can Hasimoglu, Murat Ciniviz, Ibrahim Ozsert, Yakup Icingur, Adnan Parlak, and M.Sahir Salman. "Performance characteristics of a low heat rejection diesel engine operating with Biodiesel. Renewable energy" 33(2008) 1709-1719, 2008.
- 3. M.Anandan, G.Lakshmi Narayana Rao, S. Sampath. "Emission characteristics of a direct injection diesel engine fuelled with plam oil methyl ester and its blends" International conference on IC engines ,Dec 6-9, PP :187-191,2007.
- A.E.Pillay, S.C.Fok, M.Elkadi, S.Stephen, J.Manuel, M.Z.Khan, S.Unnithan. "Engine emissions and performance with alternative Biodiesels". Vol: 5, No.:4, ISSN 1913-9063 2012.
- 5. T. Hari Prasad, M.Muralidhara Rao. "Combustion, performance analysis of diesel engine fuelled with methyl ester of fish oil", Vol. 2, No.1, and ISSN: 1793-8236, February, 2010.
- 6. R.Sam Sukumar, M.Muralidhara Rao. "Performance of an Automobile by using HHO generator. International conference on engineering and technology and management" 18-20-july,2013 Colombo, srilanka
- 7. Jawad Nagi, Syed Khaleel Ahmed, Farrukh Nagi (2008). "Palm Biodiesel an Alternative Green Renewable Energy for the Energy Demands of the Future" ICCBT 2008 F (07) pp79-94,2008.



(An ISO 3297: 2007 Certified Organization)

Vol. 4, Issue 4, April 2015

- 8. K.Venkateswarlu, B.S.R Murthy. "Effect of engine modifications on performance and emission characteristics of Diesel engines with alternative fuels". Vol.2, Issue 2(2010)69-78,2008.
- 9. M.Ravi1, Dr.A.Aruna kumari2, Dr.K.Vijaya Kumar Reddy. Performance analysis of stationary CI Diesel engine with assorted fuel injection pressures. Vol. 2, Issue 11, ISSN: 2319-8753, , November 2013.
- 10. Sukumar Puhan, R. Jegan, K. Balasubbramanian, G. Nagarajan. Effect of injection pressure on performance, emission and combustion characteristics of high linolenic linseed oil methyl ester in a Diesel engine. Renewable Energy vol.3, Issue 6, Nov-Dec2013.
- 11. Khiraiya Krunal B., Dinesh Dabhi K., Nityam P. Oza. A Review of Recent Research on Palm oil Biodiesel as Fuel for CI Engine. Vol:2, Issue:1, ISSN 2278 9480, Jan 2013.