

International Journal of Innovative Research in Science, Engineering and Technology

(An ISO 3297: 2007 Certified Organization)

Vol. 4, Issue 12, December 2015

The Study of Highway Maintenance Works In Selangor

Abdulbaset Abdulrhman Abushnaf¹, Amiruddin Ismail²

Lecturer of Department Civil Engineering, Higher Institute For Comprehensive Professions , BaniWalid, Libya¹ Associate Professor, Department of Civil Engineering, Engineering Faculty, UKM, Bangi, Malaysia²

ABSTRACT: The major towns are accessible by roads in the state of Selangor. The road networks are expanding at a slow rate. Hence, the maintenance of existing roads is of utmostimportance. But it was found that some of the roadsarebadly deteriorateddueto poormaintenance of the roads. A study was carried out with the objective to identify the main types of defectsthat frequently occur, the factorsthat causethe defect of roadsand also to identify the methods used for road repair. This study was carried out in the district of Bangi, Selangor and involved the roads. Underthe care of Public Work Department and maintained by Road care(M) Sdn. Bhd. A total of 40 questionnaireswere distributed and 37 of the questionnaireswere received. The study was also carried out by interview. The data is analysed using average index method and statistics. From the study the main types of defects that frequently occur are potholes block reveling and rutting. The factors that causethe defects of roads areheavytraffic excessiveenvironmentalcondition.

KEYWORDS:Improve highway maintenance works, Rutting.

I. INTRODUCTION

Malaysia is formed by the Malay Peninsular and the East Malaysian states of Sabah and Sarawak on the northern coast of Borneo in 1963. The peninsular which is located at the southern Asia bordering by Thailand while northern one-third of the island of Borneo ,bordering Indonesia and Brunei make the Federation of Malaysia accessible from other countries by sea, air and road. An estimation in year 2001 shows that the road network in Malaysiacovers65 877km with 51 318 km paved roads and, 14 559kmleft unpaved' In addition to these national and main regional roads, Malaysia hasthousands of kilometres of local roads that are maintained by local jurisdictions The requirement of road begins since the invention of wheel in Samaria in 3000Bc' Since then ,the road construction has slowly evolved over a very long periodfrom the barelyearth or soil surface roads to the highway with both flexibleetc. Federal roads used are to connect between main cities and the entrancethroughout the country. This kind of roads system is constructed and being maintain tothe initial condition using the direct allocation from federal government under thefederal Public Works Department.[1]. The basic objective of road maintenance is implicit in the word itself. It is done to ensure that the road that has been constructed, or improved, is maintained in itsoriginal condition. It is accepted that over the life of the road it will deteriorate due tofactors with which maintenance activities cannot deal. Nevertheless maintenance is intended to begin on the first day after the road improvement works are completed. [2]. Even governmentshave learnt to do more with less. Privatization offers asolution to improve quality and save money. Cities, districts, states, and thefederal governments privatize road and highway maintenance to achieve the common advantages of privatization, as summarized with reference to Segal, et [3], The current available prove of aging is by measuring the bitumen viscosity. HoweverJanuszke et-al (1992) caution that single point measurement of bitumen property tojustify' aging is limited unless backedup by considerable empirical experience andknowledge of the bitumen types involved. [4].Research in crack sealing advances into finding the cheapest and effectivetype of sealant and finding the best ways of sealing cracks. Research undertakenby the Strategic Highway Research Group (SHRP, 1992), in the U.S.A. iscurrently undergoing in using robotics for crack sealing operations. [5], Surface dressing has



International Journal of Innovative Research in Science, Engineering and Technology

(An ISO 3297: 2007 Certified Organization)

Vol. 4, Issue 12, December 2015

been commonly used as a wearing course on lowvolume roads. It is a suitable resurfacing technique on most surface failure on these roads. The potential use of surface dressing is not limited to improve surface distress. High bitumen film thicknesses improve resistance against agehardening. The layer of bitumen may seal cracks. [6]

Thin hot mix asphalt is a minimum thickness of asphalt normally less than 25 mm thick laid using customary equipment. Any type of hot asphalt mix ormodified mix can be used. The thin asphalt layer provides for non-structural purposes mainly to correct surface deficiency.

Thin hot mix can be applied at areas subjected to low traffic loading and deflection level. It is not meant to correct structural failures such as cracking andsevere rutting. Surfacing that suffers from polishing, stripping, bleeding can be overlaid with thin asphalt.

Porous thin hot mix can also be used. High voids in the mix allow waterto drain laterally. Removal of water through this mix is rapid. Water splash andspray are substantially reduced when driving in wet conditions on this surface. Improved surface friction characteristic makes this mix suitable for wet roads.

II. METHODOLOGY OF SUTDY

The methodology flowchart as shown in briefly explains the methodology of this study. The most important part Of this study is the datacollection. The dataaredivided in two categories; there are primary and secondary data.

- 1. Primary data refer to all the real data collected from the study area. There are four types of data used in this study which are :defects that occur which maintenance are required, factors cause the defects, maintenance activities treatments and budget allocation for maintenance according to types of roads, section or activities carried out. The data is collected through questionnaires, interviews and site visit.
- 2. secondary data can be obtained through the literature review from the published material such as books ,journal, conferences proceeding ,newspaper ect..
- 3. After collecting arranging all the required information through questionnaires, interview, site visit, and literature review, all the data will be analyzed to generate accurate result which can represent and draw. conclusion to the research objectives. The data 'are analyzed using the average index method and statistic.
- 4. The average index is counted according to the following formula[16]:

Average Index = \sum ai xi/ \sum xi

Where

ai = constant expressing the weight given to i

xi: variable expressing the frequency of respondent, for i: I,2,3,4,5

Average index method is used to identified deterioration of the road and to study

the maintenance management system .The categories of scale are:

5. Conclusion will be made out according to the research. Via the conclusion, recommendations will be given for future study.

III. DATA ANALYSIS

Raw data from Public work Department, selangor Municipal council and the Concession company Roadcare(M) Sdn.Bhd. Is analyzed and identity major periodic maintenance works that are carried out. The collected data is also used to analyze and identify the incurred costs for periodic maintenance works carried out by the concession company Roadcare(M) Sdn. Bhd. And routine maintenance by public Work Department Selangor.



International Journal of Innovative Research in Science, Engineering and Technology

(An ISO 3297: 2007 Certified Organization)

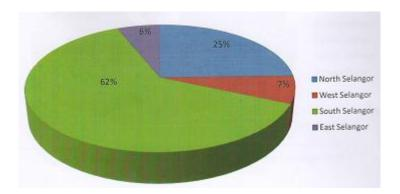
Vol. 4, Issue 12, December 2015

1.Periodic maintenance

Table 1 explains the length involved under periodic road maintenance that the concession company undertook in 2006,2007,and2008. Firstly, the scattered data is grouped and categorized into 11 types of works as carried out by the company and both of the agencies. Then the length for every type of work for each state is calculated and analysed

Activity	200)6	200	7	2008	
	km	%	km	%	km	%
Mill and Pave	12.81	6.40	14.5	7.20	20.15	10.07
Pave	5.15	2.74	0.00	0.00	3.00	0.50
Regulate	0.00	0.00	0.00	0.00	0.00	0.00
Mill, Regulate &Pave	0.00	0.00	0.00	0.00	0.00	0.00
Reconstruct & Pave	8.19	4.36	24.00	12.00	0.00	0.00
Scarify & Pave	0.00	0.00	0.00	0.00	0.00	0.00
Scarify, Regulate & Pave	0.00	0.00	0.00	0.00	0.00	0.00
Scarify, Raise & Reconstruct	0.00	0.00	0.00	0.00	0.00	0.00
Regulate & Pave	22.48	11.96	4.00	2.00	28.20	14.10
Reconstruct, Scarify, Regulate	0.00	0.00	0.00	0.00	0.00	0.00
Strengthen &Pave	0.00	0.00	0.00	0.00	16.25	8.12
Total	48.63	100	42.5	100	67.6	100

Fig1Demonstrates the length of roads that was maintained periodically for each of the four are as with in the concession area. It can be seen that periodic maintenance works was carried out the most in the area of South Selangor with a 62% total length of road maintained.



2. Incurred costs for periodic maintenance

Table 2 Costs incurred in carrying out periodic maintenance works for 2006,2007shows that 'Mill and Pave' accounts for the most incur red cost in 2006 with an amount of RM 6,450,000. This is followed by 'Reconstruct and Regulate 'which accounts for RM 5,320,000, and 'Regulate and Pave' amounting RM 0,870,000



International Journal of Innovative Research in Science, Engineering and Technology

(An ISO 3297: 2007 Certified Organization)

Vol. 4, Issue 12, December 2015

Activity	Cost (RM)	Percentage (%)		
Mill and Pave	6.45 million	59		
Pave	0.00	0.00		
Regulate	0.00	0.00		
Mill, Regulate &Pave	0.00	0.00		
Reconstruct & Regulate	5.32	35.10		
Scarify & Pave	0.00	0.00		
Scarify, Regulate & Pave	0.00	0.00		
Scarify, Raise & Reconstruct	0.00	0.00		
Regulate & Pave	0.87	5.90		
Reconstruct, Scarify, Regulate	0.00	0.00		
Strengthen &Pave	0.00	0.00		
Total	12.64	100		

Activity	Cost (RM)	Percentage (%)
Mill and Pave	7.63 (million)	30.50
Pave	0.00	0.00
Regulate	0.00	0.00
Mill, Regulate &Pave	0.00	0.00
Mill, Scarify, Regulate & Pave	0.00	0.00
Reconstruct & Regulate	9.8	58.02
Scarify & Pave	0.00	0.00
Scarify, Regulate & Pave	0.00	0.00
Scarify, Raise & Reconstruct	0.00	0.00
Regulate & Pave	0.72	5.47
Reconstruct, Scarify, Regulate	0.00	0.00
Strengthen &Pave	0.00	0.00
Total	18.15	100

Table 3 Costs incurred in carrying out periodic maintenance works for 2008, shows that 'Mill and Pave' costs the most in 2008 with a cost of RM5,940,000 followed by 'strengthen and Pave' with a cost of RM RegulateandPave' with a cost of RM 0,460,000. These three activities accounts... 7,400,000, and

Activity	Cost (RM)	Percentage (%)		
Mill and Pave	5.94 (million)	41.8		
Pave	0.40	2.8		
Regulate	0.00	0.00		
Mill, Regulate &Pave	0.00	0.00		
Mill, Scarify, Regulate & Pave	0.00	0.00		
Reconstruct & Regulate	0.00	0.00		
Scarify & Pave	0.00	0.00		
Scarify, Regulate & Pave	0.00	0.00		
Scarify, Raise & Reconstruct	0.00	0.00		
Regulate & Pave	0.46	3.23		
Reconstruct, Scarify, Regulate	0.00	0.00		
Strengthen &Pave	7.40	52.10		
Total	14.20	100		

The activity 'Strengthen and Pave' incurred highest cost in 2008 with an incurred cost amounting to 52.10 precentof the total costs incurred for that year.

Fig 2 indicates the rapid decline of the incurred costs for periodic maintenancesince theprivatization from RM2.2 million in year 2006to RM 3.1 million in year 2007,to RM 2.5 million in year 2008. The 20percent decrease in the annual periodicmaintenance cost for the year 2006 and a further 31percent decrease in year 2007 are within the government' control



International Journal of Innovative Research in Science, Engineering and Technology

(An ISO 3297: 2007 Certified Organization)

Vol. 4, Issue 12, December 2015

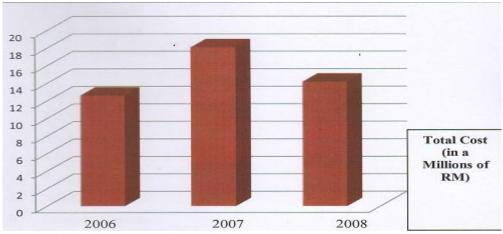



Figure 2 Annual Periodic Maintenance Costs Source :Roadcare (M) Sdn.Bhd

3. Type of defects occur on the roads in Selangor.

Table 4, Fig 3 the defects occur on the roads will greatly affect the quality of the road. To identify the frequency of the occurring and severity of each type of defects on the roads will surely help to increase the effectiveness of maintenance work.



IV. FACTORS CONTRIBUTE TO THE DEFECT OF THE ROADS

From the literature review, there are nine factors contribute to the defect of the roads.a questionnaire study on this purpose had been distributed. The respondents are required to fill up the questionnaire and arrangethe factors according to the frequency of occur. The most frequently contribution factor will be rank as five [5].



International Journal of Innovative Research in Science, Engineering and Technology

(An ISO 3297: 2007 Certified Organization)

Vol. 4, Issue 12, December 2015

Table 5shows that heavy traffic and act of god such as heavy rain, flood is the factors that most frequently affect the road condition.Improper maintenance,imperfection in construction and design of the road is also frequently contributed to the defects of the road.Low quality in materials used in road construction andinefficiency of controlling and monitoring are in the category of average.

Factors contribute to the deflection	frequency of respondents							
ractors contribute to the deflection .	1	2	3	4	5			
Design problems					~			
Excessive environmental condition				1				
Due to accident			4.	/				
Low quality in materials				~				
used in construction								
Inefficiency of controlling and					1			
monitoring by authorities								
Imperfection in construction				~				
Improper maintenance				~				
Heavy traffic		1						
1=very frequent 2=frequent 3= av	erage	4= less	frequent	5= least fi	equent			
Sour	rce: Re	padcare						

Table 6 The defects of the road should be repair to ensure that the road reach the serviceabilitylevel. There are of methods which can be used for the repair purposes.

frequency of respondents					
1	2	.3	4	5	
			~		
	/				
/					
			~		
	~				
		~			
	~				
			1		
	1			- *	
		~			
	1	· · ·			

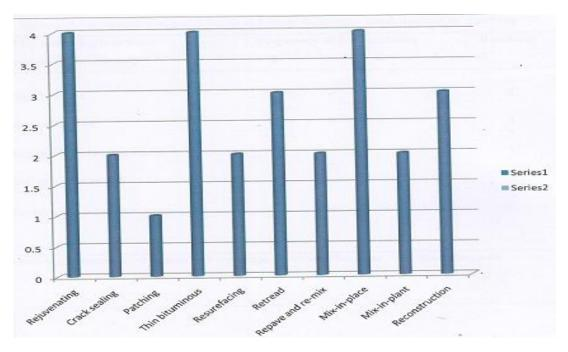


International Journal of Innovative Research in Science, Engineering and Technology

(An ISO 3297: 2007 Certified Organization)

Vol. 4, Issue 12, December 2015

Fig 4The defects of the road should be repair to ensure that the road reach the serviceabilitylevel. There are many types of methods which can be used for the repair purposes'However, the application of the methods are limited by several factors such as the costrequired, man power, the available machinery, technique required etc'



Analysis from the collected questionnaire had been done and the frequency of the methods beingused to repair the defects of the roads by Public Work Department district of Bangishow in Table6 and Figure4it can be seen that patching is the most frequently used method in Public Work Department in the district of Bangr.

6. Factors causes patching as the most frequently used methods to repair the road defect.

Table 7 Five factors had been identified to determine why patching had been used most widely in repairing of the road defects. The staffs from the Public Work Department: Selangor had been asked to fill a questionnaire by giving ranking to the factors.

Why patching has been		Ranking				
used most frequently	1	2	3	4	5 .	tero le tere
The cheapest			1			3
Most effective			1			4
Require the shortest time		. 1				1
Easiest to carry out		~				2
Require the least resources			1			5



International Journal of Innovative Research in Science, Engineering and Technology

(An ISO 3297: 2007 Certified Organization)

Vol. 4, Issue 12, December 2015

IV. CONCLUSIONAND RECOMMENDATION

From the data analysis, it is concluded that the study that being executed was successful and the achievement of the study can be itemize as following as Road's maintenance, road defect and level of Satisfaction of road using.

A.Road maintenance management

From the study it can be concluded there are advantages and disadvantages of roadmaintenance management carried out by each of the agencies involved. The study also shows that the road users are more prefer on the road maintenance by the internal workers rather than contracting out the maintenance work.

B.Road defect.

The types ofdefects identified from this study are:

, Crocodile cracks ,Surface deformations , Rutting , Corrugation , Depression .

C. Level of satisfaction of road users

The average index of 3.53 compared to 3.73 resemble that the road user belief that MPK's internal workers are more skilled than contactors in carrying out road maintenance work.

In terms of monitoring, an average index for the client beliefs that the maintenance activities by the contractor or internal workers are neither sufficiently norinsufficiently monitored shows that the average index 3.43 compared to 3.43 where the road use preferred maintenance by MPK's internal workers (Reference).

D. Recommendation for future study

- 1)To study the deference of the maintenance system'
- 2)The major improvements that was experienced after privatization as compared to before privatization.
- 3)The challenges of implementing successful privatization project 'normally used in developed nations.
- 4)The quality of road network before and after the privatization.
- 5)Road user satisfaction throughout turban and rural area'
- 6) Centralization of appointment of maintenance contractor from State Government.
- 7)Standardization of schedule of rate for road maintenance.
- 8)Loose materials (usually aggregate)that "ravel" from the surface oredges of the pavement, resulting in depressions which may fill with moisture and loose aggregate which may pose problems'

Solutions - Prevention

- Timely preventive maintenance with one of the cures listed.
- Polymer modified asphalt binder
- Clean aggregates
- Material transfer devices
- Good compaction

REFERENCES

- [1] Chalmers, J., Managing Projects. Hong Kong: Grolier International Inc., 1999.
- [2] Paterson, W.D.O., Road Deterioration and Maintenance Effects: Models for PlannrrrgandManagement.1st ed .Washington D.C.: The World B, 1987.
- [3] Colonna, P., Fioretti, G., Fonzone, A', &Sasso, S., New Approaches 'in Road Maintenance Planning: The Global Road Maintenance System(GRMS).Polytechnic University of Bari ,2001.
- [4] Gibbon, H., A Guide for Divesting Government –Owned Enterprises. How to Guide No. 15, Reason Foundation ,1996.
- [5] Lantran, J.M., contracting out Road Maintenance Activities The New Role of the Road Authority' World Bank, Washington'USA', 2000.
- [6] Parkman, C.C., Madelin, K.B., Robinson R., & Toole, T., Developing Appropriate Management and Procurement Approaches for Road Maintenance. University of Birmingham, UK, 2000.
- [7] Jomo ,K .S. ,Malaysia's privatization experience ,1995 .
- [8] Macrae,N., A Future History of Privatization. The Economist, 1991.
- [9] Thompson, P. & Sanders, S. , Partnering Continuum. Journal of Management in Engineering. Vol. 14, 1998. Turner, J.R., "The Handbook of Project – Based Management" England, 1991.