

(An ISO 3297: 2007 Certified Organization) Vol. 4, Issue 1, January 2015

Design and Analysis of Channel Assignment Algorithm for IEEE 802.11 WLAN Network Performance Enhancements

Ram Krishan¹, Dr. Vijay Laxmi²

Research Scholar, Guru Kashi University, Talwandi Sabo (Bathinda), Punjab, India¹

Dean, University College of Computer Applications, Guru Kashi University, Talwandi Sabo (Bathinda), Punjab, India²

ABSTRACT: Wireless local area network (WLAN's) using single channel have limited bandwidth. Channel interference between Access Points (APs) of WLAN also decreases the network throughput. The solution of this problem is to transmit data simultaneously on multiple channels is considered as an alternative. In this paper, we propose a channel assignment algorithm for wireless local area network (WLAN) to analyse and enhance the network performance. The proposed algorithm finds the best suitable channel assignment option in order to attain desired performance. We use the RIVERBED MODELER simulator to simulate the WLAN environment with different channel assignment schemes. Simulation results with fixed and mobile (STA) stations demonstrate that our proposed channel assignment algorithm improve the network throughput 2 times higher as compare to other channel assignment schemes.

KEYWORDS: Channel Interference, WLAN, Throughput, Network Performance, Riverbed Modeler.

I. INTRODUCTION

In this paper we study the problem of how to assign the available channels [1] to among access points in WLAN environment. Frequency (or channel) allocation [2] is a well-studied subject in cellular wireless telephony [3, 6], where it has been guided by two design principles: frequency reuse based on a cellular architecture consisting of hexagonal cells and permanent allocation of channels to different cells.

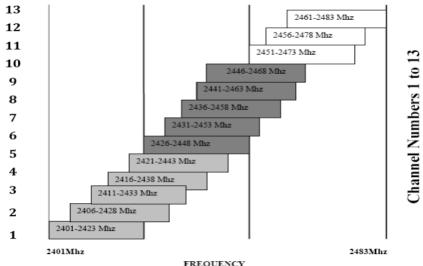


Fig. 1 IEEE 802.11 WLAN Frequency Spectrum



(An ISO 3297: 2007 Certified Organization)

Vol. 4, Issue 1, January 2015

In IEEE 802.11 Wireless Local Area Network (WLAN) only 14 channels are used out of which three channels 1, 6 and 11 are non-overlapping [3, 13], as shown in Fig. 1. The frequency gap between two adjacent channels is 5 MHz. For instance, channel 1 range is from 2.401GHz to 2.423 GHz and its center frequency is 2.412 GHz [5]. The increase in access point (APs) deployment directs the researchers to develop new channel assignment algorithms [9] to reduce co-channel and adjacent channel interferences [10, 13]. Such channel interferences degrades the overall network performance. For example, consider the WLAN consisting of 6 APs shown in Fig. 2 [2]. In this figure the presence of an arrow between each pair of APs indicates that they interfere with each other.

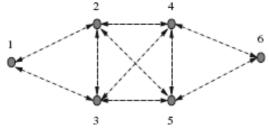


Fig. 2 Channel Assignment Difficulty

In other words, concurrent transmissions (using the same channel) by each pair of APs connected by an arrow interfere with one another. Clearly, with only three channels, there is no way to assign channels to APs without at least one pair of connected (and hence interfering) APs being assigned the same channel. A channel that is available at a given time and in a given segment of the network may be unusable later due to external interference.

II. RELATED WORK

In [13] the authors proposed a WLAN channel management algorithm to maximize the network efficiency by managing users on different channels so that the network throughput is maximized. This algorithm is uses a software agent to manage and communicate with the network APs. This algorithm shows the efficient management of users and increases the WLAN channel utilization. The work in [2] presents frame-based channel allocation architecture for WLANs. Authors proved that the system throughput can be optimized by scheduling APs and allocating channels in each frame such that a weighted queue sizes at the activated APs is maximized. The authors of [15] proposed a channel scanning technique to minimize the disconnection of the wireless stations. They introduced a channel scanning method in which wireless station scans the channels selected by the Neighbor Graph. In [16] an algorithm for Channel assignment is presented to maximize the (SIR) at user level for appropriate channel assignment at each AP. This algorithm minimizes the interference between APs and assigns channel to each AP after calculating SIR for each user. Work in [14] presents an un-administrated wireless local area network (WLAN) channel assignment to enhance the quality of WLAN by using the capacity of the IEEE 802.11 frequency spectrum.

III. PARAMETERS AFFECTING THE WLAN PERFORMANCE

The following are various parameters affecting the WLAN performance [3, 10].

1. Number of Users

The number of users associated with network affects the performance as the medium is shared. The increase of users associated with an AP causes the higher interference in the neighbouring cells.

2. Channel Interference

The channel allocation becomes very difficult when deploying WLAN. There are two types of channel interference.

• Adjacent channel interference between two access points is caused due to the fact that APs may share the same frequency bandwidth.

• Co-channel interference takes place between APs using the same frequency channels.



(An ISO 3297: 2007 Certified Organization)

Vol. 4, Issue 1, January 2015

3. **Communication load**

The communication load [4] is the amount of traffic that an AP is forward to its associated clients. As the load on AP is increased it affects the network throughput.

4. **Power Signal**

There is a minimum threshold power value for receiver that the received signal must have to reach at this bit rate. If the received signal power is lower than the threshold the maximum bit rate [12] could be decreased, impacting performance.

IV. MATHEMATICAL REPRESENTATION OF OUR ALGORITHM

The following variables are used in our algorithm to evaluate the network performance.

- t is the total number of channels.
- a_M is the channel assigned to AP_M .
- n is the total number of APs.
- t_M is the total interference at AP_{M} .
- r_{MN} is the relative interference that AP_N cause on AP_M .
- α_{MN} is the co-channel interference factor between AP_M and AP_N.
- β_{MN} is the distance between AP_M and AP_N.
- p is path-loss exponent (impact of overlap due to adjacent channel).
- f is the overlapping channel factor.

Min Max $\{t_1, t_2 - - - t_n\}$ $(a_{1,} a_{2,} a_{3,} \dots a_{n})$

Subject to conditions

$$t_{1} = \frac{\alpha_{11}}{\beta_{11}^{p}} + \frac{\alpha_{12}}{\beta_{12}^{p}} + \frac{\alpha_{13}}{\beta_{13}^{p}} + \dots - \frac{\alpha_{1n}}{\beta_{1n}^{p}}$$

$$t_{2} = \frac{\alpha_{21}}{\beta_{21}^{p}} + \frac{\alpha_{22}}{\beta_{22}^{p}} + \frac{\alpha_{23}}{\beta_{23}^{p}} + \dots - \frac{\alpha_{2n}}{\beta_{2n}^{p}}$$

$$\vdots$$

$$t_{n} = \frac{\alpha_{n1}}{\beta_{n1}^{p}} + \frac{\alpha_{n2}}{\beta_{n2}^{p}} + \frac{\alpha_{n3}}{\beta_{n3}^{p}} + \dots - \frac{\alpha_{nn}}{\beta_{nn}^{p}}$$
Let
$$r_{MN} = \frac{\alpha_{MN}}{2}$$

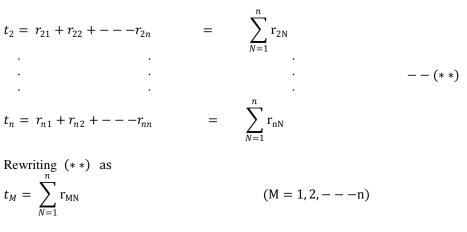
 $r_{MN} = \frac{\alpha_{MN}}{\beta_{MN}^p}$

(*) Becomes

$$t_1 = r_{11} + r_{12} + \dots - r_{1n} = \sum_{N=1}^n r_{1N}$$



(An ISO 3297: 2007 Certified Organization) Vol. 4, Issue 1, January 2015



for M, N = 1, 2, - - - n,

 $a_{M, a_{N belong to}} \{1, 2 - - -, t\}$

V. EVALUATION OF CHANNEL ASSIGNMENT ALGORITHM

Our channel assignment algorithm is evaluated through extensive RIVERBED MODELER [7, 11] simulations. We compare our channel assignment algorithm with three other channel assignment schemes. Simulation results with fixed and mobile (STA) stations demonstrate that our proposed algorithm enhances the WLAN network performance in terms of delay, data dropped, retransmission attempts and throughput. The number of users associated with network affects the performance as the medium is shared. The increase of users associated with

1. Common Channel Assignment (CCA)

In this type of channel assignment only one common channel is assigned to all the APs. This is a very common approach where all APs use a default selected channel (like channel 6). The manufacturers of network devices designed their products which work on a default channel and this condition is generally applied in the wireless local area network.

2. Random Channel Assignment (RCA)

In this type of assignment the owner of the APs select any random channel without knowing the channel interference constraints of the network.

3. Non- overlapped Channel Assignment (NCA)

In this type of assignment only non-overlapped channels are assigned to the APs. In case of 802.11g mode of LAN channel 1, 6 and 11 are non-overlapped channels. We evaluate the efficiency of proposed algorithm with best suitable channel assignment option in order to attain desired performance.

VI. NETWORK SETUP DETAILS

We used Riverbed Modeler 17.5 [11] simulator to implement the proposed assignment algorithm. Fig. 3 presents the WLAN setup with Wireless_lan and Wireless_lan_adv model families. The Access Points and wireless stations (STA) are distributed in a service area of 1×1 kilometre. Wireless LAN Workstation and Wireless LAN Server nodes are used as wireless stations, APs respectively for network simulation. We perform our simulations with 802.11g mode of operation and performance of proposed algorithm is compared with three other channel assignments schemes CCA, NCA, RCA. In CCA (Common Channel Assignment) scheme, channel 6 is assigned to all access points AP1 to AP4.



(An ISO 3297: 2007 Certified Organization)

Vol. 4, Issue 1, January 2015

In NCA (Non-overlapping Channel Assignment) Scheme, channel 1, 6, 6 and 11 were assigned based on minimizing interference among neighboring APs to AP1 to AP4 respectively. In RCA (Random Channel Assignment) Scheme channel 3, 6, 7, and 11 assigned to AP1 to AP4 respectively. Finally, in proposed algorithm scheme channel 1, 6, 5 and 10 were assigned to AP1 to AP4 for optimal channel assignment. Only one scenario is created and other was duplicated while modifying the channels at each AP.

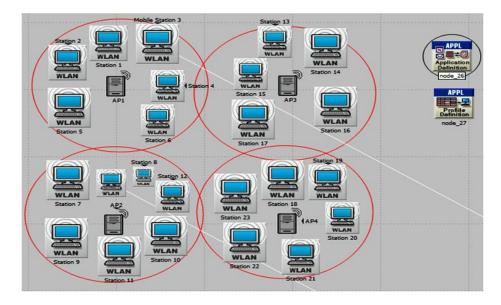


Fig. 3 Wireless LAN Riverbed Scenario

VII. SIMULATION RESULTS

To analyse the performance of proposed channel assignment algorithm we simulate the wireless LAN environment described in figure 3 using the Riverbed Modeler 17.5 [11]. The simulated network contains 4 fixed APs, 22 workstation nodes, 2 mobile stations, an application definition and profile definition. This wireless network is simulated four times with common, non-overlapped, random and proposed channel scenarios.

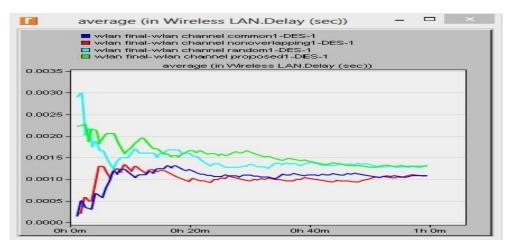


Fig. 6 Global Delay (sec) Statistics



(An ISO 3297: 2007 Certified Organization)

Vol. 4, Issue 1, January 2015

Figure 6 shows the global delay (sec.) statistics. It represents the delay of packets received by all WLAN nodes in wireless LAN and forwarded to higher layer. We observe that the average delay for our proposed algorithm is reduced by 10 to 20 percent. The mean value for data dropped in all schemes is above 0.00100 seconds.

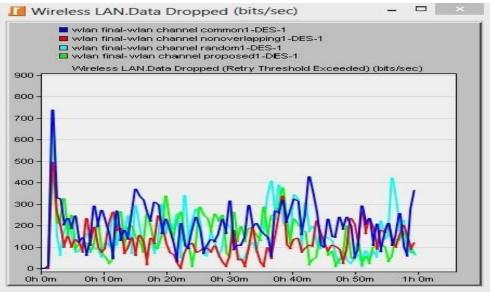


Fig. 7 Global Data Dropped Statistics

Figure 7 plots the total higher layer data traffic (bits/sec) dropped by WLAN nodes because of inconsistent retransmissions. The amount of global data dropped in case of our proposed algorithm is equal to the NCA and lesser than the CCA, RCA schemes. So global data dropped in our proposed algorithm is comparable to all other schemes.

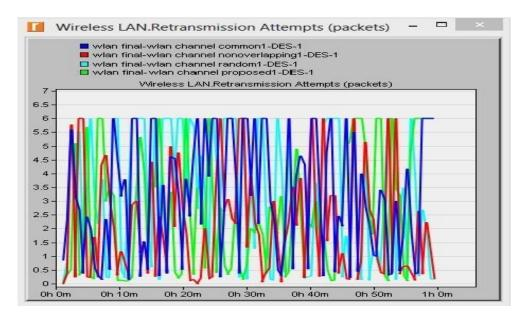


Fig. 8 Global Retransmission Attempts (packets) Statistics



(An ISO 3297: 2007 Certified Organization)

Vol. 4, Issue 1, January 2015

Figure 8 represents the number of retransmission attempts by WLAN nodes in the network waiting for packets to be transmitted successfully or discarded due to short or long retry limit. Result shows that the minimum and maximum values of retransmission attempt for proposed algorithm are 0.056 and 2.56 respectively which is lesser than among all other algorithms.

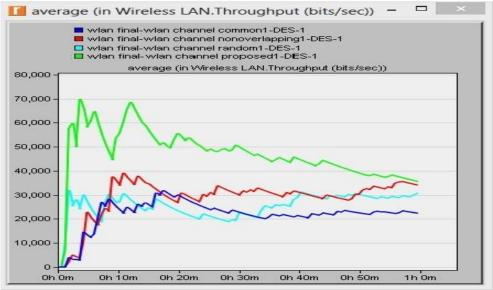


Fig. 9 Global Throughput (bits/sec) Statistics

Figure 9 represents the number of bits/second forwarded to higher layers by all wireless nodes of the WLAN layer in the network. We observe that our proposed algorithm shows maximum throughput among all the other algorithms. With proposed algorithm the amount of throughput is 2 times higher as compare to all CCA and RCA. In case of NCA our proposed algorithm gives much better throughput result. The maximum value and mean value of throughput for all the schemes is given in table I suggests that our proposed algorithm performs better with compare to other scheme.

TABLE I

Throughput Results		
Channel Assignment Scheme	Throughput	
	Maximum Value	Mean Value
CCA	31,943	21,854
NCA	57,759	32,236
RCA	32,085	25,381
Proposed Scheme	69,990	46,818

We can conclude that our proposed algorithm provides better network performances in the wireless LAN. With proposed algorithm it is possible to manage the available channels and enhance the global WLAN performance.

VIII. CONCLUSION AND FUTURE WORK

This paper presents a new channel assignment algorithm to enhance the performance of wireless local area network (WLAN). We use the Riverbed Simulator to show the results of wireless local area network with static and mobile user environment. By assigning available channels optimally to different access points the global statistics shows the better performance of proposed algorithm as compare to other schemes CCA, NCA and RCA. Riverbed Simulator result shows that the proposed algorithm gives the 2 times higher throughput as compare to all other schemes. In future we can extend our work to more complex scenarios with higher number of AP and dense user environment.



(An ISO 3297: 2007 Certified Organization)

Vol. 4, Issue 1, January 2015

REFERENCES

[1] Andreas Konsgen, "Design and Simulation of Spectrum Management Methods for Wireless Local Area Networks", Publisher Vieweg Teubner Verlag, pp. 49-51, 2010.

S. Jamaloddin Golestani, Rajeev Rastogi and Mark A. Smith, "Optimal scheduling for dynamic channel allocation in wireless LANs", [2] Wireless Network, Vol. 16, pp. 1569-1586, 2010.

[3]

T. Rappaport, "Wireless Communications: Principle and Practice, Prentice Hall", pp. 19-23, 2006. George Athanasiou, Ioannis Broustis, and Leandros Tassiulas, "Efficient Load-Aware Channel Allocation in Wireless Access Networks" [4] Journal of Computer Networks and Communications, Vol. 2011, pp. 13, 2011.

William Stallings, Wireless Communications & Networks, Prentice Hall, pp 430, 2005. [5]

Katzela, I., & Naghsineh, M., "Channel assignment schemes for cellular mobile telecommunication systems: A comprehensive survey", IEEE [6] Personal Communications, Vol. 3, pp. 10-30, 1996.

[7]

Zheng Lu and Hongji Yang, "Unlocking the power of OPNET Modeller", Cambridge University Press, 2012. K. K. Leung and B. J. Kim, "Frequency Assignment for IEEE 802.11 Wireless Networks", 58th IEEE Vehicular Technology Conference, Vol. [8] 3, pp. 1422-1426, 2003.

Ryoichi Sato and Hiroshi Shirai, "Simplified Analysis for Indoor Propagation of a WLAN Channel", IEEE International Symposium Digest, [9] Vol. 3, pp. 248-249, 2001.

[10] E. Rozner, Y. Mehta, A. Akella, and L. Qiu, "Traffic aware channel assignment in enterprise wireless LANs", 15th IEEE International Conference on Network Protocols (ICNP '07), pp. 133-143, 2007.

[11] http://www.scribd.com/doc/245143573/Riverbed-Modeler-Tutorial.

[12] Cheng Kuan, and Ng ZhengYong, "Providing Quality of Service (QoS) in IEEE 802.11 Hot Spots", First International Conference on Distributed Frameworks for Multimedia Applications (DFMA'05), pp. 2-7, 2005.

[13] Ram Krishan and Sukhwinder Singh, "A Noval Approach for Managing Channels in Wireless Network", International Journal of Computer Applications, Vol. 1, pp. 43-48, 2010.

[14] Michael Finsterbusch and Patrick Schmidt, "Study of algorithms to optimize frequency assignment for autonomous IEEE 802.11 access points" International Journal of Computer Science Issues, Vol. 7, Issue 5, pp. 64-72, 2010.

[15] Sang-Hee Park, Hye-Soo Kim, Chun-Su Park, Jae-Won Kim, and Sung-Jea Ko, "Selective Channel Scanning for Fast Handoff in Wireless LAN Using Neighbor Graph" IFIP International Federation for Information Processing, pp. 194-203, 2004.

[16] Mohamad Haidar, Hussain Al-Rizzo, Yupo Chan and Robert Akl, "Throughput Validation of an Advanced Channel Assignment Algorithm in IEEE 802.11WLAN" IEEE International Conference on Communication Software and Networks, pp. 801-806, 2009.