

International Journal of Innovative Research in Science, Engineering and Technology

(An ISO 3297: 2007 Certified Organization)

Vol. 4, Issue 5, May 2015

A Review of Mechanical Characterisation of Friction Stir Welded Magnesium Alloys

Dr.C.N.Chandrappa¹, Dr.M.H.Annaiah², PhaniBhushan.M.V³

Professor, Department of Automobile Engineering, Acharya Institute of Technology, Bangalore, Karnataka, India¹
Professor and Head, Department of Automobile Engineering, Acharya Institute of Technology, Bangalore, Karnataka, India²

Professor, Department of Mechanical Engineering, Amrutha Vishva Vidyapeetam, Bangalore, Karnataka, India³

ABSTRACT: Welding is a process of joining similar metals by the application of heat and pressure. Welding process is used commonly to get the advanced properties of the metals like Mild steel, Aluminum, Copper, Magnesium etc. Among these metals Magnesium has the lowest density (1.78 g/cm³) and it has good mechanical properties like high strength to weight ratio, good damping capacity, and good corrosion resistant compared to Mild steel. But Magnesium is highly flammable which requires gas shielding to prevent the oxidation, which forms Magnesium oxide, an undesirable compound. Friction Stir Welding, a Solid State Welding process uses the heat developed by the rotating tool, due to the friction the heat developed is used to join the metals, where the weld zone temperature zone is comparatively lower than conventional welding. The retention of the mechanical characteristics is achieved in FSW process. But problems in FSW like Pin, Tunnel and Flash defects are produced in weld zone. These problems and Weld quality, microstructure, mechanical characteristics of the weld zone can be controlled by varying the FSW parameters such as Tool rotational speed, Tool traverse speed, Tool Axial force, Tool shoulder to tool pin diameter ratio, tool profile etc. In this project we are going to study the effects of these parameters in Friction Stir Welding of Magnesium alloys.

KEYWORDS: Friction Stir Welding, Tool traverse speed, Tool Axial Force, Tool shoulder to tool pin diameter ratio.

I. INTRODUCTION

Magnesium is sixth abundant material in nature. It is the potential candidates to replace the aluminum alloys in many structural applications owing to some of their own unique properties. Normally, magnesium has the poor corrosion resistance. To increase the corrosion resistance zinc and aluminum is added in the magnesium. It is considered as a advanced materials in terms of energy and environmental pollution.

Constituents of AZ31B alloys

A1 - 2.5 - 3.5%

Zn - 0.7 - 1.3%

Mn - 0.2 - 1.0%

Mg - balance%

Mg alloys are having low melting temperature around 650°c.in the conventional Welding process the mg material is melted and solidified. In the time of melting the proper gas shielding is required because the Magnesium oxide is having explosive in nature. So the magnesium alloys have to be welded without reaching the melting temperature. Problems in Conventional Welding were: Hot Cracking .Wide range of Heat Affected Zone, Retention of parent Metal



International Journal of Innovative Research in Science, Engineering and Technology

(An ISO 3297: 2007 Certified Organization)

Vol. 4, Issue 5, May 2015

Property is less, the emission of welding is causes to environment and operator also, the proper Gas Shielding is required.

Friction stir welding process consists of a non consumable rotating tool specially designed pin and inserted into the butting edges of the sheets to be joined and subsequently traversed along the line. The rotating tool not only provides the heat but also provides other functions like movement of the material to form the joint and contaminant of the molten metal beneath the shoulder pin. As the pin rotates between the butting edges it leads to the localized heating effect, which soften the material from the front to the back of the pin thus filling the tool moves forward. The tool

shoulder restricts the metal flow to the shoulder position i.e. initially to the top surface of the work. Like other type of welding FSW have also different weld zones which are Parent Metal, Heat Affected zone, Thermo mechanically affected zone, Weld nugget. Defects in Friction Stir Welding are Pin, Flash, and Tunnel. The study was carried out on these problems and Weld quality, microstructure, mechanical characteristics of the weld zone can be controlled by varying the FSW parameters such as Tool rotational speed, Tool traverse speed, Tool Axial force, Tool shoulder to tool pin diameter ratio, tool profile etc.

II. EXPERIMENTAL WORKS

Magnesium sheet of size 200x100x3 (mm) were chosen for the welding process. These sheets were cut to 66x66x3 (mm) plates 27 in number.27 sheets were cut according to the number of experiments found by design of experiments using Minitab software. FSW Parameters were found using full factorial method with 3 factors the numbers of experiments to be conducted were found. The three factors were Tool Rotational speed (rpm), Tool feed (mm/min) and axial force (kN). The range of these parameters are given below

Tool Rotational speed: 800-1200 rpm

Tool feed : 40-120 mm/min

Axial force : 8-12 kN

Specimen no	Tool Rotational Speed ,RPM	Tool Feed,mm/min	Axial Force, kN
1	800	40	8
2	800	40	10
3	800	40	12
4	800	80	8
5	800	80	10
6	800	80	12
7	800	120	8
8	800	120	10
9	800	120	12
10	1000	40	8
11	1000	40	10
12	1000	40	12
13	1000	80	8
14	1000	80	10
15	1000	80	12
16	1000	120	8
17	1000	120	10
18	1000	120	12
19	1200	40	8
20	1200	40	10



International Journal of Innovative Research in Science, Engineering and Technology

(An ISO 3297: 2007 Certified Organization)

Vol. 4, Issue 5, May 2015

21	1200	40	12	
22	1200	80	8	
23	1200	80	10	
24	1200	80	12	
25	1200	120	8	
26	1200	120	10	
27	1200	120	12	

Table 1 FSW Parameters used to fabricate joints

After getting the above results using the above parameters the respective specimens were friction stir welded based on their respective parameters. Friction stir welding of the plates were done in Anna University, Guindy, Chennai.



Fig.1 FSW Machine



Fig.2 Friction Stir Welded Plate

After the FSW process the Welded specimens were cut using axe saw blade into small pieces in order to carry out Micro-Hardness survey (Vickers's). These pieces were molded in a compression molding machine and then later hardness survey was carried out for 27 specimens in both horizontal and vertical direction. After the micro-hardness survey the moulds are once again polished well in order to remove the indentation. Now these moulds are etched inorder to get the weld zone. 10 % of Picrol or Picric Acid is mixed in absolute Ethyl Alcohol. 3 ml of Acetic acid and 2 ml Hydrogen peroxide is added to the mixture. Acetic acid is responsible to obtain a blood red colour which produces the etched zone. The solution is yellowish in colour; using glass rod wound with sponge is dipped in the solution and gently coated on the metal in the mould. Coating is done 3-4 times, finally the mould is washed in distilled water.



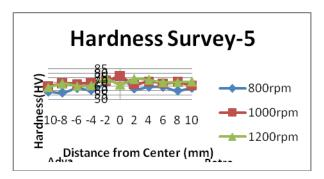
International Journal of Innovative Research in Science, Engineering and Technology

(An ISO 3297: 2007 Certified Organization)

Vol. 4, Issue 5, May 2015

After etching procedure the moulds are taken to the microscope where the microstructure photos were taken at 150~x. Later Macroscopic study was carried out, the procedure was similar to that of the microstructure procedure where the moulds are etched darker. The moulds are dipped in acetic solution well. As a result increased etching takes place; hence clear weld zone is obtained. After the etching procedure the macrostructure photos are taken at 1x.

III. Results



Fig~3:~vertical~direction-@~800 rpm, 1000 rpm, 1200 rpm~at~the~constant~feed~rate~(80 mm/rev)~and~constant~axial~force(~10 kN)~axial~force(~10 k

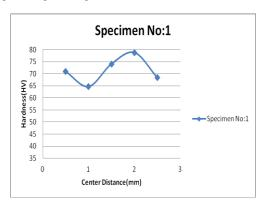


Fig.4 Horizontal Direction-Hardness survey



Fig .5 Parent Metal



International Journal of Innovative Research in Science, Engineering and Technology

(An ISO 3297: 2007 Certified Organization)

Vol. 4, Issue 5, May 2015

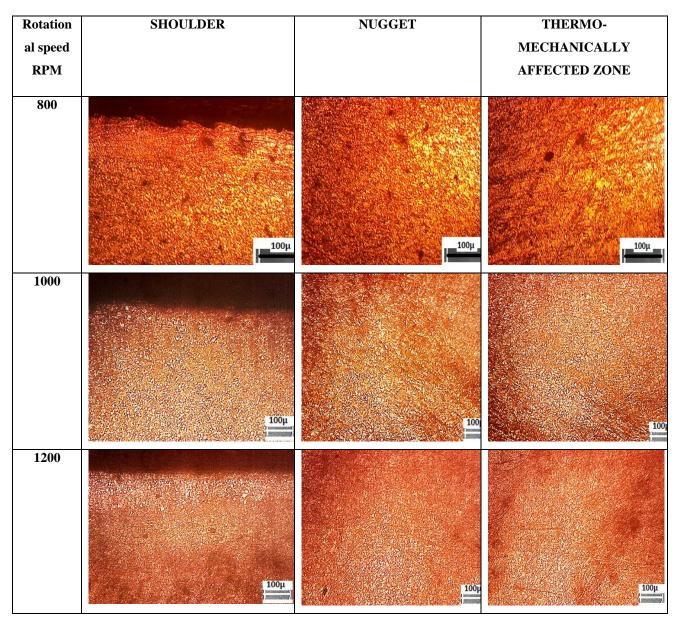


Fig 6 Welding speed 40 mm/min



International Journal of Innovative Research in Science, Engineering and Technology

(An ISO 3297: 2007 Certified Organization)

Vol. 4, Issue 5, May 2015



Fig.7 Macrosrtucture

The hardness of the parent metal was found to 68.6 hv.The weld parameters 1200 rpm, 120 mm/min, 12 kN had higher hardness value 77.6 hv .The hardness along the vertical direction increased from top to bottom towards stir zone and then decreased at the parent metal. The elongated and deformed grains were observed in the TMAZ region. This may be due to insufficient deformation strain and thermal exposure of this region. This region is located 3 to 4 mm away from the weld center, where the hardness is low

IV. CONCLUSION

The nugget region of FSW joint contains very fine, equiaxial grains and this may be due to the dynamic recrystallization that occurred during FSW process. Optimum level of heat generation, formation of finer grains, and higher hardness are the main reasons for the superior tensile properties of these joints. There are two main reasons for the improved hardness of stir zone the grain size of stir zone is much finer than that of base metal, grain refinement plays an important role in material strengthening. Higher rotational speeds produced uniform, equiaxial grains. Deformed elongated grains were formed at thermo-mechanically heat affected zone. Secondly, the small particles of intermetallic compounds are also a benefit to hardness improvement

REFERNECES

- 1. Int J Adv Manuf Technol (2010) 49:111–121, An experimental investigation on friction stirs welding of AZ31B magnesium alloy- G. Padmanaban & V. Balasubramanian
- 2.JMEPEG (2010) 19:155–165, Influences of Welding Processes on Microstructure Hardness and Tensile Properties of AZ31B Magnesium Alloy G. Padmanaban, V. Balasubramanian, and J.K. Sarin Sundar
- 3.s11661-012-1382-3 ,Friction Stir Welded AZ31 Magnesium Alloy: Microstructure,Texture and Tensile Properties-S.H. CHOWDHURY, D.L. CHEN, S.D. BHOLE, X. CAO, and P. WANJARA
- 4. Optimization of process parameters for friction stir welding of Cast Aluminium by Taguchi method
- M.Jayaraman, R.Sivasubramanian, V.Balasubramanian, and A.K.Lakshminarayanan
- 5. Friction stir welding: Environmentally Cleaner Process- V.BALASUBRAMANIAN