

International Journal of Innovative Research in Science, Engineering and Technology

(An ISO 3297: 2007 Certified Organization)

Vol. 5, Issue 4, April 2016

Fragility of Zr based bulk metallic glass

T.Shanker Rao¹, T.Lilly Shanker Rao²

Associate Professor, Department of Physics, Narmada College of Science and Commerce, Zadeshwar, Bharuch,

Gujarat, India¹

Associate Professor, Department of Electronics, Narmada College of Science and Commerce, Zadeshwar, Bharuch,

Gujarat, India²

ABSTRACT: This study reports on the Fragility of Zr based $Zr_{55}Cu_{30}Al_{10}Ni_5$ bulk metallic glass utilizing differential scanning calorimetric (DSC) measurements of the glass transition at different heating rates ranging from 10 to 100 K/min .Vogel-Fulcher-Tammann (VFT) equation was fitted to the data recorded for the heating rate dependent shift of the glass transition temperature. The fragility of the amorphous alloy is determined in terms of fragility parameter. Different approaches are also utilized to determine the fragility parameter in addition to the VFT method. The fragility parameter decreases with increasing heating rate but remains constant at 69 for the heating rate 40 K/min. Bulk metallic glasses typically have the fragility parameter values range from 20 to 70 and, hence, can be classified in the intermediate strong glasses category according to the Angell's classification scheme. This indicates that $Zr_{55}Cu_{30}Al_{10}Ni_5$ behaves more like an intermediate strong glass.

KEYWORDS: Fragility, Bulk metallic glass, Glass transition, Activation energy, Kauzmann temperature.

I. INTRODUCTION

The synthesis of multicomponent bulk metallic glasses (BMGs) with excellent mechanical and chemical properties prompted more research in this field. Preparation of metallic glasses at low cooling rates as 1-100 K/s has accelerated more attention because these alloys can be manufactured in the form of thin ribbons, rods and also in the form of bulk materials known as BMGs [1]. To increase this possibility, more focused understanding of the concept called glass forming ability (GFA) of these materials is essential. The simplest and most widely used criteria for GFA are the reduced glass transition, T_{rg} and width of the super cooled liquid region, ΔT , given by Spaepen and Turnbull[2]. The T_{rg} is defined as the ratio of the glass transition temperature (T_g) to the liquidus temperature (T_1), and ΔT is defined as the temperature difference between the onset glass transition temperature, T_g and the onset crystallization temperature, T_x [3]. It has been proposed that the larger the ΔT and /or T_{rg} , hence higher the GFA [3]. But , to date , there is no single and unique criterion which can be effectively explain GFA.

To determine the GFA of glass forming liquids, the concept of fragility is originally introduced by Angell[4,5].According to his concept ,glass forming liquids are arranged in three categories, (1) strong glass formers, which obey an Arrhenian behavior in the Angell plot (2) fragile glass formers in which the viscosity dependent on temperature is of non-Arrhenian type but can be studied by Vogel-Fulcher-Tammann (VFT) relation and (3) intermediate glass formers which lie in between strong and fragile glass formers[5].The fragility (Angell) graphs are generally evaluated using the viscosity data[5].However, T_g dependent on heating rate, β measured by differential scanning calorimetry (DSC) can also adequately be utilized to elucidate the fragility[6,7].There have been many research papers where the GFA of metallic glasses are explained in terms of fragility concept using DSC data. These research reports are mainly on Co-base[8],Pd- base[9],Ti-base[10],Fe-base[11,12],Mg-base[7,13],Ca-base[14] and Cu-base[15,16] metallic glasses. But so far there have been scanty investigations on the fragility of Zr-base metallic glasses.

Zr-based BMGs have been found in Zr-Cu[17-19], $Zr_{75-x}Ni_{25}Al_x$ (x = 8-15) [20], Zr-Cu-Ni-Al[21], Zr-Ti-Cu-Ni-Be [22] and Zr-Ti-Cu-Be [23] systems recently and have led to much interest because of their higher GFA as well as their mechanical properties. Our specific interest is the $Zr_{55}Cu_{30}Al_{10}Ni_5$ BMG. Tang *et al* reported fragility parameter of 62



International Journal of Innovative Research in Science, Engineering and Technology

(An ISO 3297: 2007 Certified Organization)

Vol. 5, Issue 4, April 2016

for the binary $Zr_{50}Cu_{50}$ BMG using DSC measurements [16]. In this paper, we report the fragility of the $Zr_{55}Cu_{30}Al_{10}Ni_5$ alloy studied by DSC technique.

II. EXPERIMENTAL METHODS

Zr₅₅Cu₃₀Al₁₀Ni₅ amorphous alloy was prepared in Sendai, Japan, by casting the melt into a copper mould in Ar atmosphere. This sample appeared as plate like form with a thickness of 3 mm, and its amorphous nature was verified by X-ray diffraction (XRD). Table1 shows the values of T_g , T_x and ΔT at different heating rates measured from DSC[24] and are utilized for the calculation of fragility.

Heating rate β (K/min)	T _g (K)	T _x (K)	ΔT (K)
10	678.35	754.65	76.3
20	680.65	763.85	83.2
40	683.25	775.05	92.0
60	685.25	781.05	95.8
80	686.25	792.35	106.2
100	688.45	801.75	113.3

Table 1. Values of T_g , T_x and ΔT for $Zr_{55}Cu_{30}Al_{10}Ni_5$ BMG [24]

III. RESULTS

Five different methods are utilized to determine the fragility parameter, m and these are enumerated below.

1. VFT fitting method

The dependence of the T_g with β is given in terms of VFT equation [6]

$$(T_g) = B \exp[D T_g^0 / (T_g^0 - T_g)]$$

(1)Here, B, D and T_g^0 are adjustable VFT parameters and T_g^0 is the asymptotic value of T_g , which is generally approximated as the onset of Tg at the limit of infinitely slow cooling rate. B has the dimension of a heating rate and D is the strength parameter. Simplifying the equation 1, we get $\ln \beta (T_g) = \ln B - (D T_g^0) / (T_g - T_g^0)$ (2) From the VFT fits the fragility parameter (m) at a particular T_g can be calculated from the Equation (3) [25]:

$$m = D T_g^0 T_g / (T_g^0 - T_g)^2 \ln 10$$
(3)

It is clear from Equation (3) that the value of m depends on the value of T_g . Substituting T_g and adjusting T_g^0 value (by checking maximum regression value), plotting ln β versus 1/ (T_g - T_g^0), (Fig.2),the slope D T_g^0 is determined and substituted in Equation 3,hence the fragility parameter m is calculated. The value of T_g^0 is found to be 662 K and lnB is 8.50.The ln B and T_g^0 values are shown in the Table 2 and m values are in Table.3.

2. Using Kauzmann Temperature T_K

 T_{g}^{0} and T_{K} refer to the kinetic and thermodynamic instability points and it has been empirically established that the relation $T_K \approx T_g^0$ holds for many glass-forming liquids [26]. The β dependence of T_g and T_x is plotted by a linear fit and extrapolation of both the curves to lower temperature as well as heating rates leads to a point of intersection. The temperature that corresponds to this point of intersection is Kauzmann Temperature[27]. The $T_K \approx T_g^0$ value is found to



ISSN(Online) : 2319-8753 ISSN (Print) : 2347-6710

International Journal of Innovative Research in Science, Engineering and Technology

(An ISO 3297: 2007 Certified Organization)

Vol. 5, Issue 4, April 2016

be 658 K. Substituting this value in Equation 2 and plotting ln β versus 1/ ($T_g - T_g^0$), (Fig.1) the slope D T_g^0 is determined and substituted in equation 3, and hence the fragility parameter m is calculated. In B and T_g^0 values are shown in the Table 2.

3. Lasocka's method

The glass transition, T_g as a function of heating rate, β is given by Lasocka's empirical relation [28]

 $T_g = A + E \ln \beta$ (4) Where A and E are empirical constants. The function $T_g (\ln \beta)$ may be non-linear for an extended range of data. However extrapolating the data to $\beta = 1$ K/min, it is possible to obtain a tentative value $A = T_g^0$, which may be the lower limit of T_g [29].Plotting T_g against ln β , the value $A = T_g^0 = 668.26$ K is found. Substituting this value in equation 2 and plotting ln β versus 1/ (T_g - T_g^0), (Fig.2) the slope D T_g^0 is determined and substituted in equation 3, and hence the fragility parameter m is calculated. ln B and T_g^0 values are shown in the Table 2 and m values in Table3.

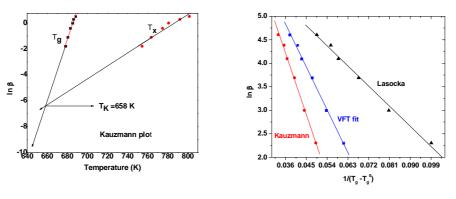


Fig.1: Plot of T_g and T_x versus ln β

Fig.2: Plot of VFT, Kauzmann and Lasocka

Table 2. The values of ln l	B and	T_{g}^{0}
-----------------------------	-------	-------------

Method	ln B	$T^0_g(K)$
VFT	8.50	662
Kauzmann	9.44	658
Lasocka	6.94	668.26

4. Kissinger method

The fragility parameter, m also could be estimated using the relation [30]

 $m = E_g/RT_g \ln 10$ (5) where E_g is the activation energy of glass transition and R is a gas constant. The E_g can be determined from the well known Kissinger equation[31].Even though, Kissinger equation is used to determine the activation energy of crystallization ,recently on the basis of free volume model of glass transition, Ruitenberg [32] showed that the Kissinger method can also be used to determine E_g . According to the Kissinger method ,the E_g can be obtained using the following relation:

$$d \ln(\beta/T_g^2)/d(1/T_g) = -E_g/R$$
 (6)



ISSN(Online) : 2319-8753 ISSN (Print) : 2347-6710

International Journal of Innovative Research in Science, Engineering and Technology

(An ISO 3297: 2007 Certified Organization)

Vol. 5, Issue 4, April 2016

From the Kissinger plot $\ln(\beta/T_g^2)$ versus 1000/ T_g , (Fig.3) the $E_g = 894.34$ kJ/mol is found. Substituting this value in equation 5, the m values are determined and are given in the Table 3.

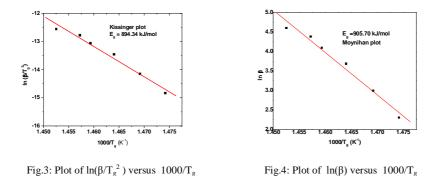
5. Moynihan method

According to this method [33], the E_g is calculated using the following expression

$$d \ln(\beta)/d(1/T_g) = -E_g/R$$

From the plot $\ln(\beta)$ versus 1000/ T_g (Fig.4) the E_g = 905.70 kJ/mol is found. Substituting this value in Equation 5, the m values are determined and are given in the Table 3.

(7)



			1,			
Heating rate, β $T_g(K)$	T (V)	Fragility parameter , m				
	$I_g(\mathbf{K})$	VFT	Kauzmann	Lasocka	Kissinger	Moynihan
10	678.35	111.6	103.3	137.6	68.9	69.7
20	680.65	86.1	83.7	91.5	68.6	69.5
40	683.05	67.8	68.6	64.5	68.4	69.3
60	685.25	55.86	58.2	49.0	68.2	69.0
80	686.25	51.3	54.2	43.8	68.1	68.9
100	688.45	43.3	46.8	34.9	67.9	68.7

Table 3. Fragility parameter, m from different methods

IV. DISCUSSION

The fragile/strong nature of the super cooled liquid can be categorized by the fragility parameter (m) [19,20]. Strong liquids, SiO₂ and GeO₂ behave an Arrhenius type temperature dependence and exhibit m values in the region of 16 \leq m \leq 30 [4,5]. Whereas, fragile liquids like ionic melts and polymers display large values (m \geq 100) [4,5]. Bulk metallic glasses typically have m values in the range of 32 \leq m \leq 70 and hence are classified in the intermediate category according to Angell's classification.[34]. It is clear from the equation (3) and (5) the fragility parameter , m depends on T_g. In order to make uniform comparison with fragility data found in the literature, m, has been evaluated at T_g corresponding to a particular heating rate. Table 3 gives the fragility parameter, m determined from various methods and at different heating rates. It is evident from the Table 3, the corresponding m value is 69 for the metallic glass Zr₅₅Cu₃₀Al₁₀Ni₅ for the heating rate 40 K/min. Fig.5 shows the variation of m with heating rate. m=69 is the fragility value for the studied sample at 40 K/min value (intersecting point). The composition Zr₅₅Cu₃₀Al₁₀Ni₅ shows in the intermediate category according to the Angell's scheme. When the composition is slightly changed to Zr₅₅Cu_{17.5}Al_{7.5}Ni₁₀ and Zr₆₅Cu₁₅Al₁₀Ni₁₀ then the m value obtained is 35. And also for the system Zr_{75-x}Ni₂₅Al_x (x = 8-



ISSN(Online) : 2319-8753 ISSN (Print) : 2347-6710

International Journal of Innovative Research in Science, Engineering and Technology

(An ISO 3297: 2007 Certified Organization)

Vol. 5, Issue 4, April 2016

24) and for $Zr_{50}Cu_{50}$ the m values are 40 and 62. This nature is evident from the Table.4. This clearly indicates the m value is dependent on the specific composition of the Cu. However, more information and further research is necessary to validate this proposition in a more quantitative way. The evaluated m values give the information regarding the kinetic fragility. So, it can be said that, there exists a relation between the kinetic and thermodynamic fragility. Indeed, it was shown from the literature that there exists a close correspondence between kinetic and thermodynamics in the calculation of the fragility parameter for the metallic glasses [35,36]. However, recently, Battezzatti[37] reported that both the kinetic and thermodynamic fragilities are not same, even though there exists a closer connection between them. This fact is due to the uncertainties in the measurement of thermodynamic parameters. Hence, it is obvious that both the kinetic and thermodynamic contribute essential part in the fragility of glass forming metallic glasses.

Table 4. Fragility parameters for the various Zr based BMGs

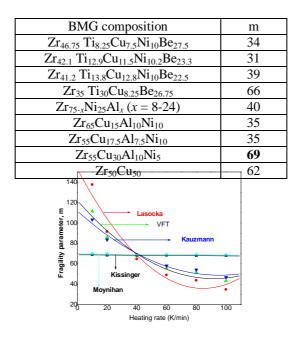


Fig.5: Plot of m versus heating rate (β)

V. CONCLUSION

The thermal stability of BMG $Zr_{55}Cu_{30}Al_{10}Ni_5$ prepared by casting the melt into a copper mould in Ar atmosphere has been evaluated in terms of fragility parameter (m) using five different methods based on the glass transition temperature (T_g) determined from DSC runs. Table 2 shows the consistency of ln B and T⁰_g values determined from three different approaches namely, VFT, Kauzmann and Lasocka. The fragility parameter, m is 69 and this reflects the Zr based $Zr_{55}Cu_{30}Al_{10}Ni_5$ behaves like an intermediate strong glass.

REFERENCES

- [1] A. Inoue, Stabilization of metallic supercooled liquid and bulk amorphous alloys Acta Mater. Vol 48, pp. 279-306, 2000
- [2] F.Spaepen and D.Turnbull, Metallic glasses, Annu. Rev.Phys. Chem. Vol 35, pp.241–63, 1984
- [3] A.Inoue, High strength bulk amorphous alloys with low critical cooling rates Mater. Trans., JIM. Vol 36, pp.866-875, 1995



International Journal of Innovative Research in Science, Engineering and Technology

(An ISO 3297: 2007 Certified Organization)

Vol. 5, Issue 4, April 2016

- [4] C.A.Angell, Spectroscopy simulation and scattering, and the medium range order in glass J. Non-Cryst. Solids Vol 73, pp. 1–17, 1985
- [5] C.A.Angell, Formation of glasses from liquids and biopolymers Science, Vol 267, pp. 1924–35,1995
- [6] R. Br'uning and K.Samwer, Glass-transition on long-time scales, Phys. Rev. Vol B 46, pp.11318–22,1992
- [7] R. Busch, W.Liu and W.L. Johnson, Thermodynamics and kinetics of the Mg₆₅Cu₂₅Y₁₀ bulk metallic glass forming liquid, J. Appl. Phys. Vol 83, pp. 4134–41,1998
- [8] J.M.Borrego ,C.F.Conde ,A.Conde,S. Roth, A.Grahl H,Ostwald and J.Eckert, Glass- forming ability and crystallization behaviour of $C_{062-x}Fe_xNb_6Zr_2B_{30}$ (x = 0, 16) amorphous alloys with large supercooled liquid region, J. Appl. Phys. Vol 92, pp. 6607–11,2002
- [9] Z.F.Zhao, Z. ZhangZ, P. Wen, M.X.Pan, D.Q. Zhao, W.H. Wang and W.L. Wang, A highly glass-forming alloy with low glass transition Temperature, Appl. Phys. Lett., Vol 82, pp.4699–701,2003
- [10] G.He, J. Eckert and M.Hagiwara, Glass-forming ability and crystallization behaviour of Ti-Cu-Ni-Sn-M (M = Zr, Mo and Ta) metallic glasses, J. Appl. Phys. Vol 95, pp.1816–21, 2004
- [11] N.Mitrovic, S. Roth and J.Eckert, Kinetics of the glass-transition and crystallization process of Fe_{72-x}Nb_xAl₅Ga₂P₁₁C₆B₄ (x = 0, 2) metallic glasses, Appl. Phys. Lett. Vol 78, pp.2145–7, 2001
- [12] J.M.Borrego, A.Conde, S.Roth and J.Eckert, Glass-forming ability and soft magnetic properties of FeCoSiAlGaPCB amorphous alloys, J. Appl. Phys. Vol 92, pp. 2073–8, 2002
- [13] S.Linderoth, N.H. Pryds, M.Ohnuma, A.S.Pedersen, M.Eldrup, N.Nishiyama and A.Inoue, On the stability and crystallization of bulk amorphous Mg-Cu-Y-Al alloys, Mater. Sci. Eng. Vol A 304-306, pp. 656-9, 2001
- [14] S.Gorsse, G. Orveillon, O.N. Senkov, D.B. Miracle, Thermodynamic Analysis of Glass Forming Ability in a Ca-Mg-Zn Ternary alloy system, Phy Rev, Vol B73, pp. 224202, 2006.
- [15] S.C.Glade and W.L.Johnson, Viscous flow of the Cu₄₇Ti₃₄Zr₁₁Ni₈ glass forming alloy, J. Appl. Phys.Vol. 87, pp.7249–51, 2000
- [16] M.B.Tang, D.O.Zhao, M.X.Pan and W.H.Wang, Binary Cu-Zr bulk metallic glasses, Chin. Phys. Lett Vol 21, 901-3, 2004
- [17] D.Wang, Y. Li, B.B.Sun, M.L.Sui, K.Lu and E.Ma, Bulk metallic glass formation in the binary Cu-Zr system, Appl.Phys. Lett. Vol.84, pp 4029-31, 2004
- [18] D.H. Xu, B.Lohwongwatana, G.Duan, W.L.Johnson and C.Garland, Bulk metallic glass formation in binary Cu-rich alloy series– Cu_{100-x}Zr_x (x = 34, 36, 38.2,40 at.%) and mechanical properties of bulk Cu₆₄Zr₃₆ glass, Acta Mater.Vol. 52, pp. 2621–4, 2004
- [19] W.H.Wang ,J.J.Lewandowski and A.L.Greer, 2005 Understanding the glass-forming ability of Cu₅₀Zr₅₀ alloys in terms of a metastable eutectic, J. Mater. Res. Vol. 20, pp.2307–13, 2005
- [20] Yan-hui Li, Wei Zhang, Chuang Dong, Jian-bing Qiang, and Akihiro Makino ,Correlation between the glass-forming ability and activation energy of crystallization for Zr_{75-x}Ni₂₅Al_x metallic glasses,International Journal of Minerals, Metallurgy and Materials,Vol.20, pp.445,2013
- [21] U.K. oster J. Meinhardt, S.Roos and H.Liebertz, 1996 Formation of quasicrystals in bulk glass forming Zr–Cu–Ni–Al alloys, Appl.Phys. Lett. Vol. 69, pp. 179–81,1995
- [22] T.A.Waniuk, R.Busch, A.Masuhr and W.L.Johnson, Equilibrium viscosity of the Zr_{41,2}Ti_{13.8}Cu_{12.5}Ni₁₀Be_{22.5} bulk metallic glass-forming liquid and viscous flow during relaxation, phase separation, and primary crystallization, Acta Mater. Vol.46, pp. 5229–36,1998
- [23] P.Yu, H.Y.Bai, W.H.Wang. Formation of amorphous sulfur by rapid compression, Appl Phys Lett; Vol.94,011910,2009
- [24] LIU Lin, WU Zhi-Fang and CHEN Li, A kinetic study of the non-isothermal crystallization of a Zr-Based bulk Metallic Glass, CHIN.PHYS. LETT. Vol.19, pp. 1483, 2002
- [25] R.Bohmer, K.L. Ngai, C.A.Angell and D.J.Plazek, Non exponential relaxations in strong and fragile glass formers, J. Chem. Phys. Vol 99 (5), pp. 4201–4209,1993
- [26] K.Ito ,C.T.Moynihan and C.A.Angell, Thermodynamic determination of fragility in liquids and a fragile-to-strong liquid transition in Water, Nature, Vol 398, pp.492–5,1999
- [27] R.Busch, Y.J. Kim and W.L.Johnson, Thermodynamics and kinetics of the undercooled liquid and the glass transition of the Zr_{41.2}Ti_{13.8}Cu_{12.5}Ni₁₀Be_{22.5}, J. Appl. Phys. Vol 77, pp. 4039–43, 1995
- [28] T.M. Lasocka, The effect of scanning rate on glass transition temperature of splat cooled Te₈₅Ge₁₅, Mater.sci.Eng. Vol 23, pp.173-177,1976
- [29] K.Benson Money and K Hariharan, Crystallization kinetics and phase transition in superionic lithium metaphosphate(Li₂O-P₂O₅)glass system, J. Phys:Condens. Matter, Vol21, pp. 115102 ,2009
- [30] R Bohmer, Non linearity and non-exponentiality of primary relaxations, J. Non-Cryst Solids, Vol 172, pp.628, 1994
- [31] H G Kissinger, Reaction kinetics in differential thermal analysis, Anal. Chem, Vol.29, pp. 1702-1706,1957
- [32] G.Ruitenberg, Thermochem Acta, Vol 404, 207, 2003
- [33] M.A.DeBolt, A.J.Easteal, P.B.Macedo and C.T.Moynihan, J Am Ceram Soc, Vol 59, pp. 16, 1976
- [34] D.N.Perera, Compilation of the fragility parameters for several glass-forming metallic alloys, J. Phys. Condens. Matter, Vol 11, pp.3807–12, 1999.
- [35] G.J.Fan and H.J.Fecht, A cluster model for the viscous flow of glass-forming liquids, J. Chem. Phys. Vol 116, pp.5002–6,2002
- [36] G.J.Fan, E.J.Lavernia, R.K.Wunderlich and H.J.Fecht, The relationship between thermodynamic and kinetic fragilities in metallic Glassforming liquids, Philos. Mag. Vol 84, pp.2471-84, 2004
- [37] L.Battezzati, Is there a link between melt fragility and elastic properties of metallic glasses? Mater. Trans., JIM, Vol 46, pp.2915–9, 2005