

(A High Impact Factor, Monthly Peer Reviewed Journal) Vol. 5, Issue 2, February 2016

# Investigation of Mobile User Interface Design Performance – A Case Study

Dr. G. Shankar Lingam<sup>1</sup>

Professor, Dept. of CSE, Chaitanya Institute of Technology & Science, Warangal, Telangana, India<sup>1</sup>

**ABSTRACT:** With the advent of touch display phones, good UI layout and simplified input strategies for packages walking on such devices are critical elements that make contributions to its popularity and achievement. The intention of these studies isto evaluate distinctive user interface designs and enter strategies for mobilephones with contact display screen capability. In order to try this, prototypes of an easy social networking application have been implemented the usage of a G1 telephone thatruns the Android platform. A user study has been conducted to compare enter strategies and UI designs and evaluate their usability.

**KEYWORDS:** ions

### I. INTRODUCTION

Personal computing is at the pass from the computer to a greater mobile environment.Powerful, flexible and pervasive hand-held devices are converting the way we work,observe and communicate. This trend is visible inside the growing talents of PDAsand smartphones, enabling these devices for use for an ever-growing form ofresponsibilities. At the same time, mobile technologies are becoming an increasing number of essentialparts of our everyday lives, and are gaining a much wider and extra various user base. Thus,more and more interactive computing structures are designed to be used onmobile hand-held devices.Bringing interactive systems to mobile devices, but, introduces additionaldemanding situations for powerful design and assessment of user acceptance and usefulness.Compared to computing device terminals, handheld devices have various physical andtechnical constraints that need to be taken into consideration at some stage in the layout. This makessoftware program improvement and user interface design extra worrying. Further, mobileofferings are frequently used in dynamic, crowded and unpredictable contexts requiringcustomers to divide their interest between several obligations. In terms of assessment, suchcontexts of use may be very difficult or not possible to manipulate, making traditionalstrategies hard to use. As mobile systems affecting userrecognition and usability, which includes gradual or intermittent network connections.

### **II. INTERACTIVE SYSTEMS DESIGN**

A system can be said to be interactive when it supports bi-directional communicationbetween the human user and the computing system. The user's actions and thecorresponding reactions of the system take place via the system's user interface, thepart of the system that allows the user to interact with the machine and to accomplishvarious computing tasks. The most essential aspect of any interactive system, asemphasized by Newman and Lamming [2], is its support for people to carry out theiractivities faster, with fewer errors, and with greater quality. The understanding howto support human activity is the central purpose of designing interactive systems, butit is also a factor that makes designing usable and useful interactive systemschallenging. In order to develop a system that is well adapted to the user's needs andthe context of use, the designers have to think beyond merely what capabilities thesystem should have. They also need to understand and support the tasks andprocesses that users perform, as well as to study the interaction between the user andthe computer. This interdisciplinary subject of Human-Computer Interaction (HCI)relates computer science with many other fields of study and research, such ascognitive psychology, sociology, human factors and ergonomics. [2], [3], [4]The challenges surrounding the use of interactive systems have been noted forquite a while in the field of HCI, and a number of approaches to tackle them havebeen introduced. Norman and Draper recognized



(A High Impact Factor, Monthly Peer Reviewed Journal)

#### Vol. 5, Issue 2, February 2016

the importance of user-centereddesign [5], in which the needs, wants and limitations of the end user are givenextensive attention at each stage of the design. The ISO 13407 standard [6] defines ageneral process for including humancentered activities throughout a developmentlifecycle. The four activities that form the main cycle of work in this model arepresented in Figure 1a. Hartson and Hix propose a star lifecycle for the development interactive systems [7]. This lifecycle, as illustrated in Figure 1b, provides an interconnected approach to development in which the central activity, evaluation, isviewed as an essential part of the design at all stages in the lifecycle. In scenariobased design [8], concrete descriptions of usage situations, scenarios, are used toguide the design. In this approach the designer focuses first on the human activities that need to be supported and then allows descriptions of those activities to driveeverything else. Common to all models presented above is their focus on iterationand gradual shaping of the design through various concurrent activities. Furthermore, they stress the interactive nature of design and recognize the value of user study and valuation.

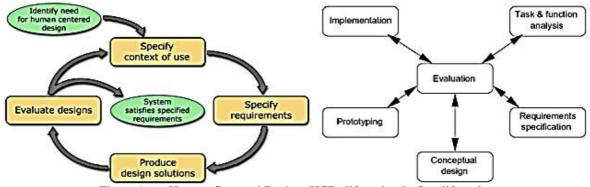


Figure 1. (a) Human-Centered Design (HCD) lifecycle, (b) Star lifecycle.

Usability engineering is a systematic approach to design software that is easy touse. Usability engineering lifecycle model by Nielsen [9] defines a set of activitiesperformed throughout the development lifecycle to increase usability of the system. The first steps in the usability engineering process include studying users and theirtasks, analyzing competing products, and setting usability goals. In parallel designstage, various parallel design alternatives are explored independently by several different designers. Participatory design attempts to actively involve the users in the design process to help ensure that the designed system meets their needs and isusable. Other essential stages of development include prototyping and empirical usertesting, combined with iterative design. After releasing the product, it is important togather statistics and feedback from real use of the system. The stages of the usabilityengineering lifecycle are presented in Figure 2.

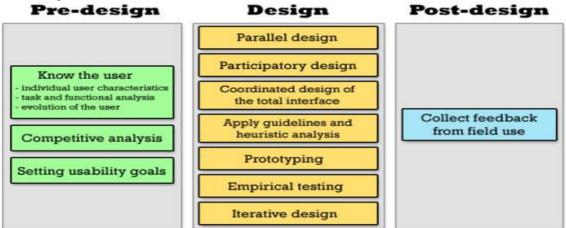


Figure 2. The stages of the usability engineering lifecycle model



(A High Impact Factor, Monthly Peer Reviewed Journal)

Vol. 5, Issue 2, February 2016

### **III. SYSTEM ARCHITECTURE**

For the cause of this examine, a software referred to as BDroid was evolved. BDroid is social networking application just like its internet-based counterpart such asFacebook and LinkedIn. Features of BDroid includes: an editable user profile, friendslisting with hyperlinks to other friends' profile, sending/receiving messages, ability to proportionsnap shots, calendar and a seek characteristic to look for different registered BDroid customers.Two versions of BDroid were evolved, every featuring a exclusive kind of userinterface design and input methods. Figure.3 describes the exclusive layouts, inputstrategies and menus used for both prototypes.

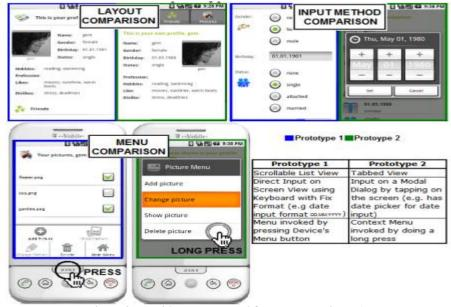


Figure.3 BDroid prototypes and feature comparison [1]

Ten people participated within the person observe whose ages ranged from 23 to 53 years old(40% female, 60% male). All of the participants very own a mobile tool, and the commonperiod of possession is 9years. Out of the ten contributors, most effective 10% very own a mobile device with contact display capability. In phrases of experience with mobile tool usage,40% of the members declare to have excellent enjoy in using mobile devices,whilst 30% simplest rated themselves common and the relaxation stated they are inexperiencedwith mobile device utilization. The layout of the user have a look at became an inside-subjects factoriallayout. The order wherein the two prototypes had been used became counterbalanced tominimize learning effects.

In the start of the user examine, the participants have been in short taught how to usethe smartphone which includes having access to the context menu by way of doing a protracted press at the screen, converting the orientation of the mobile phone to view the display screen in panorama or portrait view, the usage of the hardware additives (e.g. Keyboard, device menu, trackball), etc. Theimpartial variables were the 2 different variations of the prototypes, which differed in terms of the layout of components (tabs vs. List view) and recordsenter (keyboard input on non-modal screen vs. Tapping on modal screen, contextmenu vs. Device menu). Task times had been measured via a logging system within the BDroid prototypes. Qualitative records become additionally gathered in a form of aquestionnaire on the end of each set of tasks.

The Tasks. Each player become requested to perform unique obligations for each prototype of the BDroid application. For both prototypes, each venture may be optimally performed within the same number of steps and basically range in terms of how the user interfaceadditives are displayed and which additives are used for enter. The subtasks thatwe concentrated on looking into and the particular elements evaluated are: navigating from the principle profile to the edit profile section (examine layout), enhancing profile(compare access methods) and, searching and adding/viewing a user (evaluate menuaccessibility).

Through our empirical observation of how the users interacted with the prototypes, the probable reason why it was easier for them to navigate using the scrollable viewwas that, most of them used the trackball on the device. When the user was



(A High Impact Factor, Monthly Peer Reviewed Journal)

#### Vol. 5, Issue 2, February 2016

graspingthe device with both hands when in horizontal position, there was no need to release their hold on the device since the trackball was easily accessible with the thumb. Incontrast to navigating with the tabbed view, the user had to move the dominant handin order to tap the tabs on the screen, or move one of the fingers closer to the screen which was relatively unreachable as compared to the trackball especially when bothhands were grasping the device. An exception to easy navigation using the scroll viewwas when the user tried to scroll using the onscreen scrollbar by dragging their fingers on the screen. The problem with the onscreen scrollbar was that, it was too thin andtends to be occluded for users with large fingers. Another problem which was morehardware oriented was that, the screen itself was not too responsive to the touch.

#### **IV. CONCLUSION**

Two one of a kind prototypes that feature different sorts of UI and enter techniques formobile devices with contact screen functionality had been presented. Evaluation turned into finished inorder to see which layout provided the user higher ease-ofuse. However, the userinterface components and input strategies described on this paper are simply part of abigger work that must be done to create a whole catalog of comparisons ofdistinct UI controls that sell usability. Automated device guide who gives thedeveloper help on which precise UI elements to use with their programscould also be beneficial. It should be stated that, even though popular design suggestionsare beneficial, particular examples that applies these recommendations for a specialized variety ofdevices (e.g.the usage of particular UI additives for devices with touch screen capability) is more useful for the builders and architects whose goal is to create lovelyand usable applications.

#### REFERENCES

[1] Florence Balagtas-Fernandez, Jenny Forrai and Heinrich Hussmann, "Evaluation of User Interface Design and Input Methodsfor Applications on Mobile Touch Screen Devices".

[2] Newman, W.M. & Lamming, M.G. (1995) Interactive System Design.Addison-Wesley, 468 p. ISBN 0-201-63162-8.

[3] Preece, J., Rogers, Y., Sharp, H., Benyon, D., Holland, S. & Carey, T.(1994) Human-Computer Interaction. Addison-Wesley, 775 p. ISBN 0-201-62769-8.

[4] Preece, J., Rogers, Y. & Sharp, H. (2002) Interaction Design: BeyondHuman-Computer Interaction. John Wiley & Sons, 519 p. ISBN 0-471-49278-7.

[5] Norman, D.A. & Draper, S. (1986) User Centered System Design: NewPerspectives on Human-Computer Interaction. Lawrence ErlbaumAssociates, Hillsdale, NJ, USA, 544 p. ISBN 0-898-59872-9.

[6] ISO 13407. Human-centered design processes for interactive systems.ISO/TC159/SC4. International Standard. 1999.

[7] Hartson, H.R. & Hix, D. (1989) Toward empirically derived methodologies and tools for human-computer interface development. International Journalof Man-Machine Studies, vol. 31, no. 4, pp. 477-494.

[8] Carroll, J.M. (1995) Scenario-Based Design: Envisioning Work and Technology in System Development. John Wiley & Sons, 408 p. ISBN 0-471-07659-7.

[9] Nielsen, J. (1993) Usability Engineering. Academic Press, San Diego, CA,USA, 362 p.

[10] Checkland, P. & Scholes, J. (1990) Soft Systems Methodology in Action. John Wiley & Sons, 418 p. ISBN 0-471-98605-4.

[11] ISO 9241-11. Ergonomic requirements for office work with visual displayterminals (VDTs) - Part 11: Guidance on usability. ISO/TC159/SC4.International Standard. 1998.

[12] The Use and Misuse of Focus Groups. (3.5.2006) useit.com: JakobNielsen's Website. URL: http://www.useit.com/papers/focusgroups.html.

### BIOGRAPHY



**Dr. G. Shankar Lingam** completed his MCA in Chaitanya Degree & P.G College and M.Tech in CSE from Ramappa Engineering College respectively. He is having teaching experience of more than 20 years in various Under Graduate and Post Graduate courses. He has guided lots of students in various Under Graduate and Post Graduate Research Projects. At Present, he is working Professor, Dept. of CSE, Chaitanya Institute of Technology & Science, Warangal, Telangana, India.