

(An ISO 3297: 2007 Certified Organization)

Website: <u>www.ijirset.com</u> Vol. 6, Issue 6, June 2017

Stabilization of Soil using Cement Kiln Dust

Anil kumar¹, A.K. Singh²

P.G. Student, Department of Civil Engineering, B.I.T. Sindri, Dhanbad, Jharkhand, India¹

Associate Professor, Department of Civil engineering, B.I.T. Sindri, Dhanbad, Jharkhand, India²

ABSTRACT: Presently, disposal of industrial waste products have been a global problem. Their disposal are costly as well as they are harmful to environment. Owing to these problems some researches are being conducted to utilise these waste products in ground construction and modification. Cement kiln dust (CKD) is the one of these industrial waste products, which is a by-product of Portland cement manufacturing process. Cement is a most widely used construction material, which is result in a huge collection of cement kiln dust from cement plants. Soil stabilization, waste product stabilization, agriculture and cement products, etc. are some of the application in which cement kiln dust can be utilised effectively.

Poor soil conditions can result in inadequate strength and bearing capacity of soil. Soil stabilization may be broadly defined as the alteration or preservation of one or more soil properties to improve the engineering characteristics and performance of a soil. In this project work, Soil stabilization is done with the addition of CKD which is added from 0% to 30% by dry weight of soil. First of all, native soil properties like compaction characteristics, Atterberg's limits, compressive strength, CBR and permeability has been checked and then compared after addition of CKD from 0% to 30%.

KEYWORDS: Cement kiln dust, Clayey Sand, Soil, Soil Stabilization, Compaction Characteristics, Atterberg's limits, Compressive Strength, California Bearing Ratio, and Permeability.

I. INTRODUCTION

Bearing capacity of soil played a major role in decision making on site selection for geotechnical projects. Once the bearing capacity of the soil was poor, the following were options:

- Change the design to suit site condition.
- Remove and replace the in situ soil.
- Abandon the site.

Abandoned sites due to undesirable soil bearing capacities dramatically increased, and the outcome of this was the scarcity of land and increased demand for natural resources. Affected areas include those which were susceptible to liquefaction and those covered with soft clay and organic soils. Other areas were those in a landslide and contaminated land. However, in most geotechnical projects, it is not possible to obtain a construction site that will meet the design requirements without ground modification. The current practice is to modify the engineering properties of the native problematic soils to meet the design specifications. Now a day, soils such as, soft clays and organic soils can be improved to the civil engineering requirements. Keeping in this mind, it has been planned to study the soil characteristics with the soil stabilization method which is one of the several methods of soil improvement.

Soil stabilization aims at improving soil strength and increasing resistance to softening by water through bonding the soil particles together, water proofing the particles or combination of the two.Stabilizing agents such as lime, fly ash, rice husk ash, blast furnace slag, cement kiln dust etc. are the various waste products. The use of various waste products in civil engineering construction has gained considerable attention in view of economy & eco-friendly. Also increasing cost of waste disposal and environmental degradation are the main concerns due to these waste products. To protect the environment from degradation due to these waste products, the utilization of waste is the major task for the civil engineers. Keeping these objectives in mind this this project is taken for the utilization of Cement kiln Dust as stabilizing agents to enhance the engineering properties of soil.



(An ISO 3297: 2007 Certified Organization)

Website: <u>www.ijirset.com</u>

Vol. 6, Issue 6, June 2017

II. EXPERIMENTAL WORK

MATERIALS

Soil: The soil is collected from BIT campus, Sindri, Dhanbad (INDIA). According to Unified Soil Classification system, the soil was classified as clayey sand with low plasticity and the properties of soil are given in Table 1.

S. No.	Parameters	Values				
1.	Specific Gravity	2.65				
2.	Optimum Moisture Content	14.10 %				
3.	Maximum Dry Density	1.77 g/cc				
4.	Liquid Limit	38.00 %				
5.	Plastic Limit	18.97 %				
6.	Plasticity Index	19.03 %				
	Category of Soil					
		Cu = 8.771				
7.	As per USC System (fines fraction)	Cc = 0.740				
		Poorly graded sandy soil				
	As per USC System (A line short)	Clayey Sand (SC)				
	As per USC System (A-line chart)	Low Plasticity (CL)				

Table 1: Properties of Soil Sample

Cement Kiln Dust: As the name implies, Cement kiln dust is fine powder-like by-product of Portland cement production. They are collected from the stacks of high-temperature rotary kilns by the federally mandated dust collection systems (e.g., cyclones, electrostatic precipitators, and/or bag houses). Large quantities of cement kiln dust are produced during the manufacture of cement clinker by the dry process. Several factors influence the chemical and physical properties of CKD, because plant operations differ considerably with respect to raw feed, type of operation, dust collection facility, and type of fuel used. The dust from each plant can vary markedly in chemical, mineralogical and physical composition. The research described in this project work was conducted exclusively with pre-calciner CKD from Kalyanpur Cements Ltd. Banjari (INDIA) and all results and conclusions of the report are intended to refer to CKD from kalyanpur Cements Ltd. Banjari (INDIA).

Table 2: Typical Chemical Composition of Cement Kiln Dust	
(Source: Kalvannur Cement I td. Baniari, INDIA)	

Oxide	CaO Al ₂ O ₃		SiO ₂	Fe ₂ O ₃	Mn ₂ O ₃	Na ₂ O	K ₂ O	Loss of Ignition
Concentration (%)	50.81	4.71	17.18	1.92	0.002	0.001	1.35	24.03

METHODS

To study about soil stabilization, soil is mixed with CKD and their engineering properties were determined. Laboratory tests have been planned in such a way that it takes into account all the related aspects, such as related percentages of CKD are mixed at calculated OMC and dry weight of soil. Following laboratory tests have been conducted as per IS-2720-(1985) (Reaffirmed 1995):

Soil Compaction Test (Light Compaction Test) as per IS-2720 (Part VII)

Atterberg's Limit Test (Liquid limit & Plastic Limit) as per IS-2720(Part V)

Unconfined Compression Test as per IS-2720 (Part X)

CBR Test as per IS-2720 (Part 16), and

Permeability Test (Falling head method)



(An ISO 3297: 2007 Certified Organization)

Website: <u>www.ijirset.com</u>

Vol. 6, Issue 6, June 2017

III. RESULT AND DISCUSSION

Following laboratory test results are obtained for different percentages of CKD (0 % to 30 %) when mixed with dry weight of Soil is given in table 3.

Table 3: Laboratory Test Results									
CKD	OMC	MDD	W_L	WP	Ip	UCS	Soaked	Unsoaked	Permeability
(%)	(%)	(g/cc)	(%)	(%)	(%)	(kg/cm^2)	CBR	CBR	(k)
							(%)	(%)	(cm/ sec)
0	14.10	1.77	38.00	18.97	19.03	0.949	2.64	3.40	2.661x10 ⁻⁵
5	14.40	1.75	37.80	19.99	17.81	1.073	3.85	3.96	2.275x10 ⁻⁵
10	14.80	1.72	36.75	22.02	14.73	1.441	4.30	4.29	1.785x10 ⁻⁵
15	15.20	1.70	35.25	22.60	12.65	1.816	5.02	4.98	1.644x10 ⁻⁵
20	15.50	1.69	35.02	24.36	10.66	2.383	5.54	5.27	1.392x10 ⁻⁵
25	15.90	1.67	34.78	25.73	9.05	2.629	6.02	5.85	5.825x10 ⁻⁶
30	16.30	1.65	33.50	26.00	7.50	2.833	6.74	6.35	2.565x10 ⁻⁶

Compaction Test Result:

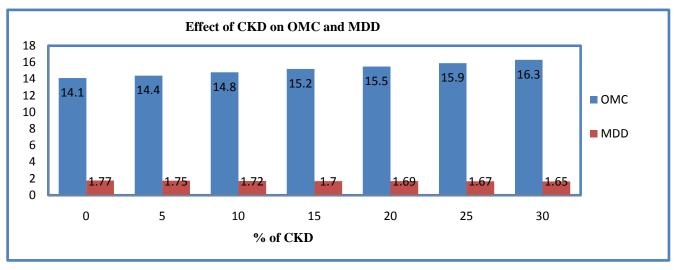


Fig. 1: OMC and MDD at varying percentages of CKD

As per above Fig.1, OMC is increasing but MDD is decreasing gradually as finer particles of CKD are increasing. When CKD is used as soil stabilizing additive, Soil particles become large-sized clusters, resulting in texture change. This flocculation-agglomeration process results in flock formation. The enlarged particle size causes the void ratio to increase. This increase in void ratio reflects the decrease in MDD and increase of moisture content for the Soil-CKD mixture.



(An ISO 3297: 2007 Certified Organization)

Website: www.ijirset.com

Vol. 6, Issue 6, June 2017

Liquid Limit & Plastic Limit Test Result:

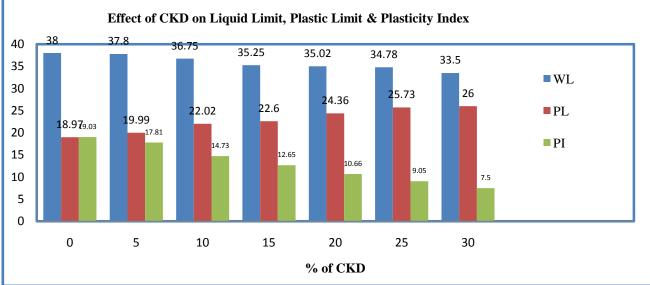
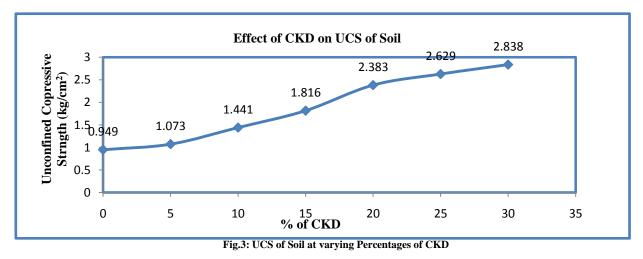


Fig.2: Liquid Limit, Plastic Limit & Plasticity Index at varying Percentages of CKD

Atterberg's limit indices variation with CKD content is shown in figure 2. Liquid limit and Plastic limit increased with CKD content, while the Plasticity index decreased with CKD content. This is due to the presence of Ca^{2+} , Si^{2+} , and Al^{3+} cations with increased CKD usage they react with soil particles. This reduction in the plasticity may be attributed to the chemical and cementation effect on structural composition of the soil. Since the modification of soil particles leading to increase the effective particle size (resulting from inter-particle cementation), consequently the amount of moisture that attracted to these particles decreased. The increase in Plastic limit may be attributed to the quantity of water used should be just sufficient to satisfy hydration requirements of the CKD and to make the mixture workable.

Unconfined Compression Test Result:





(An ISO 3297: 2007 Certified Organization)

Website: www.ijirset.com

Vol. 6, Issue 6, June 2017

From above fig.3, it can be seen that the Unconfined Compressive Strength of the Soil sample have increased as the percentage of CKD increases. The Unconfined Compressive Strength at 30% addition of CKD to the soil is 2.833 kg /cm². As compared to the untreated soil (at 0% CKD), the percentage increase at 30% addition of CKD to the soil is about 198.52%. This is due to the fact that addition of CKD make available additional amount of Silica and lime than that of present in natural soilonly.

CBR Test Result:

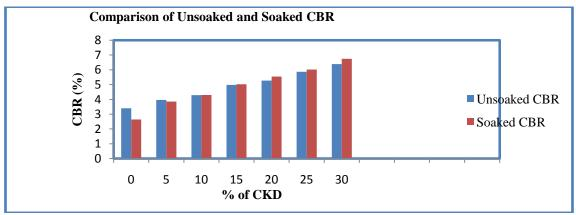
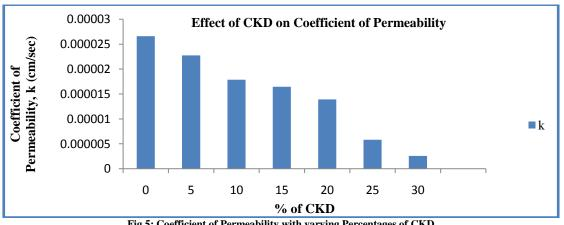


Fig.4: Unsoaked& Soaked CBR Variation of Soil-CKD Mix.

Here, as per above fig.4, Soaked CBR value is greater than Unsoaked CBR value at 10% addition of CKD and onward. This increasement may be attributed to the chemical and cementation effect (the Oxides amount in the CKD is about $2/3^{rd}$ of Oxide amounts found in Portland cement) on structural composition of the soil. Presence of Ca²⁺, Si²⁺, and Al3+ cations in CKD, it react with water and resulting in the formation of Calcium-Silicate-hydrates (CSH) and Calcium-Aluminate- hydrates (CAH). CSH and CAH are cementation products similar to those formed in Portland cement. Time duration and sufficient water favours these reactions.

Permeability Test Result:





(An ISO 3297: 2007 Certified Organization)

Website: <u>www.ijirset.com</u>

Vol. 6, Issue 6, June 2017

From above fig.5, it can be seen that the Permeability of the Soil Sample have decreased as the percentage of CKD increased. The Coefficient of Permeability at 30 % addition of CKD to the soil is 2.565x10⁻⁶cm/sec. As compared to the Untreated Soil (at 0 % CKD), the percentage decrease at 30 % addition of CKD to the soil is 90.36 %. This is due to the increase in finer material as percentages of CKD increase in the Soil-CKD mixture. Permeability decreases even further because of the growing reaction products (CHS & CAH) and reduction in connected voids.

IV. CONCLUSION

Based on the obtained results and discussion thereof following conclusions can be made:

- The compaction characteristics of soils vary significantly with CKD content. The optimum moisture content increases and maximum dry density decreases with increased CKD content.
- As compared to untreated soil, the percentage increase in OMC at 30% addition of CKD to the soil is15.60%, and percentage decrease in MDD is 7.27%.
- Liquid limit decreases and Plastic limit of soil increases as the percentage of CKD increases. The Plasticity index of soil reduces with increased CKD content. Reduction in Plasticity index is 60.58%. Hence the soil samples become less plastic and compressible.
- With increases of CKD percentage compressive strength of soil increases. Percentage increase in compressive strength of soil is 203.79%.
- ♦ CBR value for soaked and unsoaked condition increases with increases in percentage of CKD. Percentage increase in CBR value for soaked and unsoaked is156.06% and 86.76% respectively. CBR values of soil are indicator of sub-grade soil strength and are often used for design of flexible pavement. The CBR value of CKD treated soil is 6.76% which can be used for the designing of flexible pavement for light and medium traffic
- Coefficient of permeability i.e., Hydraulic conductivity of soil reduces with increased CKD percentages. Percentage reduction in Permeability of soil is 90.36%; hence stabilized soil may be used for the impervious core in embankment and, the treated soil could be used as a soil-based barrier layer for containment of hazardous waste.

This project work concluded that CKD is potentially useful in stabilizing of soil. However, the stabilizing effect is primarily a function of the chemical composition, fineness, and addition level of the CKD as well as the type of parent soil. CKD is an effective soil stabilization agent, based on the results observed and described in this thesis. It is recommended that it can be considered for use in the stabilization of soil.

REFERENCES

[1] Khandaker M. Anwar Hossain.;" Stabilized Soils Incorporating Combinations of Rice Husk Ash and Cement Kiln Dust" 1320 / journal of materials in civil engineering © asce / September 2011

[2] Amin EsmaeilRamaji.; "A Review on the Soil Stabilization Using Low-Cost Methods" Journal of Applied Sciences Research, 8(4): 2193-2196, 2012, ISSN 1819-544X

[3] Wayne S. Adaska.; "Beneficial uses of cement kiln dust" Presented at 2008 IEEE/PCA 50th Cement Industry Technical Conf., Miami, FL, May 19-22, 2008

[4] M. K. Rahman, S. Rehman& O. S. B. Al-Amoudi.;"literature review on cement kiln dust usage in soil and waste stabilization and experimental investigation"IJRRAS 7 (1) • April 2011

[5] Tara Sen and Umesh Mishra.;" Usage of Industrial Waste Products in Village Road Construction" International Journal of Environmental Science and Development, Vol. 1, No. 2, June 2010 ISSN:2010-0264

[8] Onyelowe Ken C. and Okoafor F. O.;" Geochemistry of soil stabilization" ISSN 2305-493X, vol. 1, no. 1, october 2012

[9] Z. A. Baghdadi, Member, ASCE, M. N. Fatani, and N. A. Sabban.; "Soil modification by cement kiln dust" 2181 journal of materials in civil engineering / November 1995

^[6] MohieEldin Mohamed AfifiyElmashad.;"Soil Improvement using Cement Dust Mixture" World Academy of Science, Engineering and Technology 58 2011

^[7] Mukesh A. Patel, Dr. H. S. Patel, "A review on effects of stabilizing agents for stabilization of soil" Civil and Environmental Research ISSN 2222-1719 (Paper) ISSN 2222-2863 (Online) Vol 2, No.6, 2012



(An ISO 3297: 2007 Certified Organization)

Website: www.ijirset.com

Vol. 6, Issue 6, June 2017

[10] F.O.P. Oriola and G. Moses.; "Compacted black cotton soil treated with cement kiln dust as hydraulic barrier material" AMERICAN JOURNAL OF SCIENTIFIC AND INDUSTRIAL RESEARCH © 2011, Science Hu β , http://www.scihub.org/AJSIR ISSN: 2153-649X doi:10.5251/ajsir.2011.2.4.521.530

[11] Dr. Robert M. Brooks.; "Soil Stabilization with Flyash and Rice Husk Ash"International Journal of Research and Reviews in Applied Sciences ISSN: 2076-734X, EISSN: 2076-7366 Volume 1, Issue 3(December 2009)

[12] Gyanen. Takhelmayum, Savitha.A.L, Krishna Gudi.; "Laboratory Study on Soil Stabilization Using Fly ash Mixtures" International Journal of Engineering Science and Innovative Technology (IJESIT) Volume 2, Issue 1, January 2013

[13] Musa Alhassan.;" Potentialsof Rice Husk Ash for Soil Stabilization" AU J.T. 11(4): 246-250 (Apr. 2008)

[14] SulaphaPeethamparan and Jan Olek.; "Study of the Effectiveness of Cement Kiln Dusts in Stabilizing Na-Montmorillonite Clay" Journal of Materials in Civil Engineering © ASCE / February 2008 / 137

[15] MahrousA.M.Ali and Huang-Sik Yang.; "Utilisation of cement kiln dustin industry cement bricks" Geosystem Engineering, 14(1), 29-34(March, 2011)