

International Journal of Innovative Research in Science, Engineering and Technology

(An ISO 3297: 2007 Certified Organization)

Website: <u>www.ijirset.com</u>
Vol. 6, Issue 3, March 2017

Enhanced Resource Utilization in Hybrid Cloud

KAVITHA B

Lecturer, Department of Electronics and Communication Engineering, IRT Polytechnic College, Chennai,
Tamil Nadu, India

ABSTRACT: The users without sufficient computing resources habitually enjoy the Infrastructure as a Service (Iaas) from the cloud providers. The IaaS provider, in turn, achieves immense financial gains when the demand by the clients reaches a summit level. In the related scenarios, the task scheduling emerges a significant daunting challenge for the provider to offer the Quality of Service (QoS). The earlier-launched cloud federation model to tackle the related challenge is not found to be viable, in actual practice. Hence, meta-heuristic algorithms such as Particle Swarm Optimization (PSO) and Orthogonal Learning Particle Swarm Optimization (OLPSO) are envisioned to perk up the profit of IaaS provider with assured QoS devoid of any inter cloud agreement. In this work, the Particle Swarm Optimization and Orthogonal Learning Particle Swarm Optimization based scheduling technique are brought in for the purpose of scheduling. The vital challenge, here, is concerned with allotment of various user tasks to incredibly enhance the income of Infrastructure as a Service (IaaS) provider concurrently ensuring the Quality-of-Service (QoS). The improved outcomes originating from several test investigations vie with each other in establishing the fact that the OLPSO algorithm significantly augments the IaaS provider gains vis-à-vis the benefits offered by PSO algorithm. It is also established from the test results that these optimization algorithms are further suitable in the hybrid cloud scenario.

KEYWORDS: Scheduling, Particle Swarm Optimization, Orthogonal Learning Particle Swarm Optimization, Hybrid Cloud, Quality-of-Service.

I. INTRODUCTION

With easy and nominal management endeavors, the cloud computing represents a growing technique which accesses the network and shares computing resources. With the intent to enhance its gains, three diverse cloud computing patterns such as Software as a Service (SaaS), Infrastructure as a Service (IaaS), and Platform as a Service (PaaS) are envisaged [1].

The Cloud computing is intended to maximize the utilization of allotted resources, and combine them so as to effectively deal with the titanic computation challenges [2]. It perfectly provides the computing services for the users as public utility, which is easily available to all the entities [3]. On the basis of contracts, the services are offered by the providers to the subscribers, and a charge is levied based on the services actually utilized. The client has the facility of paying for the availed service by means of the payment mechanism "pay as you go" model [4].

In the case of a cloud provider, a simple solution is to make the excess purchase of the resources well-ahead anticipating greater demand, and it tends to be cost-prohibitive. [6]. In this regard, a ray of hope is offered by a novel solution named as the Cloud Federation [5] which facilitates the providers to make deals in their sources by means of the federation agreement. Conversely, the relative federation is very difficult to achieve currently, on account of the dearth of inter-operation criteria and players' motivation to federate [7].

Zuo et al [11] significantly streamlined a cloud resource allotment structure to enable the utilization of the external clouds with the intent to tailor the IaaS cloud itself as adaptable. In their novel design, an IaaS cloud contained its unique private cloud, and outsourced its tasks to the cloud providers known as the external clouds (ECs) when its local resources reached a level of insufficiency.

The PSO shines with gleaming gains of simple achievement and swift convergence, in order that the relative scheduling method is well-geared to achieve an optimal or suboptimal solution in a reduced computational time-frame for solving



International Journal of Innovative Research in Science, Engineering and Technology

(An ISO 3297: 2007 Certified Organization)

Website: <u>www.ijirset.com</u>
Vol. 6, Issue 3, March 2017

the titanic issues. Conversely, the regular PSO merely ensnares into local optima and does not appear to be robust for the severe problem scenarios. It was Zuo *et al* [11] who pressed the button of green light on the SLPSO technique by envisioning several learning stratagems to overshoot the malaise of the regular PSO. Even though, it guaranteed added profit with assured OoS, it resulted in an excessive expenditure in the choice of velocity approach.

The remainder of the document is orchestrated as follows. Section 2 highlights the literature work of the most modern investigation efforts. Section 3 offers a 360-degree view of the structure of the resources allotment in the hybrid cloud scenario. The PSO and OLPSO based scheduling techniques are discussed in Section 4. The test outcomes lend charisma to Section 5 and the customary conclusion of the document is covered in the concluding Section 6.

II. REVIEW OF RELATED WORKS

A QoS-based workflow scheduling technique was amazingly launched by S. Abrishami and M. Naghibzadeh [12] taking valuable cues from the concept known as the Partial Critical Paths (PCP). In the cloud computing, the task scheduling optimizing approach was kick-started by Lizheng Guo *et al.* [13].

An integer programming model was excellently designed by Xingquan Zuo *et al.* [11] for the resources allotment problem of an IasS cloud in a hybrid cloud scenario. A self-adaptive learning PSO (SLPSO)-based scheduling technique for tackling the related problem was effectively envisioned. Here, the four category of velocity modernize technique was very complicated and resulted in time complication.

III. SOLUTION FRAMEWORK AND PROBLEM DEFINTION

In the current investigation, for the purpose of generating an infrastructure as a service (IaaS) cloud which is it adaptable, a cloud resource allotment structure is envisioned to facilitate the deployment of the external clouds (ECs). Here, the IaaS cloud is endowed with its own unique private cloud and is competent to outsource its assignment to the external cloud providers, known as the external clouds (ECs) when its local resources are not adequate. In the innovative structure, the ECs furnish a public interface for generating and administering the VM instances within their proprietary infrastructure. In this regard, the private clouds and external clouds emerge as the crucial segments of the related hybrid design.

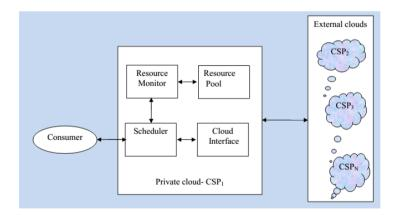


Figure 1 Overall structure of hybrid task scheduling

A problem may be defined as follows. Let $CSP = \{CSP_1, CSP_2, ..., CSP_n\}$ represent a set of cloud providers and CSP_1 symbolize the private cloud and $CSP_2, ..., CSP_n$ correspond to the External clouds (ECs). $V^M = \{V_1^M, V_2^M, ..., V_I^M\}$ denotes a set of virtual machines (VM) categories and $B = \{b_1, b_2, ..., b_m\}$ constitutes a set of applications. Each



International Journal of Innovative Research in Science, Engineering and Technology

(An ISO 3297: 2007 Certified Organization)

Website: www.ijirset.com

Vol. 6, Issue 3, March 2017

application b_i ($i \in \{1,2,...,m\}$) contains a harsh deadline d^i and runtime r^i , and encompasses a task set $Task_i = \{t_{i1}, t_{i2}, ..., t_{iT}\}$.

By bringing in time slots with a granularity of 1 hr time is explicitly characterized in the Integer Programming (IP) model. Let S be the maximum number of time slots, we have $S = \max_{i \in \{1, 2, ..., m\}} (d^i)$ the underlying objective is to allot the m applications to CSP_k ($k \in \{1, 2, ..., n\}$) to maximize the profit of CSP_k . Each task has to be allotted to a CSP_k ($k \in \{1, 2, ..., n\}$). When a task begins to function, it should not ever be interrupted in order that its running slots are successive. In any time slot $S(S \in \{1, 2, ..., S\})$, resources utilized by the entire tasks performed in CSP_k should not ever exceed the total resources of CSP_k and from the perspective of CSP_k , all its ECs possess infinite sources.

The problem may be designed as illustrated in the ensuing IP model.

Maximize

$$\Pr{ofit} = \sum_{i=1}^{m} \sum_{u=1}^{I} T_i f_{iu} P C_u r^i - \sum_{i=1}^{m} \sum_{l=1}^{T_i} \sum_{u=1}^{I} \sum_{k=1}^{n} g_{ilk} f_{iu} C T_{ku} r^i$$
(1)

Subject to.

$$\sum_{k=1}^{n} g_{ilk} = 1, \qquad \forall i \in \{1, 2, ..., m\}, l \in \{1, 2, ..., T_i\}$$
(2)

$$\sum_{i=1}^{d^{i}} x_{ils} = g_{il1} r^{i}, \quad \forall i \in \{1, 2, ..., m\}, l \in \{1, 2, ..., T_{i}\}$$
(3)

$$st_{il} \ge 1, \quad \forall i \in \{1, 2, ..., m\}, l \in \{1, 2, ..., T_i\}$$
 (4)

$$st_{il} \le d^i - r^i + 1, \ \forall i \in \{1, 2, ..., m\}, l \in \{1, 2, ..., T_i\}$$
 (5)

$$(s \le st_{il} - 1) \lor (s \ge d^{i} - r^{i}) \lor ((s \ge st_{il}) \land (s \le st_{il} + r^{i} - 1) \land (x_{ils} = g_{il1}))$$

$$\forall s \in \{1, 2, ..., d^{i}\} \ i \in \{1, 2, ..., m\}, l \in \{1, 2, ..., T_{i}\}$$

$$(6)$$

$$\sum_{i=1}^{n} \sum_{l=1}^{T_i} \sum_{u=1}^{I} x_{ils} f_{iu} CPU_u \le total_CPU,$$

$$\forall s \in \{1, 2, \dots, S\}$$
(7)

$$\sum_{i=1}^{n} \sum_{l=1}^{T_{i}} \sum_{u=1}^{I} x_{ils} f_{iu}^{MEM}_{u} \leq total_MEM,$$

$$\forall s \in \{1, 2, \dots, S\}$$
(8)

$$g_{ilk} \in \{0,1\}, \forall i \in \{1,2,...,m\}, l \in \{1,2,...,T_i\}, k \in \{1,2,...,n\}$$
(9)

$$x_{ils} \in \{0,1\},\$$

$$\forall i \in \{1,2,...,m\}, l \in \{1,2,...,T_i\}, s \in \{1,2,...,S\}$$
(10)

$$st_{il} \in \{1, 2, ..., S\}, \quad \forall i \in \{1, 2, ..., m\}, l \in \{1, 2, ..., T_i\}$$
 (11)

Of late, many an investigator has carried out several researches by employing diverse appraisal algorithms like the particle swarm optimization, genetic algorithm and the cuckoo search. From among them, the PSO is equipped with inherent skills to locate the most buoyant outcome. In the meantime, often, it is adversely affected by several defects



International Journal of Innovative Research in Science, Engineering and Technology

(An ISO 3297: 2007 Certified Organization)

Website: www.ijirset.com
Vol. 6, Issue 3, March 2017

involving the local optimum and the minimal convergence rate. Nevertheless, of late, various changes have been effected in the PSO to augment the performance of task scheduling procedure. In [11], the author has envisaged a resource allotment structure employing the self-adaptive learning particle swarm optimization (SLPSO) in which an IaaS provider is competent to outsource its tasks to External Clouds. In the paper, PSO is presented for the enhancement in performance.

IV. PSO AND OLPSO BASED RESOURCE ALLOCATION APPROACH

An innovative resource allotment method is effectively envisioned to overwhelm the scheduling problem with the help of the Particle Swarm Optimization and Orthogonal Learning Particle Swarm Optimization in this section. The Particle swarm optimization constitutes a population based optimization approach [7] performed for several complicated optimization problems [8, 9] inviting superior outcomes.

4.1. Standard PSO

Kennedy and Eberhart [8] [9] gained considerable name and esteem by effectively kick-starting a universal optimization approach known as the Particle Swarm Optimization (PSO) algorithm. It represents a swarm intelligence [10] algorithm which replicated the swarm character like the flocking of birds and the schooling of the fish. Conversely, the PSO is in the hunt for an optimum through each particle flying in the search space and varying its flying trajectory based on its unique best experience together with that of the neighborhood instead by means of particles experiencing genetic functions such as the selection, crossover, and mutation [14].

In the standard PSO, each individual in the swarm is deemed as a particle in a D-dimensional search space, and signified by a three tuple $\{X_i, V_i, P_i\}$. $X_i = (x_{i1}, x_{i2}, ..., x_{iD})$ and $V_i = (v_{i1}, v_{i2}, ..., v_{iD})$

indicate the position and velocity of particle i, correspondingly. $P_i = (p_{i1}, p_{i2}, ..., p_{iD})$ Signifies the personal best (pbest) of particle i (that is, the best position achieved by particle i), $G = (g_1, g_2, ..., g_D)$ indicates the global best (gbest), that is, the best position followed by the whole swarm. The value of each element in the vector V_i can be closed to the range of $[-v_{\max}, v_{\max}]$ to regulate the needless roaming of particle outside the search space, and revised by [9], as

$$v_{id}(t+1) = \omega v_{id}(t) + c_1 r_1 [x_{id}(t) - p_{id}(t)] + c_2 r_2 [x_{id}(t) - g_d(t)]$$
(12)

Where, i = 1,2,...,M indicates the number of particles and d = 1,2,...,D denotes the dimension of particles. r_1 and r_2 are uniformly apportioned arbitrary numbers in the range of is [0, 1]. c_1 and c_2 represent the learning factors [0.1] and c_3 characterizes the inertia weight [0.1] essential to keep aloof from unhindered enhancement of the velocity of the particle.

The particle flies in the direction of a new position as illustrated in the following Equation (13), and each value of the new position [9] has to be well-within the range of $[\min X, \max X]$

$$x_{id}(t+1) = x_{id}(t) + v_{id}(t+1)$$
(13)

At the outset, the position and velocity of each particle in the swarm are randomly activated. Subsequently, each particle i is directed by its own flying practice (pbest) and the best particle (gbest), as modernized by (12) and (13). The process goes on until the reach of a user-defined stopping standard.

Beautifully depicted below is the roadmap with the diverse phases of the normal PSO.

- Step 1: Arbitrarily activate the position and velocity of the entire particles.
- **Step 2:** Estimate the fitness values of the entire particles, with t each particle's pbest as its current position and gbest as the best one among the entire particles.
- Step 3: Modernize the velocity and position of each particle employing (12) and (13).
- Step 4: Compute the fitness values of the entire particles.
- Step 5: Modernize the pbest. For each particle, if the fitness value of its new position is superior to that of its pbest, then substitute its pbest by the new position.



International Journal of Innovative Research in Science, **Engineering and Technology**

(An ISO 3297: 2007 Certified Organization)

Website: www.ijirset.com Vol. 6, Issue 3, March 2017

Step 6: Modernize gbest. For each particle, if the fitness value of its new position is superior to that of the gbest, then substitute the gbest by the new position.

Step 7: If the stopping standard is satisfied, output the gbest and its fitness value. Or else, return to Step 3.

4.2. OLPSO

The OL strategy effectively directs the particles to fly in ideal directions by generating a further talented and effective exemplar. The OL strategy is competent to be performed on PSO with any topological design. For example, for a specified 3-dimensional Sphere function $f(X) = x_1^2 + x_2^2 + x_3^2$, the global minimum point is [0, 0, 0]. Let us assume that the present position is indicated by $X_i = [2, 5, 2]$, its personal best position represented by $P_i = [0, 2, 5]$ and its neighborhood's best position characterized $P_n = [5, 0, 1]$. The modernized velocity is $V_i = [1, -8, 2]$ as per [15], and therefore the novel position is $X_i = X_i + V_i = [3, -3, 4]$, paving the way for a new position with a cost value of 34 which is inferior to those of Xi and Pi. Consequently, the particle is not benefited from the learning from P_i and P_n in this generation. Conversely, vectors P_i and P_n really attain top-class knowledge in their structures.

For example, if it is possible to locate excellent dimensions of the two vectors, it is easy to combine them to generate a new guidance vector of $P_o = [0, 0, 1]$ where the first coordinate 0 originates from P_i while the second and the third harmonizes 0 and 1 emanate from P_n (with the matching dimension). In respect of the guidance of P_o , the modernized velocity turns out to be $V_i = P_0 + X_i = [0, 0, 1] - [2, 5, 2] = [-2, -5, -1]$. Thus the new position is represented by $X_i = X_i + V_i = [0, 0, 1]$, lead to a new and superior position with a cost f(X) = 1 which enables the particle fly faster in the direction of the global optimum [0, 0, 0].

4.3 Solution representation

One of the most vital factors in the cloud computing is concerned with the representation of a solution for the purpose of task scheduling. Each application contains several tasks, in order that the entire applications may be treated as a set

i.e., $T = \{t_1, t_2, ..., t_{TN}\} \left(TN = \sum_{j=1}^{w} T_j\right)$. A particle is indicated as a TN(D = TN) dimension vector and each dimension

(position) represents a task. A position with a greater value reveals the fact that the task represented by this position contains a superior priority and has to be picked first and allotted in the scheduling procedure.

Table I Particle coding and decoding

1 2 3 5

Dimension Position 6.14 6.24 5.47 4.12 4.25 value 2 1 3 **Priority**

The ranked-order value (ROV) rule [16] is performed to generate a particle $X_i = (x_{i1}, x_{i2}, ..., x_{iD})$ into a variant of tasks $T = \{t_1, t_2, ..., t_D\}$ to appraise the relative particle [17]. For example, for a problem with five tasks (D = 5), the i^{th} particle is illustrated by $X_i = (6.14, 6.24, 5.47, 4.12, 4.25)$. The position X_{i2} contains the maximum value, in order that the task signified by x_{i2} is allotted a rank value one, as demonstrated in Table I; next $x_{i1} = 4.25$ is allotted a rank value two. Similarly, the rank values of 3, 4, and 5 are allotted to x_{i3} , x_{i5} and x_{i4} , respectively. Hence, it is possible to achieve a priority series of tasks, $Priority = \{2,1,3,5,4\}$.



International Journal of Innovative Research in Science, Engineering and Technology

(An ISO 3297: 2007 Certified Organization)

Website: www.ijirset.com
Vol. 6, Issue 3, March 2017

4.4 Fitness Function

An appraisal function is needed while performing the PSO and OLPSO to optimize the task permutation to substantially increase the profit of CSP_1 , and also to estimate the fitness value of each particle in the swarm.

Each task in the set T is allotted to one $CSP_k(k=1,2,...,n)$ based on its priority declared by the code of a particle. An effort is made to allot each task to CSP_1 as the cost of CSP_1 is found to be the minimum among all clouds. If CSP_1 contains accessible resources to satisfy the requirements of a task demand during its runtime, then the task is allotted to CSP_1 ; If not, the task is allotted to an EC with low cost which is chosen as illustrated in the following Equation 14.

$$E_{(l)}^{C} = \underset{k \in \{2, \dots, n\}}{\text{arg min}} \left\{ \sum_{u=1}^{I} f_{app}(l) u C T_{ku} \right\},$$

$$I \in \{1, 2, \dots, D\}$$
(14)

Here, app(l) refers to the application to which the l^{th} task belongs. Subsequent to the allotment of the entire tasks, the profit of CSP_1 is taken as the fitness value of the particle.

- a) Initialization: Let total_cost = 0; avail_cpu_s = total_CPU, avail_mem_s=total_MEM, $s \in \{1,2,...,S\}$
- b) Evaluate the total income by means of Equation 15 given hereunder.

$$total_income = \sum_{l=1}^{D} \sum_{u=1}^{I} f_{app(l)u} \ PC_u r_{app(l)}$$

$$(15)$$

c) Compute the total cost:

Arrange the task set T in an increasing order in accordance with the rank values illustrated by the code of a particle. Let the l^{th} task in T be t_l and its start time be St_l , $l \in \{1,2,...,D\}$.

For (l=1 to D)

While
$$(st_l \leq d_{app(l)} - r_{app(l)} + 1)$$
 $IsPC = true$

For each $s \in \{st_l, ..., st_l + r_{app(l)} - 1\}$

$$If \left(\sum_{u=1}^{I} \sum_{u=1}^{I} MEM_u f_{app(l)u} \geq avail_cpu_s \text{ or } \right)$$
 $IsPC = false$

Break for.

End if

End for

If $(IsPC = true)$

Evaluate the cost for task t_l by

$$\cos t_l = \sum_{u=1}^{I} CT_{1u} f_{app(l)u} r_{app(l)}$$

Update $avail_cpu_s$ and $avail_mem_s$ for each $s \in \{st_l, ..., st_l + r_l - 1\}$

Break while

End if

 $st_l = st_l + 1$

End While

If $IsPC = false$



International Journal of Innovative Research in Science, Engineering and Technology

(An ISO 3297: 2007 Certified Organization)

Website: www.ijirset.com
Vol. 6, Issue 3, March 2017

Vol. 0, 133ue 3, March 201

Choose the EC with minimum cost employing (14).

Compute the cost t_1 of task by

$$\cos t_{l} = \sum_{u=1}^{l} CT(EC_{l})_{u} f_{app(l)u} r_{app(l)}$$
End if
$$total_\cos t = total_\cos t + \cos t_{l}$$
End for

d) Output profit = total_income - total_cost

4.5 OL strategy based PSO operator

- e) In the document, a novel hybridization of the orthogonal learning PSO and cuckoo search is elegantly launched devoted for the scheduling.
- f) With the intent to formulate an improved guidance vector P_o the original PSO may be optimized as an OLPSO with an OL approach which blends the data of P_i and P_n [15] the particle's flying velocity is therefore modified as illustrated in the (16).

g)
$$v_{id} = \omega v_{id} + c r_d (p_{od} - x_{id})$$
 (16)

- h) Where ω is identical as in (12) and c is fixed to be 0.1, identical as c_1 and c_2 , and r_d represents an arbitrary value always produced within the interval [0,1].
- i) The guidance vector P_o is created for each particle i, equally, from P_i and P_n as represented in equation (17)

$$j) P_o = P_i \oplus P_n (17)$$

- k) Where;
- 1) $P \rightarrow$ Guidance vector
- m) $P_i \rightarrow$ Personal historical best position vector
- n) $P_n \rightarrow$ Neighborhood particle

4.6 Stopping criterion

The technique concludes its performance only after attainment of the maximum number of iterations and the particle possessing the best fitness value is shortlisted and treated as the best feature to task scheduling. Subsequent to the achievement of the best fitness the chosen task is allotted for the cloud computing procedure.

V. EXPERIMENTAL RESULTS AND ANALYSIS

5.1 Experimental Design

Two types of resources such as the CPU and memory are shortlisted as they are the two most characteristic configurations for choosing a VM instance. The task scheduling is performed in the Java (jdk 1.6) software and a number of tests have been carried out on a PC with Windows XP Operating system at 2 GHz dual core PC machine with 2 GB main memory running a 64-bit version of Windows 2007. Further, the task scheduling approach is replicated by employing the CloudSim 3.0.

Parameters of problem instance are illustrated in Table II. The relative constrains are illustrated in Table III and IV.



International Journal of Innovative Research in Science, Engineering and Technology

(An ISO 3297: 2007 Certified Organization)

Website: <u>www.ijirset.com</u>
Vol. 6, Issue 3, March 2017

Table II - Parameters of problem instance

Application		Cloud resources		
Parameters	Values(integer)	Resources	Number	
Number of tasks	~unit[1,5]	CPU	20	
VM instance type	~unit[1,3]	Memory	40GB	
Deadline (hours)	~unit[1,5]			
Runtime (hours)	~unit[1,Deadline]			

Table III - Parameters of problem instance

Application		Cloud resources		
Parameters	Values(integer)	Resources	Number	
Number of	~unit[1,50]	CPU	512	
tasks	~uiiit[1,50]	Cru		
Deadline	~unit[1,168]	Memory	1024GB	
(hours)	~umt[1,106]	Memory		
Runtime	~unit[1,Deadline]			
(hours)	~umi[1,Deadine]			

Table IV - Parameters of algorithm

Pop_size	maxGen	minX	maxX	C1	C2	V_{Max}	Ω
2D	1000	0	D	0.1	0.1	D/2	0.2
(Dimension)	1000			0.1	0.1	2,2	

5.2 Experiment Results

The OLPSO technique is able to achieve the maximum profit in 24 assessments which is superior to PSO. The standard profit attained in the 24 runs of the PSO and OLPSO and their average runtime are detailed in Table V and VI. From the table V, it is clear that the average profit achieved by OLPSO algorithm is better than PSO. Similarly the OLPSO technique consumes less duration in relation to time taken by PSO.

Table V - Comparison for average profit

Algorithm	Average Profit
PSO	1490.24
OLPSO	1704.8

Table VI - Comparison for average runtime

Algorithm	Average Runtime
PSO	27.27
OLPSO	25.91



International Journal of Innovative Research in Science, Engineering and Technology

(An ISO 3297: 2007 Certified Organization)

Website: www.ijirset.com
Vol. 6, Issue 3, March 2017

The utilization rate of CPU or Memory at the s_{th} time slot for the private cloud is effectively evaluated by means of the following Equation:

$$M(s) = \sum_{i=1}^{D} \text{Re } s_i E_{is} / Total - \text{Re } s \quad ; \quad s \in \{1, 2, ..., S\}$$
 (18)

Where:

Re $s_i \rightarrow$ Denotes the number of CPU or the size of memory demanded by task T_i

 $Total - \text{Re } s \rightarrow \text{Represents the total CPU or memory in the private cloud}$

In case task T_i functions in the S^{th} time slot, then $E_{is} = 1$; or else $E_{is} = 0$; the average utilization rate of CPU or Memory is evaluated by means of the Equation shown below.

$$AU = \sum_{s=1}^{S} \frac{M(s)}{S}$$
 (19)

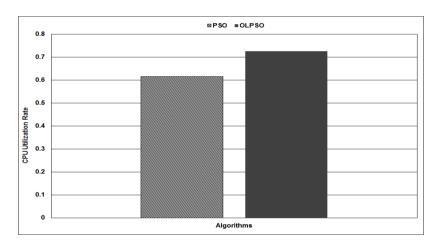


Figure 2 Performance plot for CPU utilization for problem instance

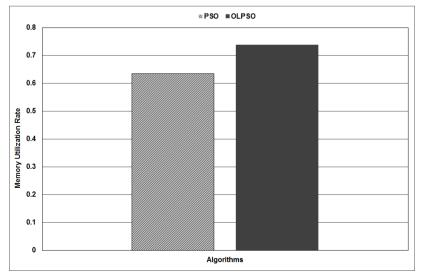


Figure 3 Performance plot of memory utilization for problem instance



International Journal of Innovative Research in Science, Engineering and Technology

(An ISO 3297: 2007 Certified Organization)

Website: www.ijirset.com
Vol. 6, Issue 3, March 2017

The maximum CPU utilization and memory utilization rate is directly proportional to high system performance. Figure 2 shows the performance plot of CPU utilization rate for problem instance. When analyzing figure 2, we obtain the CPU utilization rate of OLPSO as 0.725 which is high compared to PSO approach. Moreover, figure 3 shows the Performance plot of memory utilization for problem instance. Here, the OLPSO approach achieves the maximum memory utilization rate of 0.738 where as it is 0.634 for task scheduling using PSO algorithm.

VI. CONCLUSION

In the hybrid cloud scenario, an optimal task scheduling is flagged off devoted for effectively tackling the resource allocation challenge of an IaaS cloud, in the current investigation. Here, PSO and OLPSO based scheduling methods are envisaged for solving the issue. The cardinal issue is concerned with the allotment of users' tasks to scale up the revenue of Infrastructure as a Service (IaaS) provider to the maximum possible, simultaneously ensuring the Quality-of-Service (QoS). By employing two optimization approaches such as the PSO and OLPSO, a better quality scheduling solution is achieved. The generated solution is skilled enough to ensure user-level (QoS) and perk up the reliability of the IaaS providers together with an enhancement in financial gains. As regards the task scheduling issue, the test outcomes illustrated unanimously that the OLPSO based scheduling technique is better than PSO approach.

REFERENCES

- 1. Arshad, J., Townend, P. and Xu, J. (2013), "A Novel Intrusion Severity Analysis Approach for Clouds", Future Generation Computer Systems, 29, 416-428.
- 2. Malathi, M. (2011), "Cloud Computing Concepts", 3rd International Conference on Electronics Computer Technology (ICECT).
- 3. Rabai, L.B.A., et al. (2013),"A Cyber security Model in Cloud Computing Environments", Journal of King Saud University-Computer and Information Sciences, 25, 63-75.
- 4. Khorshed, M.T., Ali, A.B.M.S. and Wasimi, S.A., (2012), "A Survey on Gaps, Threat Remediation Challenges and Some Thoughts for Proactive Attack Detection in Cloud Computing", Future Generation Computer Systems, 28, 833-851.
- 5. A.N.Toosi,R.N.Calheiros,P.K.Thulasiram, and R.Buyya, "Resource provisioning policies to increase IaaS provider's profitinafederated cloud environment", in Proc. IEEE Int. Conf. High Perform. Comput. Commun., Banff, Canada, 2011, pp. 279–287.
- 6. D. Breitgand, A. Maraschini, and J. Tordsson, "Policy-Driven Service Placement Optimization in Federated Cloud", IBM Research Report, 2011.
- 7. S. Ortiz, "The problem with cloud-computing standardization", Computer, vol. 44, no. 7, pp. 13–16, 2011
- 8. J. Kennedy and R. C. Eberhart, "Particle swarm optimization", in Proc. IEEE Int. Conf. Neural Network, vol. 4., 1995, pp. 1942–1948.
- 9. R. C. Eberhart and J. Kennedy, "A new optimizer using particle swarm theory", in Proc. 6th Int. Symp. Micromach. Human Sci., 1995, pp. 39–43.
- 10. J. Kennedy, R. C. Eberhart, and Y. H. Shi, "Swarm Intelligence", San Mateo, CA: Morgan Kaufmann, 2001.
- 11. Xingquan Zuo, Guoxiang Zhang, and Wei Tan, "Self-Adaptive Learning PSO-Based Deadline Constrained Task Scheduling for Hybrid IaaS Cloud", IEEE Transactions on Automation Science and Engineering, Vol. 11, No. 2, April 2014
- 12. S. Abrishami, M. Naghibzadeh, "Deadline-constrained workflow scheduling in software as a service Cloud", Scientia Iranica, vol.19, no. 3, pp.680–689, 2012.
- 13. Lizheng Guo, Shuguang Zhao, Shigen Shen, Changyuan Jiang, "Task Scheduling Optimization in Cloud Computing Based on Heuristic Algorithm", Journal Of Networks, Vol. 7, No. 3, March 2012.



International Journal of Innovative Research in Science, Engineering and Technology

(An ISO 3297: 2007 Certified Organization)

Website: <u>www.ijirset.com</u>
Vol. 6, Issue 3, March 2017

- 14. Y. H. Shi and R. C. Eberhart, "Comparison between genetic algorithms and particle swarm optimization", in Proc. 7th Int. Conf. Evol. Program., LNCS 1447. Mar. 1998, pp. 611–616.
- 15. Zhi-Hui Zhan, "Orthogonal Learning Particle Swarm Optimization", IEEE transactions on evolutionary computation, vol. 15, no. 6, 2011.
- 16. B. Liu, L. Wang, and Y. Jin, "An effective PSO-based memetic algorithm for flow shop scheduling", IEEE Trans. System, Man, Cybern., Part B: Cybern., vol. 37, no. 1, pp. 985–997, 2007.
- 17. J. C. Bean, "Genetic algorithms and random keys for sequencing and optimization", ORSA J. Computing, vol. 6, no. 2, pp. 154–160, 1994.