

(An ISO 3297: 2007 Certified Organization) Website: <u>www.ijirset.com</u> Vol. 6, Issue 5, May 2017

# An Experimental Investigation on Physical Properties of GGBS Based Geopolymer Concrete

Dakshayini K<sup>1</sup>, Namratha M<sup>1</sup>, Amal Eldose<sup>1</sup>, Nutana M N<sup>1</sup>, Chetan K M<sup>2</sup>

U.G Student, Department of Civil Engineering, Rajeev Institute of Technology, Hassan, India<sup>1</sup>

Assistant Professor, Department of Civil Engineering, Rajeev Institute of Technology, Hassan, India<sup>2</sup>

**ABSTRACT**: Civil engineering is the fastest growing sector in developing countries. Due to high demand for construction activities, more and more cement is being produced. High rate of production of cement is exploiting the natural resources and also liberating enormous amount of heat to the atmosphere in the form of carbon di-oxide. This is leading to global warming which is serious issue causing lot of ill effects on living organisms. Thus it is a prime to think of an alternative which is environmental friendly and as well as a versatile material to replace cement and its products. This research is made on one of such alternative that is Geopolymer Concrete.

Geopolymer concrete is an upcoming trend in construction industry, which mainly make use of industrial waste such as fly ash or GGBS as binder cementacious material, even other materials such as kaolin, metakaolin etc,., are being used. But in this project we have used GGBS as binder material as it has more advantages over other alternatives. Main Advantage of GGBS based GPC is, it sets at room temperature and gains high strength in less time. In this research, Geopolymer concrete of 8, 10, 12 molarities are prepared and Checked for mechanical behaviors such as compressive strength, tensile strength with M-sand as fine aggregates. As there is shortage of river sand, it is the right time to think of alternatives for that also.

**KEYWORDS**: Na<sub>2</sub>SiO<sub>3</sub>,NaOH ,GGBS.

### I. INTRODUCTION

Civil engineering is one of the fastest growing industries in this decade. Construction industry is the 2<sup>nd</sup> largest client of central excise and it is the main donor for the GDP. It is noteworthy that demand for cement in India is expected to develop at 10% yearly. Increase in cement production has also increased the amount of pollution which contributing indirectly to the increase of global warming. Cement industries liberated tons of carbon di oxide to atmosphere every year, which in turn increasing the earth's temperature.

Concrete is a complex mixture of water, cement, coarse aggregates and fine aggregates, which after hydration forms a hard solid material. Concrete is a versatile materials which reached many aspects in day today life such as from flower pots till precast materials for major construction.

GPC is a revolutionary idea. In which the usage of cement is nil. In GPC, constituents are cementacious material, fine aggregates, coarse aggregates and activator solution. Here cement is completely removed and alternatives such as fly ash, GGBS, metakaolin, kaolin are being used.

A French Professor 'Davidovits' gave the name "Geopolymer" in 1978. According to him, it represents an inorganic molecules network.

### **II. MATERIALS AND PROPERTIES**

GPC is a type of concrete which has same constituents of conventional concrete except cement as binder material. Along with binder material, fine aggregate and coarse aggregate, it needs an activator solution instead of water. The constituents of GPC depend upon its availability, cost, type of application and finally according to the users requirements.

Copyright to IJIRSET



(An ISO 3297: 2007 Certified Organization)

Website: <u>www.ijirset.com</u>

#### Vol. 6, Issue 5, May 2017

#### **BINDER MATERIAL**

GGBS is considered as the binder material in this work. Use of GGBS in GPC has main advantages such as rapid strength gain, bleed free and eco-friendly.

### ACTIVATOR SOLUTION

Combination of  $Na_2SiO_3$  and NaOH is used as activator solution.  $Na_2SiO_3$  is commonly available in solution form and the Sodium Silicate solution used for research purpose had a chemical composition of  $Na_2O-13.53\%$ .SiO<sub>2</sub>-28.66% and water 49% by mass. Sodium hydroxide (NaOH) is commonly available in flakes form. In this research 97% pure sodium hydroxide pellets were used.

#### FINE AGGREGATES

For present study manufactured sand is used as fine aggregates.

#### **COARSE AGGREGATES**

20mm down size crushed stone aggregates are collected from a local quarry.

#### LABORATORY TESTS

#### GGBS

The physical properties and test result of the GGBS is mentioned in the below table. There is no proper specifications and standards for GGBS in India.

| SL NO. | CHARECTERSTICS            | RESULTS | STANDARDS [BS:6699] |
|--------|---------------------------|---------|---------------------|
| 1      | Specific gravity          | 2.83    | -                   |
| 2      | Passing through 90µ sieve | 100%    | MORE THAN 90%       |

#### MANUFACTURED SAND

### **Table 1: Properties of GGBS**

| Serial no | Properties       | Test result            | Standards [IS: 383-1970] |
|-----------|------------------|------------------------|--------------------------|
| 1         | Specific gravity | 2.66                   | 2.65                     |
| 2         | Fineness modulus | 3.24                   | 2.7-4.4                  |
| 3         | Bulk density     | 1810 kg/m <sup>3</sup> | 1860 kg/m3               |
| 4         | Grading zone     | II                     | II                       |

#### Table 2: Properties of Manufactured Sand

### **COARSE AGGREGATES**

20mm downsize crushed stone aggregates were procured from a local quarry.

| Serial no | Properties       | Test result            | Standards [IS 383-1970] |
|-----------|------------------|------------------------|-------------------------|
| 1         | Туре             | Crushed                | Crushed                 |
| 2         | Specific gravity | 2.71                   | 2.6-2.9                 |
| 3         | Fineness modulus | 4.43                   | 4-6.5                   |
| 4         | Bulk density     | 1630 kg/m <sup>3</sup> | -                       |
| 5         | Crushing value   | 22%                    | < 45 %                  |
| 6         | Maximum size     | 20mm                   | -                       |

#### Table 3: Properties of Coarse Aggregate



(An ISO 3297: 2007 Certified Organization)

Website: <u>www.ijirset.com</u>

#### Vol. 6, Issue 5, May 2017

# **IV. METHODOLOGY**

#### PREPARATION OF ALKALINE ACTIVATOR SOLUTION

- > Laboratory grade materials are procured and calculations are made for different molarities
- > Portable water is measured for required quantity.
- > Calculated amount of sodium hydroxide pellets is added to it based on its molarity.
- > It has to be stirred effectively to avoid solidification at bottom of container.
- Now, sodium silicate solution is weighed and mixed to the sodium hydroxide solution and properly stirred.
- > This is an exothermic reaction and generated heat more than 60-70 <sup>o</sup>C and thus this reaction has to complete before mixing with constituents of concrete, or else it will create thermal cracks in concrete.
- > This alkali activator solution is chemically very active and this has to handle properly.
- > This solution has to be kept for 24 hours so that, reaction will be complete and solution completely cools down.

#### PREPARATION OF GEOPOLYMER CONCRETE

The various constituents of GPC are weighed according to molarity.

- Initially coarse aggregates, fine aggregates and binder materials are mixed well and a good dry mix is prepared.
- Prepared activator solution, cooled for 24 hours is poured to dry mix and mixed effectively.
- Uniform mix is obtained after 2 to 3 minutes of effective mixing.
- The GPC mix is now filled to moulds (cubes of 150X150X150mm, cylinders of 150mm diameter and 300mm height) in 3 layers with good compaction methods.
- Hand compaction can be adopted to achieve the compaction of GPC

The prepared GPC can be demoulded after setting and kept for ambient curing.

#### V. RESULTS AND DISCUSSIONS

The test results cover the effect of age on the compressive strength, tensile strength and flexural strength. The test specimens are made with differing molarities of 8M, 10M and 12M for the Manufacture sand. Each test result plotted in the Figures or given in the Tables is the mean value of results obtained from at least three specimens.

#### TESTS CONDUCTED ON CONCRETE

- The following test were conducted
- A) Compression Test
- B) Split Tensile Test

#### **COMPRESSION TEST**



Figure 1: Compression Test

#### Compressive strength or stress = [Load /Area] N/mm<sup>2</sup>

| Compressive strength in                   | Age(Days) |       |       |
|---|-----------|-------|-------|
| Compressive strength in N/mm <sup>2</sup> | 3         | 7     | 28    |
| 8M  | 55.35     | 66.11 | 78.77 |
| 10M                                       | 59.30     | 69.70 | 81.30 |
| 12M                                       | 63.55     | 72.40 | 83.90 |

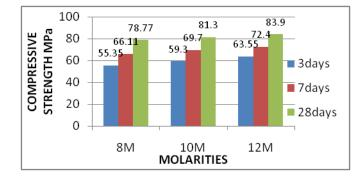
#### **Table 4: Compressive strength of GPC**



(An ISO 3297: 2007 Certified Organization)

Website: <u>www.ijirset.com</u>

Vol. 6, Issue 5, May 2017

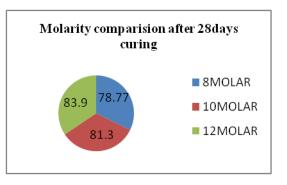


**Graph 1: Compressive Strength of GPC** 

# SPLIT TENSILE TEST



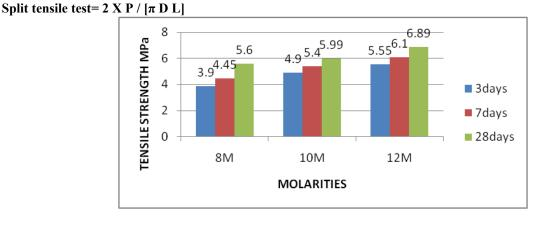
Figure 2: Split Tensile Test



Graph 2: Pie chart comparison of Compressive strength of GPC

| Tensile           | strength | in | Age(Days) |      |      |
|-------------------|----------|----|-----------|------|------|
| N/mm <sup>2</sup> | _        |    | 3         | 7    | 28   |
| 8M                |          |    | 3.90      | 4.45 | 5.60 |
| 10M               |          |    | 4.90      | 5.40 | 5.99 |
| 12M               |          |    | 5.55      | 6.10 | 6.89 |

Table 5: Split tensile strength of GPC



Graph 3: Tensile strength of GPC with M-sand

# VI. CONCLUSIONS

The following broad conclusions can be drawn from the limited experimental study on the ambient cured GGBS based GPC;

- Compressive strength of cubes increases with increase in molarity that is strength of 12M is the highest and 8M is the lowest.
- GPC made with manufactured sand attains more strength.
- In places where workability is more important than strength, river sand can be used as fine aggregate.
- Due to short supply of river sand, manufactured sand can be effectively replaced.



(An ISO 3297: 2007 Certified Organization)

Website: www.ijirset.com

#### Vol. 6, Issue 5, May 2017

- As slag is a byproduct of iron and steel industry it gives better tensile strength to GPC.
- As OPC concrete will lead to environmental depletion, hence GPC can be the best alternative.
- Percentage water absorption is more for 8molar compared to 10M and 12M.

#### REFERENCES

[1] DAVIDOVITS J, "Properties Of Geopolymer Cements", Proceedings of the First International conference on Alkaline Cements and Concretes, vol. 1, SRIBM, Kiev, Ukraine, 1994, pp. -131 – 149. [2] JOHN ORAL BHASKAR T, PERUMAL P,"Effect of Different Water Reducers on the Compressive Strength of M50 Concrete",

July 2009. International Journal on Design and Manufacturing Technologies, Vol.3, No.2,

K. NAVEENA, "Experimental Studies on Strength Characteristics of Fly Ash Based GPC", IMPACT: International Journal of Research [3] in Engineering & Technology (IMPACT: IJRET), Vol. 3, Issue 3, Mar 2015

KOLLI RAMUJEE, AND M. POTHARAJU, "Development of Low Calcium Flyash Based GPC", IACSIT International Journal of [4] Engineering and Technology, Vol. 6, No. 1, February 2014

M.I. ABDUL ALEEM AND P.D. ARUMAIRAJ, "Optimum mix for the GPC", Indian Journal of Science and Technology Vol. 5 No. 3 [5] (Mar 2012)

MOHAMMED AREEB QIDWAI, ABID ALAM, IMRAN ALAM, "The Effect Of Morality On GeoPolymer Concrete", International [6] Journal of Advanced Engineering Research and Studies, April-June, 2015/09-12 J.R.PRAVEEN KUMAR, SUDHEESH.C, SASI KUMAR.S, "Strength Charecteristics of Saw Dust Ash Based GPC", International

Journal of ChemTech Research, Vol.8, No.2, pp 738-745, 2015.