

(A High Impact Factor & UGC Approved Journal) Website: <u>www.ijirset.com</u> Vol. 6, Issue 9, September 2017

Enhancement of Engineering Characteristics of Soil Using Jute Geotextile

Yagya Sharma¹, Dr. D. G. M. Purohit², Dr. Sunil Sharma³

M.E. Scholar, Dept. of Civil Engineering, M.B.M. Engineering College, J.N.V. University, Jodhpur, Rajasthan, India¹

Professor, Dept. of Civil Engineering, M.B.M. Engineering College, J.N.V. University, Jodhpur, Rajasthan, India²

Professor and Head, Dept. of Civil Engineering, M.B.M. Engineering College, J.N.V. University, Jodhpur,

Rajasthan, India³

ABSTRACT: Natural fibres such as jute were the forerunners of the man-made fibres used for centuries for making ropes and formanufacturing burlaps, sacks, hessian and carpet backing. But the use of jute products in civil engineering is relativelywidespread for such purposes as sand-bags for concrete curing, soil enrichment and protection. This research is concerned with the stabilization of fine sand using jute geotextile as admixture. The work is regarding, how to make fine sand which has low compressive strength and thus has nil cohesion and high permeability, useful for construction of embankments for all engineering works and improves the engineering characteristics of soil. This analysis discusses the potential of fine sand stabilization with jute is cut into approximately 20mm lengths as admixture. Present work has been taken up by addition of 20mm jute pieces as admixture. The varying percentage 0.5%, 1%, 1.5%, 2% of jute pieces of jute geotextile were mixed with fine sand of different densities and moisture content. All the Unconfined Compressive Strength Tests were conducted at different mix compositions of square pieces of plastic waste and fine sand of different dry densities as arrived from Standard Proctor Test. On the basis of the experiments performed, it is determined that the stabilization of fine sand using 20mm pieces of jute as admixture improves the strength characteristics of the fine sand so that it becomes usable as construction of embankment.

KEYWORDS: Fine sand, Standard Proctor Test, Unconfined Compressive Strength Tests, 20mm pieces of jute fibre.

I. INTRODUCTION

In manycountries all-over the world, fine sand is found in ample. It is being unnoticed for the use of construction of embankment of roads because of its low bearing capacity and greater compressibility. The advancement of a soil at a site is necessary due to rising cost of the construction of the road in this situation the properties of soil can be advanced by soil stabilization.

A weak subgrade needs thick pavement which makes it uneconomical. Hence soil stabilization is the very technique to improve subgrade engineering properties. An attempt has been made to improve the sandy (cohesionless and silty sand) to improve its engineering properties by adding jute fibres. The study improves OMC and reduces the maximum dry density. The jute is biodegradable and no environmental hazard. In this paper jute fibre is used with varying amount and their effect was analysed on shear strength and frictional angle. Jute is used in various works due their cheapness and soft in nature.

II. RELATED WORK

Many studies have been carried out in regard to reinforcing the soil, so as to enhance its properties. Some of the notable works are mentioned here. The effect of jute fibre on the soil was studied and later jute textiles were used in rural roads.[2] The effect of jute fibre in subgrade characteristics improvement was also studied. It was concluded that jute fibre reinforced soil has reduced maximum dry density and increased optimum moisture content. The CBR value of the soil was also increased by upto 250% with the inclusion of bitumen coated jute fibre.[3] Savastano et al. (2000) used



(A High Impact Factor & UGC Approved Journal)

Website: www.ijirset.com

Vol. 6, Issue 9, September 2017

waste jute fibers as reinforcement for cement-based composites in construction work instead of concrete. Singh and Bangraconducted the experimental study for the application of jute fibre in subgrade soil. They reported the increase in the CBR value of subgrade soil with the increase in jute content as well as the increase in length and diameter of jute threads. [4] Chandra et al. studied CBR and shear values of Jute fibre for preparation of fibre reinforced flexible pavements.[5] Various stabilization techniques available are mechanical stabilization with special stabilizers, chemical stabilization, thermal stabilization, electrical stabilization, complex stabilization, stabilization by grouting and geotextiles. At surface, soil stabilization with fibre material as admixture is more economic than any other method; hence we have selected jute as our admixture in stabilization technique.

III. MATERIALS USED FOR PRESENT STUDY

3.1 Fine Sand

Fine sand is found in abundance in Western Rajasthan. The fine sand has similar characteristics which are found in various Towns of Jodhpur. Hence the sand used in present study was brought location near Dangiyawas-Banar villages, at about 30-35 kms away from Jodhpur on Jodhpur-Jaipur Road. Fine sand has nil cohesion and poor compressive strength and hence need stabilization. Fine sand is uniform clean sand as per Unified Soil Classification System. Particles size ranges between 75μ to 1 mm that is fine coarse sand, round to angular in particle shape as per Indian Standard Classification System. Physical and engineering properties of fine sand are shown in table 1.

Sr. No.	Parameters	Range / Value		
1	Light Compaction Test			
	I. MDD (gm/cc)	1.60 - 1.62		
	II. OMC (%)	8.47		
2	Liquid Limit (%)	39.67		
3	Plastic Limit (%)	10.69		
4	Plasticity Index (%)	28.98		
5	Specific Gravity	2.67		
6	Indian Soil Classification	CI		

Table 1: Summary of the Physical and Engineering Properties of the Tested jute fiber Material

3.2 Jute

Fibres possess good pliancy and render a high degree of flexibility and fineness to fabric construction. High initialmodulus, consistency in tenacity (depends on thickness of the filament), high torsional rigidity and low percentage of longation-at-break make Jute a suitable fibre for geosynthetics. The other remarkable property of Jute is its capacity toabsorb water because of its high cellulosic content. Jute fibres/yarns can absorb water up to about 500% of their dryweight. Hygroscopic property of Jute is the highest among all fibres natural & of course man-made. Jute Geotextilescan be manufactured conforming to customized specifications in regard to porometry, tensile strength, permittivity(passage of water across the fabric) &transmissivity (transmission of water along the fabric) which are comparable toman-made geotextiles as shown in table below. Puncture strength and burst strength of Jute Geotextiles are also close toman-made geosynthetics. Besides, JGT has a distinct environmental edge.Jute Fibres have been purchased from the market of Jodhpur city. The Fibres are cut into pieces of approximately 20 mm lengths and are mixed in percentage of 0.5%, 1%, 1.5% and 2% by dry weight of soil. Fig.1 shows the jute pieces of admixture which is used for present research. Physical and engineering properties of jute material are shown in table 2.



(A High Impact Factor & UGC Approved Journal) Website: <u>www.ijirset.com</u> Vol. 6, Issue 9, September 2017



Fig.1. 20mm Pieces of jute fibre Admixture

Sr. No.	Property	Range / Value		
1	Fibre length, mm	20		
2	Fibre Diameter, mm	0.3 - 0.45		
3	Specific Gravity	1.32		
4	Bulk Density, Kg/m ³	1290		
5	Ultimate tensile strength, N/mm ²	3350		
6	Modulus of Elasticity, N/mm ²	74		
7	Elongation at Break, (%)	2.5 - 3		

Table 2: Summary of the Physical and Engineering Properties of the Tested jute fibre Material

IV. TEST PROGRAM AND PROCEDURE

The laboratory investigation on fine sand stabilization with jute fibre pieces as admixture was performed. This work is done for beneficial utilization of jute fibre and a mix proportion that can be mixed with fine sand as a best stabilizer with limited detrimental effects.

The objective of the present study is to evaluate the use of fine sand as a construction material after stabilizing it with jute fibre as admixture. The present study has been undertaken with the following objectives:

- 1. To study the effect of moisture content on dry density of fine sand.
- 2. To study the changes in compressive strength of fine sand of different dry densities mixed with jute fibre in different proportions.

4.1 Test Program

The test program included the preliminary tests for fine sand and mix compositions of fine sand with jute fibre. Following tests were carried out:

- 1. Determination of particle size distribution of fine sand.
- 2. Standard Proctor Test (Proctor Compaction Test) for determining different dry densities for fine sand.
- 3. Unconfined Compressive StrengthTest to determine compressive strength of fine sand and mix compositions with jute fibre.

Table 3 shows the variables which are investigated in present study.



(A High Impact Factor & UGC Approved Journal)

Website: <u>www.ijirset.com</u>

Vol. 6, Issue 9, September 2017

S. No.	Effect of	ariables Investigated Variables	Range Investigated
1	Moisture content in sand	Dry density	At Various Ranges
2	Jute Fibre on different properties of sand	Length	Jute are 20mm size
3	Mix Jute Fibre by dry weight of sand	Proportion percentage	0.5%, 1%, 1.5% and 2%

4.1.1 Particle Size Distribution or Gradation Test of Fine sand

The particle size distribution test or gradation test was carried out with Indian Standard Sieve size 4.75 mm, 2.36 mm, 1.18 mm, 600μ , 425μ , 300μ , 150μ , 75μ , pan and weigh balance in the laboratory.

A typical sieve analysis involves a nested column of sieve with wire mesh cloth (screen). A representative sample of 1000 gm is poured into the top sieve which has the largest screen opening of 4.75 mm. Each lower sieve in the column has smaller opening than the one above. The base is a round pan, called the receiver. The sample was shaken vigorously for 10 minutes on sieve shaker. After the shaking, the weight of material retained on each sieve was weighed. Percentage passing through each sieve was calculated and plotted against particle size. Since percentage passing 75 μ is within 1% only, hydrometer analysis was not done.

Percentage (%) Retained =
$$\frac{W_{sieve}}{W_{total}} \times 100\%$$

Where W_{sieve} is the weight of aggregate in the sieve in gm

W_{total} is the total weight of the aggregate in gm

The cumulative percentage passing of the aggregate is found by subtracting the percent retained from 100%.

Percentage (%) Cumulative Passing = 100% - Percentage (%) Cumulative Retained

The results of particle size distribution have been shown in table 4, table 5 and figure 2.

Table 4: Particle Size Distribution of Fine Sand						
S.No.	Sieve Size	Weight Retained (gm)	% Weight Retained	Cumulative % Weight Retained	Cumulative % Weight Passing	% Finer
1.	10	84.04	9.89	9.89	90.11	90.11
2.	6.25	125.39	14.75	24.64	75.36	75.36
3.	4.75	63.97	7.53	32.16	67.84	67.84
4.	2	445.92	52.46	84.63	15.37	15.37
5.	1	19.21	2.26	86.89	13.11	13.11
6.	0.425	29.86	3.51	90.40	9.60	9.60
7.	0.15	9.53	1.12	91.52	8.48	8.48
8.	0.075	6.17	0.73	92.25	7.75	7.75
9.	0.04	65.57	7.71	99.96	0.04	0.04



(A High Impact Factor & UGC Approved Journal)

Website: <u>www.ijirset.com</u> Vol. 6, Issue 9, September 2017

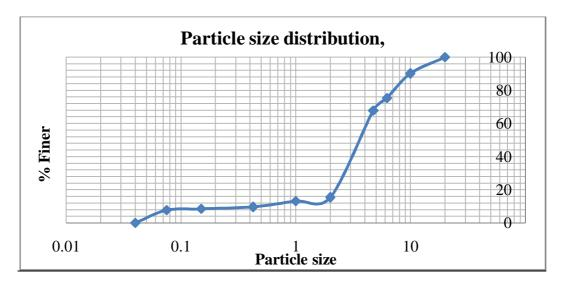


Figure 2: Particle Size Distribution Curve

	Table 5: Results of Particle Size Distribution				
S. No.	Property	Test Media (Fine Sand)			
1.	Coefficient of Uniformity (C _u) 1.31				
2.	2.Coefficient of Curvature (Cc)1.08				
3.	Mean Diameter (D ₅₀) mm	0.20			
4.	Effective Size (D ₁₀) mm	0.16			
5.	Fine Soil Fraction (75 µ)	0.10%			

4.1.2 STANDARD PROCTOR TEST

Standard proctor covers the determination of the relationship between the moisture content and density of soils. The standard proctor test was performed in accordance with IS 2720 (Part VII) on fine sand. In this test, a standard mould of 100 mm internal diameter and an effective height of 127.3 mm, with a capacity of 1000 ml are used. The mould had a detachable base plate and a removable collar of 50 mm height at its top. The soil was compacted in the mould in 3 equal layers; each layer was given 25 blows of 2.6 kg rammer falling through a height of 310 mm.

The result tabulated in table 6 and figure 3 shows that on increment of moisture content, dry density first decrease and then increase. In the curve dry density first decrease due to bulking of sand. After reaching maximum dry density on optimum moisture content, dry density decreases.



(A High Impact Factor & UGC Approved Journal) Website: <u>www.ijirset.com</u> Vol. 6, Issue 9, September 2017

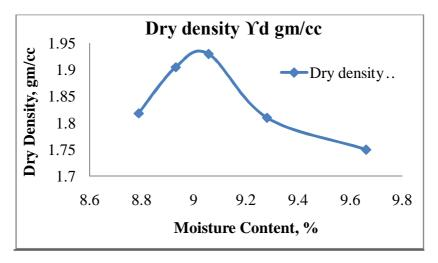


Figure 3: Dry Density v/s Moisture Content Curve

4.1.2.1 Comparative Study

A comparative study of variation of dry density and moisture content with jute fibre percentage has been made from the test results. The variation of moisture content graphs, showing on Y-axis corresponding jute fibre percentage 0.5%, 1%, 1.5% and 2% admixture have been shown figures 4.

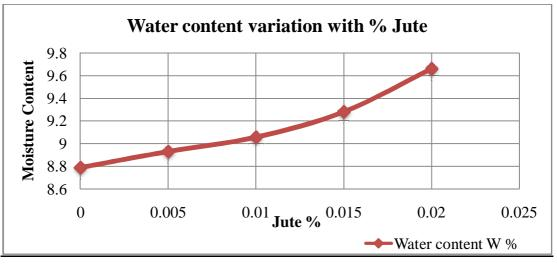


Figure 4: Moisture Content v/s Jute % Curve

Another comparative study of variation of dry density and moisture content with jute fibre percentage has been made from the test results. The variation of dry density graphs, showing on Y-axis corresponding jute fibre percentage 0.5%, 1%, 1.5% and 2% admixture have been shown figures 5.



(A High Impact Factor & UGC Approved Journal) Website: <u>www.ijirset.com</u>

Vol. 6, Issue 9, September 2017

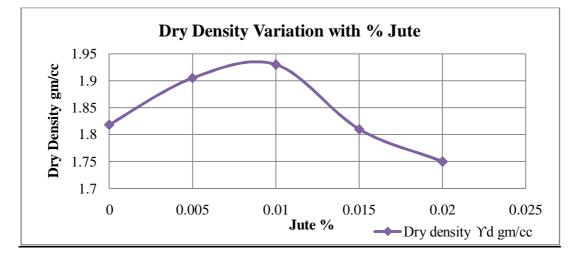


Figure 5: Dry Densityv/s Jute % Curve

Table 6: Properties of composite soil					
% Jute		0.50%	1%	1.50%	2%
Weight of empty mould(Wm) gms		2059	2059	2059	2059
Internal diameter of mould (d) cm	10	10	10	10	10
Height of mould (h) cm	13	13	13	13	13
Volume of mould (V)=($\pi/4$) d2h cc	1000	1000	1000	1000	1000
Weight of Base plate (Wb) gms	2065	2065	2065	2065	2065
Weight of empty mould + base plate (W') gms		4124	4124	4124	4124
Weight of mould + compacted soil + Base plate (W1)	6102	6198	6225	6100	6035
gms	0102	0170	0225	0100	0035
Weight of Compacted Soil (W1-W') gms		2074	2101	1976	1911
Weight of Container (X1) gms		20.19	20.19	20.19	20.19
Weight of Container + Wet Soil (X2) gms		85.3	85.7	85.9	85.56
Weight of Container + dry soil (X3) gms		79.96	80.26	80.32	80.05
Weight of dry soil (X3-X1) gms	59.4	59.77	60.07	60.13	59.86
Weight of water (X2-X3) gms	5.22	5.34	5.44	5.58	5.51
Water content W%=X2-X3/X3-X1	8.79	8.93	9.06	9.28	9.66
Dry density $\Upsilon d= \Upsilon_t / (1 + (W/100)) \text{ gm/cc}$	1.82	1.90	1.93	1.81	1.75

4.1.3 **Unconfined Compressive Strength Test**

After the compaction test the compressive strength of the sample is measured. Cylindrical specimen is compacted by static compaction in 3.8 cm diameter and 7.6 cm high mould. The inner surface of the mould is lubricated with mobile oil so as to extrude the sample from mould with minimum disturbance. The sample is placed inside the specimen mould in seven layers using spoon, leveled and gently compacted. Pressure pad will be inserted into the mould and the whole assembly will be statically compacted in loading frame to the desired density. The sample is to be kept under static load for not less than 10 minutes in order to account for any subsequent increase in height of sample due to swelling. The sample will then be removed from the mould with the help of sample extruder. Initial dimensions are measured.



(A High Impact Factor & UGC Approved Journal)

Website: <u>www.ijirset.com</u>

Vol. 6, Issue 9, September 2017

From UCS test conducted for the same sample, the strength of samples shows increasing tendency for some samples with the increment of jute percentage in the soil strength. The unconfined compressive strength in both the samples increases with the increase in percent of jute up to 1.5 %. The UCS decreases with further addition of jute. Considering results of the sample the maximum UCS obtserved the 3.62 as shown in table 7 and figure 6.

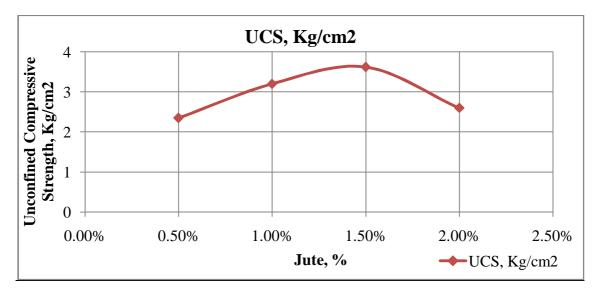


Figure 6: Unconfined Compressive Strength

Sr. No.	Jute, %	UCS, Kg/cm ²
1	0.50%	2.35
2	1%	3.2
3	1.50%	3.62
4	2%	2.6

V. CONCLUSIONS

In this investigation we have used jute fibre pieces in different proportions to study its effect on various geotechnical properties of fine sand of Western Rajasthan. The results of the testing program clearly show that the engineering properties of the fine sand improved considerably due to stabilizing with jute fibre. In the present investigation, as we are increasing the quantity of admixture of jute fibre pieces, the compressive strength increases. So we have stopped the further increment of admixture. Further study can be done by addition of more amount of admixture.

The jute reinforcement is found to be very much effective for stabilizing the soil, the changes observed in the soil after reinforcement is remarkable. Based on the observations and the results obtained, it can be concluded that the dry density increases with the increase of jute textile and maximum dry density was obtained at 1 % addition of Jute textile. The unconfined compressive strength increases with the increases of jute textile sup to 1.5%, whereas the maximum unconfined compressive strength was reported at 1.5% Jute textile content.



(A High Impact Factor & UGC Approved Journal)

Website: <u>www.ijirset.com</u>

Vol. 6, Issue 9, September 2017

REFERENCES

- [1] Abdullah, A. B. M. 2008. "Prospective innovative application of jute Geotextile", https://www.researchgate.net/publication/312606827.
- [2] AggarwalP, and Sharma B. 2010. "Application of jute fiber in the improvement of subgrade characteristics". In: Proc of intconf on adva in civ eng, Trabzon, Turkey; 27-30 September 2010.
- [3] Akbulut S, Arasan S, Kalkan E. 2007. "Modification of clayey soils using scrap tire rubber and synthetic fibers". App Clay Sci;38:23-32.
- [4] Azeem A, and Ati A. 1992. "Erosion and control techniques for slopes of banks and cuttings". In: Indgeotechco
 [5] Binici, H., Aksogan, O., and Shah, T., 2005. "Investigation of fiber reinforced mud brick as a building material". Azeem A, and Ati A. 1992. "Erosion and control techniques for slopes of banks and cuttings". In: Indgeotechconf, Calcutta;
- [6] J. of Construction Building Material; Vol. 19, pp 313-31
- T Sanyal, "Jute Geotextiles and their application in civil engineering", Springer Publications. [7]
- P. Aggarwal, and B. Sharma, "Application of Jute Fiber in the Improvement of Subgrade Characteristics". International Journal on [8] Transportation and Urban Development, 2011; 1(1), 56-58.
- Singh, H. P. and Bagra, M., "Improvement in CBR Value of Soil Reinforced with Jute Fiber". International Journal of Innovative [9] Research in Science, Engineering and Technology, 2013; Vol. 2, Issue 8, 3447-3452.
- [10] Chandra S., Viladkar, M.N. and Nagrrale P.P. 2008. "Mechanistic Apporoach for fibre reinforced flexible pavements" Journals of Transportation Engineering , Vol. 134, 15-23.
- [11] Islam M, Iwashita K., 2010. "Earthquake resistance of adobe reinforced by low cost traditional materials". Journal of Natural Disaster and Science, Vol. 32, pp 1-21.
- [12] Singh, H.P., "Strength and Stiffness of Soil Reinforced with Jute Geotextile Sheets", International Journal of Current Engineering and Technology ISSN 2277-4106
- [13] R. Karthika, A.K Raji, G. R. Amruthalekshmi, Anju K. Peter, M. Mohamed Sajeer; "Study of rut behaivour of coir reinforced black cotton soil using wheel tracking apparatus", Proceedings of Indian geotechnical conference, December