

International Journal of Innovative Research in Science, Engineering and Technology

An ISO 3297: 2007 Certified Organization

Volume 7, Special Issue 1, March 2018

6th National Conference on Frontiers in Communication and Signal Processing Systems (NCFCSPS '18)

13th-14th March 2018

Organized by

Department of ECE, Adhiyamaan College of Engineering, Hosur, Tamilnadu, India

Reduction of MTTR in Grid Casting Machine Heater Failures

C.Thanushree¹, R.Thentamilelakiya², D.Vedhashri³ and P.Manivannan⁴
UG Scholar, Department of ECE, Adhiyamaan College of Engineering, Hosur, TN, India^{1,2,3}
Associate Professor, Department of ECE, Adhiyamaan College of Engineering, Hosur, TN, India⁴

ABSTRACT: The project titled "REDUCTION OF MTTR IN GRID CASTING MACHINE HEATER FAILURES".In this project, the complex hardware circuitry used is replaced by PLC(Programmable Logic Controller) which is programmed to control the motor drive, mould, ladle operation and temperature .By this method, Power consumption can be reduced and Productivity will be increased. This project provides benefits of MTTR reduction, the reduction in no. of. heater failures, Cost reduction, Man power reduction, Fatigue to the workmen reduction.

KEYWORDS: Mean Time To Repair(MTTR), Programmable Logic Controller(PLC)

I.INTRODUCTION

In today's increasingly competitive world, it is important to constantly improve, be it a manufacturing or service industry. Here the process of MTTR is introduced. The PLC(Programmable Logic Controller) which is programmed to control the motor drive, mould, ladle, heater. It reduces power consumption and increases productivity. The thesis aims to analyze and give suggestions of improvements on the production and monitoring procedure of grid casting of Exide Battery Ltd, in order to improve the productivity. The term productivity can be used to examine efficiency and effectiveness. Increased productivity reduces the cost of work on the production unit or an increase in output and prevent waste. Efficiency, effectiveness and productivity can also be evaluated for performance, business in service sector. Productivity however, is broadly evaluated mostly through service volume, delivery processes and customer-perceived quality in services/ goods offered. In the context of the real world, productivity is mostly examined and evaluated with reference performance and resource utilization. Increased productivity reduces the cost of work on the production unit or an increase in output and prevent waste.

Copyright to IJIRSET <u>www.ijirset.com</u> 341



International Journal of Innovative Research in Science, Engineering and Technology

An ISO 3297: 2007 Certified Organization

Volume 7, Special Issue 1, March 2018

6th National Conference on Frontiers in Communication and Signal Processing Systems (NCFCSPS '18)

13th-14th March 2018

Organized by

Department of ECE, Adhiyamaan College of Engineering, Hosur, Tamilnadu, India

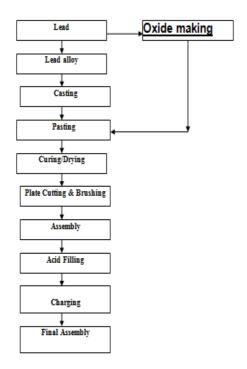


Fig 1: Process Flowchart

II.RELATEDWORK

DESCRIPTION OFLEAD ACID BATTERY

GRID CASTING

Grid production and parts casting involves like continuous casting, strip casting, etc. In these processes, lead bars are melted down and the molten lead is poured into molds or continuously cast into grids, strips or parts. The major source of lead exposure in this process is from lead fumes and lead oxide which can become easily airborne.

The grid is the skeleton of the plate. It is made of lead antimony alloy which is melted and poured into a mould. Pure lead is too soft and easily attacked by electrolyte; antimony is added to give stiffness and resistance to the action of electrolyte in the cell. Some manufactures cast two grids simultaneously in each mould the two plates being joined to each other along the bottom edge.

TRIMMING THE GRID

When the castings have cooled, they are removed from the moulds and passed to a trimming machine which trims off the casting gate and the rough edges. The grids are given a rigid inspection, those having shrunken or missing ribs or other defects being rejected. The grids are now ready for pasting.

APPLYING THE PASTE

After the oxides are mixed to a paste they are applied to the grids. U.S.L plates are pasted in a machine which applies the paste to the grid, subjecting it at the same time to a pressure which forces it thoroughly into the grid and packs it in a dense mass.



International Journal of Innovative Research in Science, Engineering and Technology

An ISO 3297: 2007 Certified Organization

Volume 7, Special Issue 1, March 2018

6th National Conference on Frontiers in Communication and Signal Processing Systems (NCFCSPS '18)

13th-14th March 2018

Organized by

Department of ECE, Adhiyamaan College of Engineering, Hosur, Tamilnadu, India

DRYING THE PASTE

When the forming process is complete, the plates are washed and dried, and are then ready for use in the battery. If the grids of two plates have been cast together, as is done by some manufacturers, these are now cut apart, and the lugs cut to the proper height. The next step is to roll, or press the negatives after they are removed from the forming bath so as to bring the negative paste, which has become roughened by gassing that occurred during the forming process, flush with the surface of the ribs of the grid. A sufficient amount of sulphate is left in the plate to bind together the active material. Powder and when dry would fall out of the grids like dry dust. It shows a formed plate ready to be burned to the strap.

ASSEMBLING THE PLATE

In this process, all the parts are assembled into a battery case and covered with the plastic moulds, plastic moulding plant. This step involves the formation of positive and negative plate's stacks, insertion of separators, inter cell connector and plate burning. In this step positive and negative plates are formed like groups which are strapped to a suitable rack, slipped together and separator is made up of non-conductive material such as paper, plastic or glass fiber.

During the burning operation each positive and negative plate tab is welded lead to produce an element and these are then welded to respective positive and negative post on the batteries case top. After keeping this element in the jar or case, sealing compound is applied to make the space leak proof between the battery jar and cover.

FORMING

The next process is to change the paste of oxides into the active materials which make a cell operative. This is called "forming". In some factories the plates are mounted in tanks, positive and negative plates alternating as in a cell. The positives are all connected together in one group and the negatives in another, current passed through just as in charging a battery. In other factories the positives and negatives are formed in separate tanks against "dummy" electrodes. The passing of current slowly changes the mixtures of lead oxide and lead sulphate, forming brown peroxide of lead (PbO_2), on the positive plate and gray spongy metallic lead on the negative. The formation by the current of lead peroxide and spongy lead on the positive and negative plates would take place if the composition of the two pastes were identical.

III. EXISTINGSYSTEM

The existing system in grid casting machine consists of huge components such as motor, heaters, thermocouple, temperature controller, solenoid valves, MCB, large number of control switches and push buttons which requires huge amount of wiring which is very complex to construct. These components are controlled individually by contractor, wiring and switches, etc. therefore, it takes time to identify any problems that arise within the system and thus reduces productivity and efficiency.



International Journal of Innovative Research in Science, Engineering and Technology

An ISO 3297: 2007 Certified Organization

Volume 7, Special Issue 1, March 2018

6th National Conference on Frontiers in Communication and Signal Processing Systems (NCFCSPS '18) 13th-14th March 2018

Organized by

Department of ECE, Adhiyamaan College of Engineering, Hosur, Tamilnadu, India

SCHEMATIC DIAGRAM OF EXISTING SYSTEM

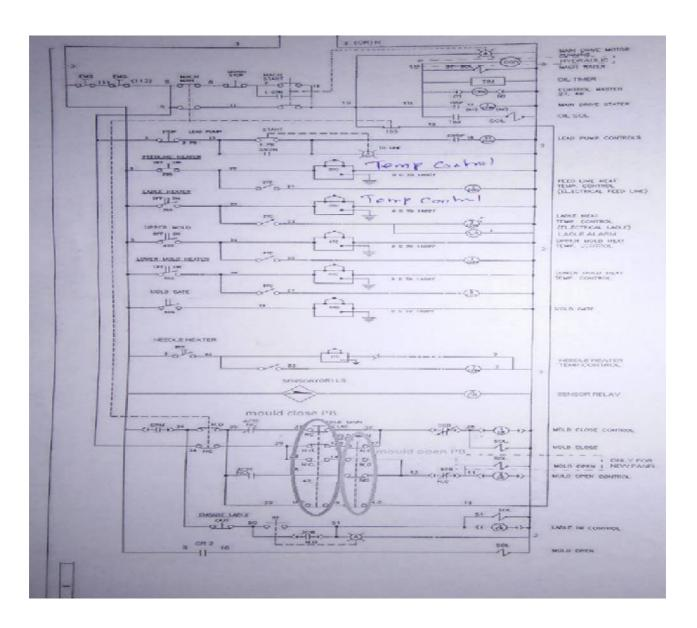


Fig 2: Schematic Diagram

Copyright to IJIRSET <u>www.ijirset.com</u> 344



International Journal of Innovative Research in Science, Engineering and Technology

An ISO 3297: 2007 Certified Organization

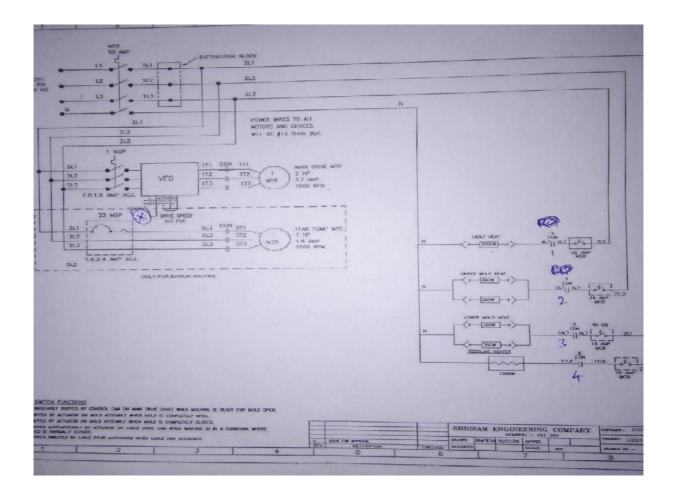
Volume 7, Special Issue 1, March 2018

6th National Conference on Frontiers in Communication and Signal Processing Systems (NCFCSPS '18)

13th-14th March 2018

Organized by

Department of ECE, Adhiyamaan College of Engineering, Hosur, Tamilnadu, India



EXPLANATION

In this existing system, the machine can be operated both in auto and manual conditions using auto switch and manual switch. In manual condition, motor runs until the start button is being pressed. Laddle does not engage during manual start. Mould open and close operations take place by the output of sensors provided. Mould opens only when sensor rays meet the main drive motor.

When auto switch is pressed, the machine runs continuously and mould open/close actions takes place based on sensors. Laddle engages by itself during auto condition. Based on the output of thermocouple and temperature controller output, the heater runs automatically.



International Journal of Innovative Research in Science, Engineering and Technology

An ISO 3297: 2007 Certified Organization

Volume 7, Special Issue 1, March 2018

6th National Conference on Frontiers in Communication and Signal Processing Systems (NCFCSPS '18)

13th-14th March 2018

Organized by

Department of ECE, Adhiyamaan College of Engineering, Hosur, Tamilnadu, India

IV.PROPOSED SYSTEM

PLCs are being used more and more as total solutions to a batch problem in these industries rather than just a tool. The PLC can be programmed to function as an energy management system for boiler control for maximum efficiency and safety. A PLC ensures that an equipment cannot be started unless all the permissive conditioned for safe start have been established. It also monitors the conditions necessary for safe running of the equipment and trip the equipment whenever any abnormality in the system is detected.







International Journal of Innovative Research in Science, Engineering and Technology

An ISO 3297: 2007 Certified Organization

Volume 7, Special Issue 1, March 2018

6th National Conference on Frontiers in Communication and Signal Processing Systems (NCFCSPS '18)

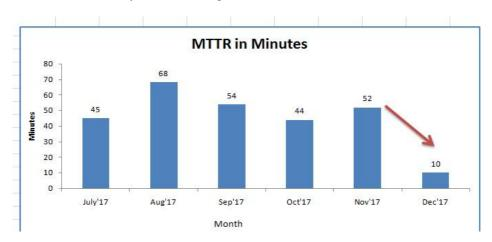
13th-14th March 2018

Organized by

Department of ECE, Adhiyamaan College of Engineering, Hosur, Tamilnadu, India

V.RESULT

The project is done successfully by reducing MTTR in grid casting machine heater failures. By doing this, the production rate is increased, consuming time is reduced, man power is highly reduced, high wiring is replaced by using PLC and defects are easily identified using HMI.



VI.CONCLUSION

In this project we have concluded that the heater failures in the grid casting machine has been reduced to a greater extent with the introduction of PLC which in turn reduces the time consumed to identify and rectify the faults and also increased productivity with reduced financial losses for the company. The interaction between humans and machines is made easier by the introduction of HMI which visually displays the failure occurred within the machine.

REFERENCES

- [1] V.Märgner,H.El-Abed,P.Meinlschmidt,F.Schlüter"Quality ControlofInvisibleDefectsintheLaminatingProcessusinga NewThermo graphic Online System"IEEE 2007.
- [2] Tae-KyunKima, HyunwooKima, WonjunHwanga, Josef Kittlerb "Component-basedLDA Face Description for Image Retrieval and MPEG-7Standardization" Feb 2005.
- [3] SindhuGhanta, Tanja KarpandSangwookLee, "WaveletDomain Detection of RustinSteelBridgeImages", IEEE 2011.
- [4] MarianaP. Bento, FatimaN.S.De Medeiros, Ialis C.DePaula Jr. and Geraldo L.B. Ramalho "Image Processing Techniques applied for Corrosion Damage Analysis" 20th Sep 1995.