

| e-ISSN: 2319-8753, p-ISSN: 2320-6710| <u>www.ijirset.com</u> | Impact Factor: 7.512|

|| Volume 9, Issue 7, July 2020 ||

A Review on Aspects of Behavior of CFRP Sheet Wrapping Reinforced Concrete Beams

Pravin Prakash Chate¹, Nagesh L. Shelke²

Research Scholar, Department of Civil Engineering, Dr. D.Y. Patil School of Engineering and Technology, Pune,

Maharashtra, India¹

Associate Professor, Department of Civil Engineering, Dr. D.Y. Patil School of Engineering and Technology,

Pune, Maharashtra, India²

ABSTRACT: It is common observation that structures are not able to give service as much as they are expected as per design due to rupture of the concrete and reinforcement caused by environmental factors or due to increase in applied load and many other causes. This paper studies the suitability of Carbon Fiber Reinforced Polymer (CFRP) sheets in strengthening of normal RC beam, Fly ash and GGBS used RC beam, and Fly ash used RC beam under flexure. An experimental result studies the Load-Deflection analysis and flexural strength of RC beam and CFRP rebounding of beams with CFRP sheets wrapping. Total 45 beam (150 X 150 X 700 mm) specimens of M-25 grade concrete were casted. To study the behavior of normal design of RC beam, Fly ash- GGBS used beams and Fly ash used beams. To study the behavior of normal design of RC beam, Fly ash- GGBS used beams and Fly ash used beams when strengthened with CFRP sheet Bottom wrapping and CFRP sheet wrapping to three sides of beam.

KEY WORDS: CFRP, Fly ash, GGBS.

I. INTRODUCTION

The structure, which is deficient in original design, can be retrofitted by strengthening of the structure. This strengthening can be achieved either by adding new lateral load resisting members or by strengthening the existing member. This is the most common and feasible alternative for seismic strengthening and a large number of techniques based on conventional strengthening methods, such as, RC jacketing, steel jacketing, as well as, based on advance materials such as FRP have been developed.

FRP system can effectively used for RC beam-column joint of building, bridge, etc. for retrofitting. Appropriately retrofitting of FRP composites significantly improved the lateral strength as well as ductility of the beam-column joint. Retrofitting with adhesive bonded FRP has been established around the world as an effective method applicable to mar types of concrete structural elements such as columns, beams, slabs and walls. Glass fiber, carbon fiber, aramid, ultra high molecular weight polyethylene, polypropylene, polyester and nylon this are the types of FRP. The change in properties of these fibers is due to the raw materials and the temperature at which the fiber is formed. In this research work CFRP sheet has used to strengthen structures such as column, beams, walls, slabs etc. The use of Carbon Fiber Reinforced Polymer (CFRP) sheet may classified as flexural strengthening, improving the ductility of compression members and shear strengthening.

In this experimental research work 45 reinforced concrete beams are casted using concrete of grade M25 grade. This research is mainly focus on CFRP sheets wrapping on the normal reinforced concrete beams and fly ash-GGBS used beams.

II. METHODOLOGY

The existing literature on use of CFRP as a retrofit material for strengthening of different structural components with special emphasis on fly ash-GGBS used concrete and fly ash used concrete beams was reviewed.

A mix design of M25 grade concrete will adopt to cast the beams in accordance with the IS: 10262-2009. First, the trial cubes will cast and then test after 28 days curing to determine their respective strength. From the results of compressive strength of cubes the final mix design will adopt.



| e-ISSN: 2319-8753, p-ISSN: 2320-6710| <u>www.ijirset.com</u> | Impact Factor: 7.512|

|| Volume 9, Issue 7, July 2020 ||

A total of 45 Reinforced beams will cast with final mix proportion. Out of 45 beams 15 beams are without CFRP sheets, 15 beams are CFRP wrapping CFRP wrapping on 3 sides of beam and 15 beams are bottom CFRP wrapping. All beams will test for flexural loading.

Experimental program will carried out in two phases. First phase of experiment will to determine the compressive strength of the cubes for trial concrete mixes, and the second phase of experiment will to determine the flexural strength of control beams and then check the enhanced strength of the beam after strengthening them with varying CFRP.

Sr. No.	GGBS (%)	Fly ash (%)	Cement (%)
1	00	00	100
2	15	15	70
3	30	30	40

Table-I: Replacement Levels for GGBS-Fly ash Used Concrete

Table-II: Replacement Levels for Fly ash Used Concrete

Sr. No.	Fly ash (%)	Cement (%)
1	00	100
2	15	85
3	30	70

III. EXPERIMENTAL WORK

A. Material Used

- i. Fly ash: Fly ash from Parli Vaijnath thermal power station has been used as partial replacement material for cement. Fly ash is fine material and possesses good pozzolanic property. The use of fly ash reduces availability of free limes and permeability thus results in corrosion prevention. When fly ash is used as part of cementitious material, quantum of heat liberated is low and staggers through pozzolanic reactions and thus reduces micro-cracking and improves soundness of concrete mass
- ii. Ground Granulated Blast Furnace Slag (GGBS): GGBS is obtained from Vaijnath Traders, Ambajogai. It is a by-product from the blast-furnaces used to make iron. GGBS has also been used as partial replacement to the cement.
- iii. Epoxy Resin: It is obtained from Vaijnath Traders, Ambajogai. Araldite Epoxy and Hardener were used for fill the minor cracks of the beam specimen and also used for strengthening scheme of an experimental work.



| e-ISSN: 2319-8753, p-ISSN: 2320-6710| <u>www.ijirset.com</u> | Impact Factor: 7.512|

|| Volume 9, Issue 7, July 2020 ||

1	Viscosity	500-800
2	Colour	Transparent
3	Curing Time	60-80 min
4	Elongation	1% - 8.5%
5	Application	Bonding old to new concrete civil application

Table-III: Properties of Epoxy Resin

- iv. Carbon Fiber Reinforced Polymer (CFRP) Sheet: CFRP sheets obtained from Harshada Composite Solutions LLP, Nashik. Carbon FRP is electrically conductive and, therefore might give galvanic corrosion in direct contact with steel. Carbon fibers have a high modulus of elasticity, 200-800 GPA. The ultimate elongation is 0.3-2.5 % where the lower elongation corresponds to the higher stiffness and vice versa. Carbon fibers do not absorb water and are resistant to many chemical solutions.
- v. Steel: Steel is obtained from Vaijnath Traders, Ambajogai. Steel reinforcement is confirming to IS: 432-1982. Minimum Carbon content in steel is 0.3% and Yield strength of steel is 500Mpa.

B. Experimental Set Up

i. Concrete Mix Design: Concrete Mix Design for M-25 Grade of Concrete is designed by using IS 10262-2019 Code Method.

Cement	Fine Aggregate	Coarse Aggregate	Water
372.00 kg/m ³	703.52 kg/m ³	1251.41 kg/m ³	186.00 kg/m ³
1.00	1.89	3.36	0.50

Table- IV: Mix proportion for M25 grade of concrete

ii. Compressive strength test for selected concrete mix design:-There are 6 cubes of size 150mm x 150mm x 150mm casted in standard moulds and cured for 28 days. After 28 days curing these cubes are tested on Compressive Testing Machine and failure load was recorded. The test results are satisfying the targeted strength, so the selected concrete mix proportion is adopted for all specimens.

Sr. No.	Mix Proportion	Compressive strength (7 Days) N/mm ²	Average Compressive strength (7 Days) N/mm ²	Compressive strength (28 Days) N/mm ²	Average Compressive strength (28 Days) N/mm ²
		18.67		29.77	
1	1:1.89:3.36	19.11	18.81	30.66	30.36
		18.67		30.66	

Table- V: Test result for compressive strength of concrete cubes.

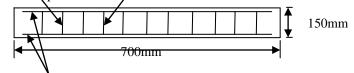


| e-ISSN: 2319-8753, p-ISSN: 2320-6710| <u>www.ijirset.com</u> | Impact Factor: 7.512|

|| Volume 9, Issue 7, July 2020 ||

iii. Beam specimen preparation: An experimental work was conducted to investigate the behavior of CFRP (Carbon Fiber Reinforced Polymer) wrapping reinforced concrete beams. Total 45 reinforced concrete beams were casted that were reinforced with minimum conventional longitudinal and transverse steel as per the IS 456: 2016 provision. The beam specimens consisted of size 150mm x 150mm x 700mm.

6 mm dia. Stirrups @ 100 mm centre to centre



8 mm dia. Top and bottom bars

Fig. 1. Longitudinal section of beam

IV. RESULTS & DISCUSIONS

The beams are tested near their failure strength. The CFRP wrapped beams were tested for their ultimate strength. Normal RC beam, Fly ash used RC beam and Fly ash- GGBS used beams are tested up to failure. The load deflection data obtained from experimental tests are shown in following tables.

Table- VI: Test results for load - deflection analysis of normal RC beams

Sr.		Normal Failure Condition			Ultimate Failure Condition			
Sr. No.	Mix Proportion	Load	Deflection	Average	Load	Deflection	Average	
110.		(KN)	(mm)	Load (KN)	(KN)	(mm)	Load (KN)	
	Normal	reinford	ed concrete	beams withou	t CFRP	wrapping		
01	1:1.89:3.36	54.60	4.90		66.90	6.30		
02	1:1.89:3.36	55.10	4.34	54.03	67.20	6.63	66.63	
03	1:1.89:3.36	51.40	3.85		65.80	5.29		
	Normal re	inforced	concrete bea	ams with Bott	tom CFF	RP wrapping		
04	1:1.89:3.36	49.90	3.90		68.60	6.47		
05	1:1.89:3.36	55.60	5.34	54.43	72.20	7.25	70.06	
06	1:1.89:3.36	57.80	5.29		69.40	6.90		
	Normal reinforced concrete beams with CFRP wrapping to three sides of beam							
07	1:1.89:3.36	57.40	5.33		71.80	6.90		
08	1:1.89:3.36	55.80	4.81	57.23	68.50	6.47	70.77	
09	1:1.89:3.36	58.50	5.47]	72.00	7.16		

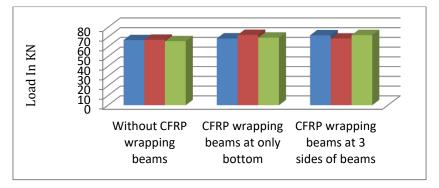


Fig. 2. Load Carrying by Normal reinforced concrete beams



| e-ISSN: 2319-8753, p-ISSN: 2320-6710| <u>www.ijirset.com</u> | Impact Factor: 7.512|

|| Volume 9, Issue 7, July 2020 ||

Table- VII: Test results for load - deflection analysis of Fly ash and GGBS using RC beams

(Cement replaced with 15% fly ash and 15% GGBS)

Sr.		Normal Failure Condition			Ultimate Failure Condition			
No.	Mix Proportion	Load	Deflection	Average	Load	Deflection	Average	
140.		(KN)	(mm)	Load (KN)	(KN)	(mm)	Load (KN)	
	Fly a	sh and GGB	S used RC bea	ms without C	FRP wr	apping		
01	1:1.89:3.36	53.20	3.91		69.50	6.42		
02	1:1.89:3.36	53.90	4.15	54.77	67.00	6.18	68.87	
03	1:1.89:3.36	57.20	5.33		70.10	6.77		
	Fly ash	and GGBS u	used RC beams	s with Bottom	CFRP v	wrapping		
04	1:1.89:3.36	55.90	4.58		69.40	6.35		
05	1:1.89:3.36	54.30	3.72	55.70	71.20	6.32	69.20	
06	1:1.89:3.36	56.90	4.42		67.00	6.81		
	Fly ash and GGBS used RC beams with CFRP wrapping to three sides of beam							
07	1:1.89:3.36	59.70	4.27		71.20	6.67		
08	1:1.89:3.36	54.40	3.98	55.33	69.50	6.24	71.67	
09	1:1.89:3.36	51.90	4.03		74.30	5.93		

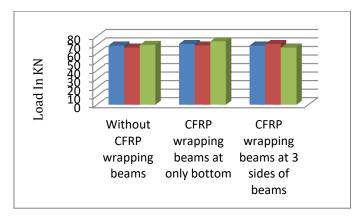


Fig. 3. Load Carrying by Fly ash and GGBS using RC beams

(Cement replaced with 15% fly ash and 15% GGBS).

Table- VIII: Test results for load - deflection analysis of Fly ash and GGBS using RC beams

(Cement replaced with 30% fly ash and 30% GGBS)

Sr.		Normal Failure Condition			Ultimate Failure Condition				
No.	Mix Proportion	Load	Deflection	Average	Load	Deflection	Average		
140.		(KN)	(mm)	Load (KN)	(KN)	(mm)	Load (KN)		
	Fly ash and GGBS used RC beams without CFRP wrapping								
01	1:1.89:3.36	47.90	3.86		60.90	5.49			
02	1:1.89:3.36	49.00	3.90	49.17	65.30	6.04	62.00		
03	1:1.89:3.36	50.60	4.32		61.00	5.87			
	Fly ash an	d GGBS	used RC bea	ams with Bott	tom CFI	RP wrapping			
04	1:1.89:3.36	50.10	3.65		65.30	6.31			
05	1:1.89:3.36	48.40	3.49	49.94	62.80	6.00	63.77		
06	1:1.89:3.36	51.30	4.15		63.20	6.05			
	Fly ash and GGBS used RC beams with CFRP wrapping to three sides of beam								
07	1:1.89:3.36	49.70	3.75		65.90	6.17			
08	1:1.89:3.36	48.60	3.37	49.37	61.80	5.81	64.37		
09	1:1.89:3.36	49.80	3.52		65.40	5.94			



| e-ISSN: 2319-8753, p-ISSN: 2320-6710| <u>www.ijirset.com</u> | Impact Factor: 7.512|

|| Volume 9, Issue 7, July 2020 ||

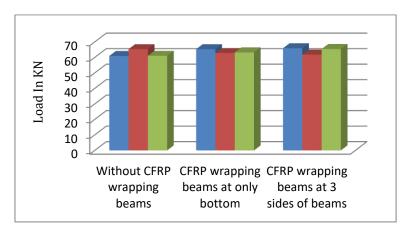


Fig. 4. Load Carrying by Fly ash and GGBS used RC beams

(Cement replaced with 30% fly ash and 30% GGBS).

Table- IX: Test results for load - deflection analysis of Fly ash used RC beams

(Cement replaced with 15% fly ash)

Sr.		Nor	Normal Failure Condition			Ultimate Failure Condition		
No.	Mix Proportion	Load	Deflection	Average	Load	Deflection	Average	
110.		(KN)	(mm)	Load (KN)	(KN)	(mm)	Load (KN)	
	Fly	y ash us	ed RC beams	without CFF	RP wrap	ping		
01	1:1.89:3.36	51.70	3.50		69.60	4.84		
02	1:1.89:3.36	57.90	4.86	54.60	70.50	6.58	70.36	
03	1:1.89:3.36	54.20	3.85		71.00	6.30		
	Fly a	sh used	RC beams w	vith Bottom C	FRP wr	apping		
04	1:1.89:3.36	52.40	4.10		66.80	5.29		
05	1:1.89:3.36	54.80	4.34	54.33	63.20	6.81	64.97	
06	1:1.89:3.36	55.80	5.00		64.90	7.00		
	Fly ash used RC beams with CFRP wrapping to three sides of beam							
07	1:1.89:3.36	55.70	4.33		77.50	6.95		
08	1:1.89:3.36	58.30	4.81	57.09	75.40	6.82	76.97	
09	1:1.89:3.36	59.70	5.47		78.00	7.21		

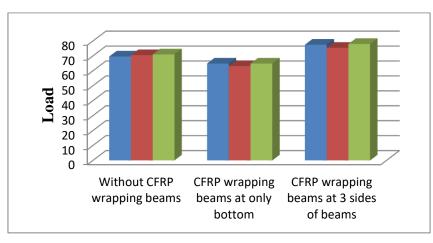


Fig. 5.Load Carrying by Fly ash used RC beams

(Cement replaced with 15% fly ash)



| e-ISSN: 2319-8753, p-ISSN: 2320-6710| <u>www.ijirset.com</u> | Impact Factor: 7.512|

|| Volume 9, Issue 7, July 2020 ||

Table- X: Test results for load - deflection analysis of Fly ash used RC beams

(Cement replaced with 30% fly ash)

Sr.		Normal Failure Condition			Ultimate Failure Condition			
No.	Mix Proportion	Load	Deflection	Average	Load	Deflection	Average	
140.		(KN)	(mm)	Load (KN)	(KN)	(mm)	Load (KN)	
	Fly	y ash use	ed RC beams	without CFI	RP wrap	ping		
01	1:1.89:3.36	54.70	4.02		65.40	5.32		
02	1:1.89:3.36	54.00	3.80	54.16	67.80	6.91	66.17	
03	1:1.89:3.36	53.80	4.20		65.30	6.67		
	Fly a	sh used	RC beams w	vith Bottom C	FRP wr	apping		
04	1:1.89:3.36	51.90	3.50		64.10	6.05		
05	1:1.89:3.36	54.30	4.40	54.07	65.20	5.94	64.10	
06	1:1.89:3.36	56.00	3.85		63.00	5.87		
	Fly ash used RC beams with CFRP wrapping to three sides of beam							
07	1:1.89:3.36	52.80	4.60		63.40	5.94		
08	1:1.89:3.36	56.90	4.28	53.53	72.10	6.24	68.67	
09	1:1.89:3.36	50.90	3.88		70.50	6.49		

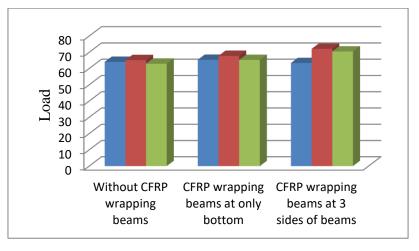


Fig. 6.Load Carrying by Fly ash used RC beams (Cement replaced with 30% fly ash)

The beam specimens are tested up to normal failure. The load (normal failure load) is noted when normal crack develops in the beam specimens. Then CFRP sheet is wrapped on the beam at the bottom and 3 sides of the beam excluding top side. After 3 days curing the beam specimen is tested up to failure and the ultimate load is noted. The normal failure load, ultimate load and deflection are given in the above tables VI, VII, VII, IX and X.

V. CONCLUSION

- 1. The ultimate load carrying capacity of normal RC beams with bottom CFRP wrapping is 5.15% greater than normal RC beams without CFRP wrapping and the deflection is also more. This shows that the beam strengthen with CFRP wrapping gives more strength to the beams.
- 2. The ultimate load carrying capacity of normal RC beams with CFRP wrapping at 3 sides of the beam is 6.21% greater than normal RC beams without CFRP wrapping and the deflection is also more. This shows that the beam strengthen with CFRP wrapping gives more strength to the beams.
- 3. CFRP wrapping to 3 sides of the beam takes more load than bottom CFRP wrapping and without CFRP wrapping.
- 4. Deflection of CFRP sheet wrapping beams is more than beams without wrapping.
- 5. The ultimate load carrying capacity of 15% fly ash of cement and 15% GGBS of cement used RC beams with bottom CFRP wrapping is 0.48% greater than 15% fly ash of cement and 15% GGBS of cement used RC beams without CFRP wrapping and the deflection is also more.



| e-ISSN: 2319-8753, p-ISSN: 2320-6710| <u>www.ijirset.com</u> | Impact Factor: 7.512|

|| Volume 9, Issue 7, July 2020 ||

- 6. The ultimate load carrying capacity of 15% fly ash of cement and 15% GGBS of cement used RC beams with CFRP wrapping at 3 sides of the beam is 4.07% greater than normal RC beams without CFRP wrapping, but the deflection is less.
- 7. The ultimate load carrying capacity of 30% fly ash of cement and 30% GGBS of cement used RC beams with bottom CFRP wrapping is 2.85% greater than 30% fly ash of cement and 30% GGBS of cement used RC beams without CFRP wrapping and the deflection is also more.
- 8. The ultimate load carrying capacity of 30% fly ash of cement and 30% GGBS of cement used RC beams with CFRP wrapping at 3 sides of the beam is 3.82% greater than 30% fly ash of cement and 30% GGBS of cement used RC beams without CFRP wrapping, but the deflection is less.
- 9. GGBS-fly ash used beams (Cement replaced with 30% fly ash and 30% GGBS) has less load carrying capacity as compared to normal reinforced concrete beams and GGBS-fly ash used beams (Cement replaced with 15% fly ash and 15% GGBS).
- 10. The ultimate load carrying capacity of 15% fly ash used RC beams with CFRP wrapping at 3 sides of the beam is 9.40% greater than 15% fly ash used RC beams without CFRP wrapping and the deflection is also more.
- 11. The ultimate load carrying capacity of 15% fly ash used RC beams with bottom CFRP wrapping is 9.23% lesser than 15% fly ash used RC beams without CFRP wrapping but the deflection is more.
- 12. The ultimate load carrying capacity of 30% fly ash used RC beams with CFRP wrapping at 3 sides of the beam is 3.78% greater than 30% fly ash used RC beams without CFRP wrapping but the deflection is also less.
- 13. The ultimate load carrying capacity of 30% fly ash used RC beams with bottom CFRP wrapping is 3.13% lesser than 30% fly ash used RC beams without CFRP wrapping and the deflection is also less.
- 14. CFRP wrapping to 3 sides of the beam takes more load than bottom CFRP wrapping and without CFRP wrapping in the fly ash used beams.

REFERENCES

- 1. Sergio F. Breña, Regan M. Bramblett, Michaël A. Benouaich, Sharon L. Wood, and Michael E. Kreger, "Use of Carbon Fiber Reinforced Polymer Composites to Increase the Flexural Capacity of Reinforced Concrete Beams" research report Preliminary Review Copy, April 2001.
- Norazman Mohamad Nor, Mohd Hanif Ahmad Boestamam, Mohammed Alias Yusof, "Carbon Fiber Reinforced Polymer (CFRP) as Reinforcement for Concrete Beam", (ISSN 2250-2459, ISO 9001:2008 Certified Journal, Volume 3, Issue 2, February 2013).
- 3. Sajjad Roudsari, Sameer Hamoush, Sayed Soleimani, Taher Abu-Lebdeh and Mona HaghighiFar, "Analytical Study of Reinforced Concrete Beams Strengthened by FRP Bars Subjected to Impact Loading Conditions", American Journal of Engineering and Applied Sciences 2018.
- 4. A.P. Michael, H.R. Hamilton III, and M.H. Ansley, "Concrete Confinement Using Carbon Fiber Reinforced Polymer Grid", research gate publication, January 2005.
- 5. Piekarczyk, J.; Piekarczyk, W.; Blazewicz, S. "Compression strength of concrete cylinders reinforced with carbon fiber laminate", Constr. Build. Mater. 2011, 25, 2365–2369.
- 6. Siddika, A.; Mamun, M.A.A.; Alyousef, R.; Amran, Y.H.M. "Strengthening of reinforced concrete beams by using fiber-reinforced polymer composites: A review". J. Build. Eng. 2019, 25, 100798.
- 7. Andrés Juan-Valdés, Desirée Rodriguez-Robles, Julia García-González, Manuel Ignacio Guerra-Romero 1 and Julia Ma Moran-del Pozo, "Influence of the use of External Carbon Fiber Reinforcement on the Flexural Behavior of Prismatic Concrete Test Specimens. An application for repairing of deteriorated agricultural structures", www.mdpi.com/journal/materials, Materials 2019.
- 8. Chris G. Karayannis, Parthena-Maria K. Kosmidou and Constantin E. Chalioris, "Reinforced Concrete Beams with Carbon-Fiber-Reinforced Polymer Bars—Experimental Study" <u>www.mdpi.com/journal/fibers 2018</u>.
- 9. Navya H A, Dr. Nayana N. Patil, "Experimental Studies on Behavior of Carbon Fiber Reinforced Concrete" International Journal of Civil Engineering and Technology (IJCIET) Volume 9, Issue 7, July 2018, pp. 1461–1469, Article ID: IJCIET_09_07_155.
- 10. Pankaj Thakur, Khushpreet Singh, "A Review: Effect of Carbon Fiber On Different Mixes Of Concrete", International Research Journal of Engineering and Technology (IRJET) Volume: 05 Issue: 03-Mar-2018.
- 11. Faikha V.P., Nandhu Ramesh, Shilpa S., "Sulthan Nassar, Adila Abdulla Kunju, Flexural Strengthening of Steel Beams using CFRP Sheets", International Research Journal of Engineering and Technology (IRJET) Volume: 06 Issue: 05-May-2019.
- Mr. Prashant P. Rangari, Ms. Deepa P. Telang, "Strengthening of Reinforced Concrete Beams Using Fiber Reinforced Polymer Composites", International Research Journal of Engineering and Technology (IRJET) Volume: 06 Issue: 04-April-2019.



| e-ISSN: 2319-8753, p-ISSN: 2320-6710| <u>www.ijirset.com</u> | Impact Factor: 7.512|

|| Volume 9, Issue 7, July 2020 ||

- 13. Santosh Kumar Karri1, G.V.Rama Rao, P.Markandeya Raju, "Strength and Durability Studies on GGBS Concrete", SSRG International Journal of Civil Engineering (SSRG-IJCE) volume 2 Issue 10 October 2015.
- 14. Tanveer Asif Zerdi, Shaik Mohammed Athar, Shaik Abdul Mujeeb, Mohd Haroon, Tazeem-ul-haq Zerdi, "Suitability & Performance of Concrete With The Addition of GGBS As Partial Replacement of Cement", Indian Journal of Research, Volume: 05 Issue: 05-May-2016.
- 15. Malaviya Rahul, Mangrola Rohit, Zinzala Mayur, Patel Anand, Radadiya Akash, Prof. Kuldeepshinh Jadeja, "Fiber Reinforced Polymer Sheet Work In Concrete Beam", International Research Journal of Engineering and Technology (IRJET) Volume: 06 Issue: 04-April-2019.
- 16. www.google.co.in
- 17. M.S.Shetty, "Concrete Technology (Theory and Practice)" S. Chand Publication book.
- 18. IS: 12269-1987 Specification for 53 grade Ordinary Portland Cement, Bureau of Indian Standards, New Delhi-110002.
- 19. IS: 383-2016 Specification for Coarse and Fine aggregates from natural sources for concrete, Bureau of Indian Standards, New Delhi-110002.
- 20. IS: 456-2016 Specification for Plain and Reinforced concrete code of practice, Bureau of Indian Standards, New Delhi-110002.
- 21. IS: 10262-2019 Recommended Guidelines for Concrete Mix Design, Bureau of Indian Standards, New Delhi-110002.