

e-ISSN: 2319-8753 | p-ISSN: 2320-6710

DIA

International Journal of Innovative Research in SCIENCE | ENGINEERING | TECHNOLOGY

INTERNATIONAL JOURNAL OF INNOVATIVE RESEARCH

IN SCIENCE | ENGINEERING | TECHNOLOGY

Volume 9, Issue 11, November 2020

INTERNATIONAL STANDARD SERIAL NUMBER INDIA

Impact Factor: 7.512

9940 572 462

6381 907 438

 \bigcirc

🖂 ijirset@gmail.com





| e-ISSN: 2319-8753, p-ISSN: 2320-6710| <u>www.ijirset.com</u> | Impact Factor: 7.512|

|| Volume 9, Issue 11, November 2020 ||

Project Planning for Installation and Commissioning of Odorization Unit for CGD Projects

Pritesh V. Kambli¹, D.K. Shinde²,

P.G. Student, Department of Production Engineering, Veermata Jijabai Technological Institute, Maharashtra, India¹

Associate Professor, Department of Production Engineering, Veermata Jijabai Technological Institute,

Maharashtra, India²

ABSTRACT:Oil and gas (O&G) industry contributes to the economic as one of the most important sectors by taking into advantages as being the most demanding, challenging and exciting engineering and technological advances which interests the engineers at large. As the O&G industry has become financially attractive yet risky to be implemented, it is important to investigate the effective way of managing the O&G projects. Hence, this project is emerged with the aim of reviewing the project management in O&G industry by determining the O&G execution phase as well as examining the O&G project execution, a systematic for project management is developed with the aim to improve the decision making process and overall project execution, where typically, the systematic project management consist of five main phases, such as appraisal, selection and definition, which are both associated with planning phase, execution and first year operation which are associated with five control phase has been studied. Once project scope is determined and work breakdown structure (WBS) is created, the next step is to create delivery timeline. For each of the deliverable work item identified in the work breakdown structure (WBS), project planner needs to identify list of activities need to perform. The project schedule should reflect all the work associated with delivering the project on time. Without a full and complete schedule, the project manager will be unable to communicate the complete effort, in terms of cost and resources, necessary to deliver the project.

KEYWORDS: Project Planning, project management, odorization system, Work Breakdown Structure.

I. INTRODUCTION

A project is generally initiated by a perceived need in an organization. Being a one-off undertaking, it will have a start and an end, constraints of budgets, time and resources and involves a purpose-built team. Project teams are made up of many different team members, for example, end users/customers (of a product or service), a project leader, business analysts, trainers, the project sponsor, and other stakeholders.

Project management is the discipline of managing all the different resources and aspects of the project in such a way that the resources will deliver all the output that is required to complete the project within the defined scope, time, and cost constraints. These are agreed upon in the project initiation stage and by the time the project begins all stakeholders and team members will have a clear understanding and acceptance of the process, methodology and expected outcomes. A good project manager utilizes a formal process that can be audited and used as a blueprint for the project, and this is achieved by employing a project management methodology.

II. WORK BREAKDOWN STRUCTURE

Division of labor is a management approach based on the breaking up of a process into a series of small tasks so that each task can be assigned to a different worker. Division of labor narrows the scope of work each worker has to learn enabling workers to learn new jobs quickly and providing an environment where each worker can be equipped with special tools and techniques required to do hisjob.

Some advantages of division of labor and specialization are:



| e-ISSN: 2319-8753, p-ISSN: 2320-6710| <u>www.ijirset.com</u> | Impact Factor: 7.512|

|| Volume 9, Issue 11, November 2020 ||

- The fast development of a high degree of skill(specialization)
- Thesavingofset-uptimerequiredtochangefromonetypeofworktoanother
- The use of special-purpose, usually very efficient, machines, tools, and techniques developed for specifictasks.

These benefits do not come for free. Division of labor requires integration of the outputs produced by the different workers into the final product. Thus, some of the efficiency gained by specialization is lost to the additional effort of integration managementrequired.

A common way to achieve integration is by a proper organizational structure, a structure that defines roles and responsibilities of each person as well as the inputs required, and the tools and techniques used to produce that person's outputs.

III. WBS DEVELOPMENT

A project work breakdown structure (WBS) is a deliverable or product-oriented grouping of project work elements shown in graphical display to organize and subdivide the total work scope of a project. The WBS is a particularly important project tool. Considerable thought and planning should be given to its development and implementation so that subsequent changes are minimized. Major revisions to a WBS require both substantial effort and resources, due to its application to a wide array of project activities. Project WBSs, which are driven by the scope of a project, should not be confused with other uses of WBS-like systems.

A WBS is the cornerstone of effective project planning, execution, controlling, stat using, and reporting. All the work contained within the WBS is to be identified, estimated, scheduled, and budgeted. The WBS is the structure and code that integrates and relates all project work (scope, schedule, and cost). Therefore, the WBS contains the project's scope baseline necessary to achieve the technical objectives of the work described. The WBS is used as a management tool throughout the life cycle of a project to identify, assign, and track its total work scope. When initial project funding is received, the Project Director (PD) develops a WBS that identifies necessary funds according to the schedule and needs of the tasks in the WBS elements. The WBS is generally a multi-level framework that organizes and graphically displays elements representing work to be accomplished in logical relationships. The PD is to structure the project work into WBS elements (work packages) that are:

Definable—can be described and easily understood by project participants. Manageable—a meaningful unit of work where specific responsibility and authority can be assigned to a responsible individual.

Estimate able duration can be estimated in time required to complete, and cost can be estimated in resources required to complete.

Independent—minimum interface with or dependence on other ongoing elements (i.e., assignable to a single control account, and clearly distinguishable from other work packages).

Integratable—integrates with other project work elements and with higher level cost estimates and schedules to include the entire project.

Measurable—can be used to measure progress; has start and completion dates and measurable interim milestones.

Adaptable—sufficiently flexible so the addition/elimination of work scope can be readily accommodated in the WBS framework.

The following Table 1 is used for WBS preparation of the project plans:

ID	TASK NAME
1	PRELIMINARIES
2	ISSUE OF LOI FROM CLIENT
3	PO TO ODORANT SYSTEM SUPPLIER
4	SITE SURVEY AND PLOT PLAN
5	DESIGN AND DRAWING
6	PREPARATION OF DESIGN AND DRAWINGS
7	SUBMISSION OF PROJECT DELIVERABLES CLIENT
8	RECEIPT OF APPROVALS FOE THE ABOVE

Table 1: Work Breakdown Structure



| e-ISSN: 2319-8753, p-ISSN: 2320-6710| <u>www.ijirset.com</u> | Impact Factor: 7.512|

|| Volume 9, Issue 11, November 2020 ||

9	HAZOP STUDY AND ANALYSIS
10	PRE- FABRICATION & FABRICATION OF SYSTEM
11	MATERIAL PROCUREMENT
12	MATERIAL RECIEPT
13	FABRICATION OF SKID
14	FABRICATION OF SS TANK
15	FABRICATION OF SKID TUBING
16	FABRICATION TRAYS
17	NDT TEST
18	BLASTING AND PAINTING OF SKID
19	ASSY. OF TANK OF SKID
20	ASSY. OF PIPING ON SKID
21	FIXING OF VALVES AND PUMPS ON SKID
22	INSPECTION AND TESTING OF SKID SYSTEM (FAT)
23	PACKING OF SYSTEM
24	HANDOVER THE EQUIPMENT TO SHIPPING AGENCY
25	DELIVERY OF SYSTEM AT MUMBAI NAVASHEVA PORT
26	CUSTOM CLEARANCE, INSURANCE
27	RECIEPT/DEY. OF SYSTEM TO OUR SHOP
28	TRANSPORTATION OF FABRICATED MATERIAL
29	SKID AND OFF SKID MATERIAL SHIFTING TO SITE
30	INSTALLATION AND COMMISSIONING
31	SITE MOBILIZATION
32	SITE SURVEY AND MEETING
33	MARKING THE AREA FOR FOUNDATION
34	EXCAVATION OF ABOVE
35	STEEL WORK AND CASTING OF FOUNDATION BED
36	CURING OF FOUNDATION
37	PREASSEMBLY OF SKID WITH ITS COMPONENTS
38	MARKING/ROUTE OF OFF SKID TUBING
39	ERECTION /LAYING OF TUBING AND SUPPORTS
40	ERRECTION OF THE SKID SYSTEM ON FOUNDATION
41	LAYING OF INSTRUMENTS AND POWER CABLES
42	FIXING ALL ITEMS TO SYSTEM
43	PRE-COMMISSIONING
44	COMMISSIONING OF ODORIZATION SYSTEM
45	ODORANT FILLING



| e-ISSN: 2319-8753, p-ISSN: 2320-6710| <u>www.ijirset.com</u> | Impact Factor: 7.512|

|| Volume 9, Issue 11, November 2020 ||

46	TRAINING TO CLIENT
47	CLEANING THE AREA
48	HANDOVER TO CLIENT
49	SPARES LIST AND REQUIRED SPARES

IV. METHODOLOGY

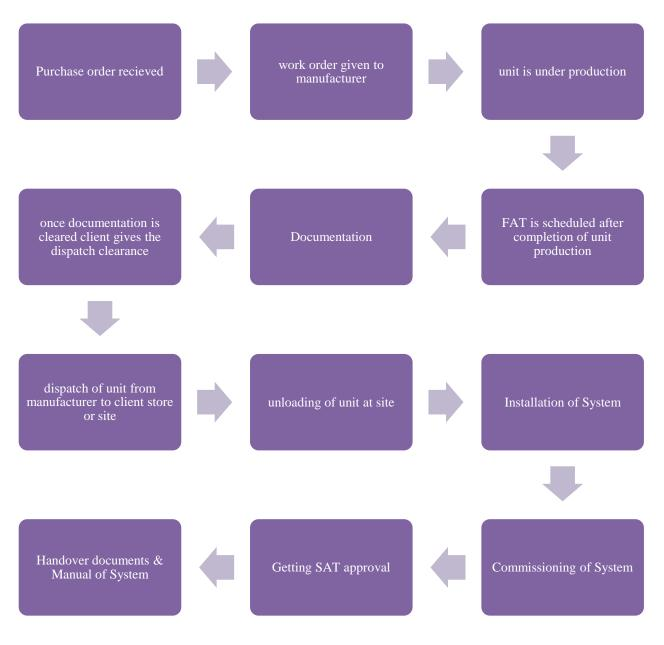


Fig 1: Methodology



| e-ISSN: 2319-8753, p-ISSN: 2320-6710| <u>www.ijirset.com</u> | Impact Factor: 7.512|

|| Volume 9, Issue 11, November 2020 ||

V. PROJECT PLANNING

The Planning Process Group consists of those processes performed to establish the total scope of the effort, define and refine the objectives, and develop the course of action required to attain those objectives. The Planning processes develop the project management plan and the project documents that will be used to carry out the project. The complex nature of project management may require the use of repeated feedback loops for additional analysis. As more project information or characteristics are gathered and understood, additional planning will likely be required. Significant changes occurring throughout the project life cycle trigger a need to revisit one or more of the planning processes and possibly some of the initiating processes. This progressive detailing of the project management plan is called progressive elaboration, indicating that planning and documentation are iterative and ongoing activities. The key benefit of this Process Group is to delineate the strategy and tactics as well as the course of action or path to successfully complete the project or phase. When the Planning Process Group is well managed, it is much easier to get stakeholder buy-in and engagement. These processes express how this will be done, setting the route to the desired objective.

The project management plan and project documents developed as outputs from the Planning Process Group will explore all aspects of the scope, time, cost, quality, communications, human resources, risks, procurements, and stakeholder engagement.

Updates arising from approved changes during the project (generally during Monitoring and Controlling processes and specifically during the Direct and Manage Project Work Process) may significantly impact parts of the project management plan and the project documents. Updates to these documents provide greater precision with respect to schedule, costs, and resource requirements to meet the defined project scope.

The project team seeks input and encourages involvement from all stakeholders when planning the project and developing the project management plan and project documents. While the act of collecting feedback and refining the documents cannot continue indefinitely, procedures set by the organization dictate when the initial planning ends. These procedures will be affected by the nature of the project, the established project boundaries, appropriate monitoring and controlling activities, as well as the environment in which the project will be performed.

Other interactions among the processes within the Planning Process Group are dependent upon the nature of the project. For example, for some projects there will be little or no identifiable risks until after a significant amount of planning has been done. At that time, the team might recognize that the cost and schedule targets are overly aggressive, thus involving considerably more risk than previously understood. The results of the iterations are documented as updates to the project management plan or to various project documents.

The project planning is commonly perceived as creating 'Gantt Chart' alone, which is incorrect. Gantt chart is merely visual representation of project schedule. In fact, project plan is quite broader concept. A project plan expresses the objectives & requirements of the project in terms of

- Project Scope
- Project Schedule
- Resource Requirement
- project cost estimation
- Project Quality and
- Project Risk Management

A project planning enables project manager to translate project requirement into Work breakdown structure (WBS), tasks list, Gantt charts, resource assignment and risk register, etc.

Once project charter is approved, the project is formally initiated. Project planning activity can begin based on the project charter document, project requirement document.

The Schedule for supplying odorization unit as supplier is as follows:



| e-ISSN: 2319-8753, p-ISSN: 2320-6710| <u>www.ijirset.com</u> | Impact Factor: 7.512|

|| Volume 9, Issue 11, November 2020 ||

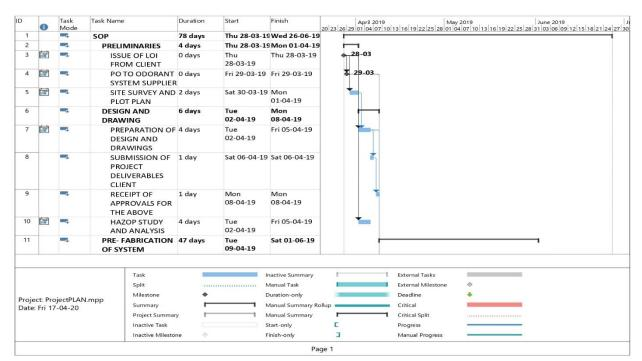


Fig 2: Project Schedule- page 1

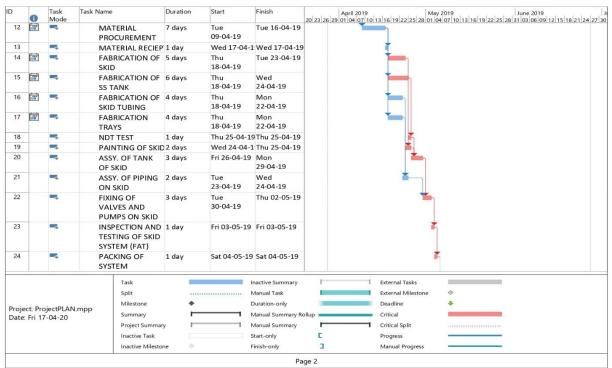



Fig 3: Project Schedule- page 2



| e-ISSN: 2319-8753, p-ISSN: 2320-6710| www.ijirset.com | Impact Factor: 7.512|

|| Volume 9, Issue 11, November 2020 ||



					Pag	e 4				
		Inactive Milestor	ne 🔿	F	inish-only	Э		Manual Progress		
		Inactive Task		S	tart-only	C		Progress		
		Project Summary	/ F	1 1	Aanual Summary	-	-	Critical Split		
	ProjectPLAN.m 17-04-20	Summary	-		Aanual Summary Rol	up		Critical		
		Milestone	٠	C	Juration-only			Deadline	*	
		Split			Aanual Task		-	External Milestone	\$	
		Task		1	nactive Summary	-	1	External Tasks		
		ANDTOWER								
		INSTRUMENTS AND POWER								
42			1 day	Fri 07-06-19	Fri 07-06-19					*
		THE SKID SYSTEM ON FOUNDATION			17-06-19					
41			2 days	Sat 15-06-19						*
		/LAYING OF TUBING AND		10-06-19	10-06-19					
40			1 day	Mon	Mon					*
		OF OFF SKID TUBING								
39		MARKING/ROUTE	1 day	Sat 08-06-19	Sat 08-06-19					5
38	-	PRE ASSEMBLY OF SKID WITH ITS COMPONENTS	1 day	Fri 07-06-19	Fri 07-06-19					1
37	-	FOUNDATION	3 days	Wed 12-06-19	Fri 14-06-19					
36	-	STEEL WORK AND CASTING OF FOUNDATION		Mon 10-06-19	Tue 11-06-19					
35	-	EXCAVATION OF ABOVE			Sat 08-06-19					1
34	-	AREA FOR	1 day	Fri 07-06-19						1

Fig 5: Project Schedule- page 4



| e-ISSN: 2319-8753, p-ISSN: 2320-6710| <u>www.ijirset.com</u> | Impact Factor: 7.512|

|| Volume 9, Issue 11, November 2020 ||

	0	Task Mode	Task Name	Duration	Start	Finish	April 2019	May 20	June 2019 June 2019 J7 10 13 16 19 22 25 28 31 03 06 09 12 15 18 21 24 27 30
43		4	FIXING ALL ITEMS TO SYSTEM	1 day	Tue 18-06-19	Tue 18-06-19			×
44		-4	ODORANT FILLING	1 day	Wed 19-06-1	Wed 19-06-19			The second se
45		4	PRE-COMMISSION CHECKS	1 day	Thu 20-06-19	Thu 20-06-19			*
46		4	COMMISSIONING OF OD SYSTEM	1 day	Fri 21-06-19	Fri 21-06-19			Ť
47		-	TRAINING TO CLIENT	3 days	Sat 22-06-19	Tue 25-06-19			-
48		-	CLEANING THE AREA	1 day		Wed 26-06-19			T
49		4	HANDOVER TO CLIENT	1 day		Wed 26-06-19			Ť
50		-4	SPARES LIST AND REQUIRED	1 day		Wed 26-06-19			ř
			Task	_	Ir	nactive Summary	11	External Tasks	
			Task Split			nactive Summary Aanual Task	11	External Tasks External Milestone	*
	ct Pro	niectPI AN	Split	•				External Milestone Deadline	 ◆ ◆
		ojectPLAN 7-04-20	.mpp Summary	*		Manual Task Duration-only Manual Summary Rol	5. C.	External Milestone Deadline Critical	¢ •
			Split Milestone	*		fanual Task Duration-only fanual Summary Rol fanual Summary	· · · · · ·	External Milestone Deadline Critical Critical Split	 ◆ ◆
			Split Milestone Summary Project Summar Inactive Task	¢	N C	Manual Task Duration-only Manual Summary Rol Manual Summary tart-only	[]	External Milestone Deadline Critical Critical Split Progress	•
			Split Milestone Summary Project Summar	* •	N C	fanual Task Duration-only fanual Summary Rol fanual Summary	[]	External Milestone Deadline Critical Critical Split	•

Fig 6: Project Schedule- page 5

V. CONCLUSION

The project schedule is the tool that communicates what work needs to be performed, which resources of the organization will perform the work and the timeframes in which that work needs to be performed. The project schedule should reflect all the work associated with delivering the project on time. Without a full and complete schedule, the project manager will be unable to communicate the complete effort, in terms of cost and resources, necessary to deliver the project.

Once project scope is determined and work breakdown structure (WBS) is created, the next step is to create delivery timeline. For each of the deliverable work item identified in the work breakdown structure (WBS), project planner needs to identify list of activities need to perform.

REFERENCES

- [1] PMBOK 6th Edition, PMI
- [2] C. Jurie Van Wyngaard," Theory of the triple constraint A conceptual review", Conference Paper · December 2012
- [3] C. J. Van Wyngaard, J. H. C. Pretorius, L. Pretorius, "Strategic management of the triple constraint trade-off dynamics - a polarity management approach," in Proc. IEEE International Conference on Industrial Engineering and Engineering Management (IEEM), Singapore, pp. 824828, Dec. 2011.
- [4] Cooke-Davies, T. J. (2002), 'The real success factors in projects', International Journal of Project Management., vol. 20, no. 3, 185-190.
- [5] Pinto, J. K. & Prescott, J. E. (1990), 'Planning and tactical factors in the project implementation process', Journal of Management Studies, vol. 27, no. 3, 305-327.
- [6] Globerson, S., "Impact of Various Work Breakdown Structures on Project Conceptualization," *In- ternational Journal of Project Management*, Vol. 12, No. 3, 1994, pp. 165–179.



Impact Factor: 7.512





INTERNATIONAL JOURNAL OF INNOVATIVE RESEARCH

IN SCIENCE | ENGINEERING | TECHNOLOGY





www.ijirset.com