

SCIENCE | ENGINEERING | TECHNOLOGY

e-ISSN: 2319-8753 | p-ISSN: 2347-6710

EDIA

# INTERNATIONAL JOURNAL OF INNOVATIVE RESEARCH

IN SCIENCE | ENGINEERING | TECHNOLOGY

Volume 10, Issue 8, August 2021

INTERNATIONAL STANDARD SERIAL NUMBER INDIA

### Impact Factor: 7.569

9940 572 462

6381 907 438

 $\bigcirc$ 

🛛 ijirset@gmail.com



| e-ISSN: 2319-8753, p-ISSN: 2347-6710| <u>www.ijirset.com</u> | Impact Factor: 7.569|



|| Volume 10, Issue 8, August 2021 ||

DOI:10.15680/IJIRSET.2021.1008117

## To Reduce the Execution Time for Image Segmentation Algorithms Using Multi-Core Architecture

#### Dipika, Suraj Pal

Department of Computer Science, GCET, Gurdaspur, India Department of Computer Science, GCET, Gurdaspur, India

**ABSTRACT:** One of the recent innovations in computer engineering has been the development of multicore processors, which are composed of two or more independent cores in a single physical package. Instead, applications are switching to parallel algorithms to take advantage of multicore system performance. Image processing applications exhibit a high degree of parallelism and are excellent candidates for multicore architectures. This dissertation deals with the utilization of the multicores of the systems. The main objective is to reduce the time of execution and waiting time of a job. To achieve the objectives of this research work, we have implemented image segmentation algorithms using MATLAB. Focus of this research work is to achieve better speedup and efficiency by reducing the execution time and increasing the response time.

#### I. INTRODUCTION

#### **1.1 Distributed and parallel computing**

Distributed computing is the process of aggregating the power of several computing entities, which are logically distributed and may even be geographically distributed, to collaboratively run a simple computational task in a transparent and coherent way, so that they appear as a single centralized system.

**1.2.1 Data Parallel:** In data parallel approach, the data is divided and distributed among the computing units. [10]The main challenge is efficient data decomposition and result composition. The main issue must be considered for efficient parallel execution is load balancing. Image data should be distributed among computing units in such a way that there will be less unnecessary communication among computing units and each unit gets approximately same load.

**1.2.2 Task Parallel:** In task parallel approach, image processing instructions/ low level operations are grouped into tasks and each task is assigned to a different computing unit. An image processing application consists of many different operations.

**1.2.3 Pipeline Parallel:** If image processing application requires multiple images to be processed, then pipeline processing of images can be done. In pipeline processing, images will be in different stages at same time.

#### **1.3 Image Segmentation**

Image segmentation is the process of partitioning a digital image into multiple segments. [1]. The goal of segmentation is to simplify or change the representation of an image into something that is more meaningful and easier to analyse. The result of image segmentation is a set of segments that collectively cover the entire image, or a set of contours extracted from the image.



Fig1.4: (a)original image (b) segmented imag

International Journal of Innovative Research in Science, Engineering and Technology (IJIRSET)

よう JIRSET | e-ISSN: 2319-8753, p-ISSN: 2347-6710| <u>www.ijirset.com</u> | Impact Factor: 7.569|

|| Volume 10, Issue 8, August 2021 ||

| DOI:10.15680/IJIRSET.2021.1008117 |

#### **II. LITERATURE SURVEY**

Agrawal, Pankaj, S. K. Shriwastava, and S. S. Limaye [1] (2016) presented the implementation using the GUI feature of the MATLAB and one best result is selected for any algorithm using the subjective evaluation. This implementation helped to find out the best suitable value of parameters for the segmentation of different types of imagery. One best algorithm has considered for each method of image segmentation.

**Calderero, Felipe, and Ferran Marques [2] (2017)** has proposed a family of unsupervised region merging techniques providing a set of the most relevant region-based explanations of an image at different levels of analysis. These techniques were characterized by general and nonparametric region models, with neither color nor texture homogeneity assumptions, nor a set of innovative merging criteria, based on information theory statistical measures.

**Chowdhury et. al [3](2019)** reported method for image segmentation that combines region growing and edge detection. Existing schemes that use region-based processing provide unambiguous segmentation, but they often divide regions that are not clearly separated. Algorithm begins by using region growing to produce an over-segmented image. better results than the subtraction technique where small curly regions produced by less significant regions in segmentation were not eliminated.

**Felzenszwalb et. al [4] (2020)** addressed the problem of segmenting an image into regions. A predicate was defined for measuring the evidence for a boundary between two regions using a graph-based representation of the image.

#### **III. PROBLEM FORMULATION**

#### 3.1 Problem definition

The concept of using more than one computational resource for solving certain time consuming problems seems more interesting and valid. This dissertation work deals with the utilization of the multi-cores of the system. The main objective is to reduce the execution time and waiting time of the users. To achieve this we have used fork and join policy of parallel algorithms which will enable given job to run in parallel so that we can achieve maximum speed up of the cores of multi core system. To achieve objectives of this research work, we have used image segmentation algorithms. Also other image metrics are evaluated for quality measurement of the proposed algorithm.

#### 3.2 Objectives

The objectives of this dissertation are:

- 1. The main objective is to reduce the amount of required time to segment the digital images.
- 2. This research work deals with the process to collect, analyse and evaluate the digital images to prove the effectiveness and efficiency of proposed strategy.
- 3. The objective of work is to maximize multicore utilization for image segmentation based parallel algorithms.

International Journal of Innovative Research in Science, Engineering and Technology (IJIRSET)



| e-ISSN: 2319-8753, p-ISSN: 2347-6710| <u>www.ijirset.com</u> | Impact Factor: 7.569|

Volume 10, Issue 8, August 2021

DOI:10.15680/IJIRSET.2021.1008117

#### **IV. PERFORMANCE METRICS**

Results of implementation are as follows:

#### **4.1** Watershed Algorithm

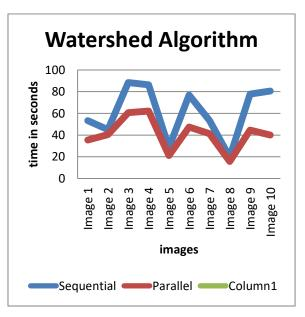


Fig 4.5.4 Execution time of Watershed Algorithm on all images.

#### 4.2 PSNR

Table 4.5.3 shows peal signal to noise ratio (PSNR) of all images

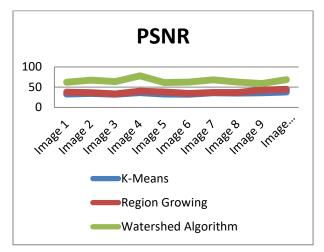


Fig 4.5.5 shows peal signal to noise ratio (PSNR) of all images

e-ISSN: 2319-8753, p-ISSN: 2347-6710 www.ijirset.com | Impact Factor: 7.569



|| Volume 10, Issue 8, August 2021 ||

DOI:10.15680/IJIRSET.2021.1008117

#### 4.3 MSE

Table 4.5.4 shows mean square error(MSE) of all images

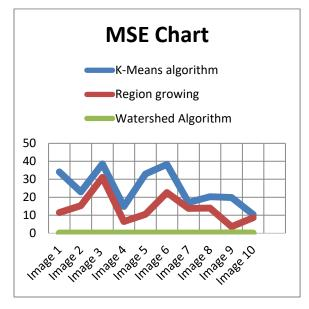


Fig 4.5.6shows mean square error (MSE) of all images

#### **IV. CONCLUSION AND FUTURE SCOPE**

Image segmentation is one of the important operations on a digital image to represent the objects in the image. This work presents parallel implementation of sequential image segmentation algorithm. Parallel implementation of algorithm is done using MATLAB threads in order to leverage the parallel processing capability of current processors with multiple cores and results prove that the speed up, efficiency, parallel time that is computed is good. Other image parameters are also focused and results are evaluated. The focus of this implementation is to improve the performance of image processing algorithm and maximum utilization of the multicores. In terms of performance, parallel implementation is about 1.5 times faster than the sequential processing. In the future, the intention is to use the same principle of division of work in tiles to calculate more and more parameters and proposed the ways to utilize resources better.

#### REFERENCES

[1] Agrawal, Pankaj, S. K. Shriwastava, and S. S. Limaye. "MATLAB implementation of image segmentation algorithms." In *Computer Science and Information Technology (ICCSIT), 2016 3rd IEEE International Conference on*, vol. 3, pp. 427-431. IEEE, 2016.

[2] Calderero, Felipe, and Ferran Marques. "Region merging techniques using information theory statistical measures." *Image Processing, IEEE Transactions on* 19, no. 6 (2017): 1567-1586.

[3]Chowdhury, Mahbubul Islam, and John A. Robinson. "Improving image segmentation using edge information." In *Electrical and Computer Engineering*, 2019 Canadian Conference on, vol. 1, pp. 312-316. IEEE, 2019.

[4]Felzenszwalb, Pedro F., and Daniel P. Huttenlocher. "Efficient graph-based image segmentation." *International Journal of Computer Vision* 59, no. 2 (2020): 167-181.

[5]Gennart, Benoit A., and Roger D. Hersch. "Computer-aided synthesis of parallel image processing applications." In *SPIE's International Symposium on Optical Science, Engineering, and Instrumentation*, pp. 48-61. International Society for Optics and Photonics, 2018.

[6] Gonzalez, Rafael C., Richard E. Woods, and Steven L. Eddins. "Digital image using Matlab processing." *Person Prentice Hall* (2019): 183-193.

[7]Hsiao, Ying-Tung, Cheng-Long Chuang, Joe-Air Jiang, and Cheng-Chih Chien. "A contour based image segmentation algorithm using morphological edge detection." In *Systems, Man and Cybernetics, 2015 IEEE International Conference on*, vol. 3, pp. 2962-2967. IEEE, 2015.

よう IJIRSET | e-ISSN: 2319-8753, p-ISSN: 2347-6710| <u>www.ijirset.com</u> | Impact Factor: 7.569|

Volume 10, Issue 8, August 2021

| DOI:10.15680/IJIRSET.2021.1008117 |

[8]Huang, Chaobing, Quan Liu, and Xiaopeng Li. "Color image segmentation by seeded region growing and region merging." In *Fuzzy Systems and Knowledge Discovery (FSKD), 2017 Seventh International Conference on*, vol. 2, pp. 533-536. IEEE, 2017.

[9]Huang, Yong-Ren, and Chung-Ming Kuo. "Image segmentation using edge detection and region distribution." In *Image and Signal Processing (CISP), 2019 3rd International Congress on*, vol. 3, pp. 1410-1414. IEEE, 2019. [10]J. J. Ding, C. J. Kuo, and W. C. Hong, "An efficient image segmentation tech-nique by fast scanning and adaptive merging," *CVGIP*, Aug. 2017.





Impact Factor: 7.569





## INTERNATIONAL JOURNAL OF INNOVATIVE RESEARCH

IN SCIENCE | ENGINEERING | TECHNOLOGY





www.ijirset.com