

SCIENCE | ENGINEERING | TECHNOLOGY

e-ISSN: 2319-8753 | p-ISSN: 2347-6710

EDIA

INTERNATIONAL JOURNAL OF INNOVATIVE RESEARCH

IN SCIENCE | ENGINEERING | TECHNOLOGY

Volume 10, Issue 7, July 2021

INTERNATIONAL STANDARD SERIAL NUMBER INDIA

Impact Factor: 7.569

9940 572 462

6381 907 438

 \bigcirc





| e-ISSN: 2319-8753, p-ISSN: 2320-6710| <u>www.ijirset.com</u> | Impact Factor: 7.569|

|| Volume 10, Issue 7, July 2021 ||

| DOI:10.15680/IJIRSET.2021.1007308 |

Cycle Time Reduction of VMC Machine

Prof. S.K.Sonavane, Ashish M. Yadav, Shubham S. Ambekar, Jaydeep S. Warake, Bhooshan A. Jadhav,

Amol R. Kamble

Professor, Department of Mechanical Engineering, D.Y Patil College of Engineering & Technology, Kasaba Bawada, Kolhapur, Maharashtra, India

Student, Department of Mechanical Engineering, D.Y Patil College of Engineering & Technology, Kasaba Bawada,

Kolhapur, Maharashtra, India

Student, Department of Mechanical Engineering, D.Y Patil College of Engineering & Technology, Kasaba Bawada, Kolhapur, Maharashtra, India

Student, Department of Mechanical Engineering, D.Y Patil College of Engineering & Technology, Kasaba Bawada,

Kolhapur, Maharashtra, India

Student, Department of Mechanical Engineering, D.Y Patil College of Engineering & Technology, Kasaba Bawada,

Kolhapur, Maharashtra, India

Student, Department of Mechanical Engineering, D.Y Patil College of Engineering & Technology, Kasaba Bawada,

Kolhapur, Maharashtra, India

ABSTRACT: Cycle time is the time required to deliver a product or service to a customer. Long cycle-times not only prevent prompt delivery of products/service to your customer, but also increase costs. One of the best ways to cut down on your cycle-time is to conduct activities in parallel and eliminate unnecessary waste time as demonstrated on the next slide.

Broadly speaking, and organization competes on the basis of quality, cost, flexibility and time. This factor is complementary, even symbiotic. Today's discriminating customer demands world class quality at a competitive price. When all the leading companies in an industry achieve a high-level quality, a focus on quality alone cannot keep a company competitive.

Quality then becomes, expected factor, which must be complimented by a faster response time and flexibility. In increasingly, cost and quality are viewed as residuals or outcomes of competing on the basis of time end flexibility.

In business, time is not infinite and limitless competing on the basis time is define to include the following: using time as strategic weapon identify market opportunity responding to those opportunity before competitors do and eliminating non-value-added activities.

KEYWORDS: Cycle-Time, VMC, Tool Design & Manufacturing, Programming, Productivity

I. INTRODUCTION

In today's fast-moving world, it is very much significant for the manufacturing industries to fulfil customer's demands on time to ensure customer satisfaction. Thus, manufacture needs to find ways to reduce the cost of the product and the processing time along with the improved performance and quality of the product. Cycle time is the time required for performing various machining operations on the product at workstation. It is the total time elapsed for converting raw material into the finished product. It not only includes service time for machining but also comprises of the idle time or setup time between two consecutive operations.

Cycle time reduction is of highly essential today since long cycle time results in high inventories, high cost and loss of customer's goodwill. Cycle time can be considerably reduced by proper demand management. For this forecasting



| e-ISSN: 2319-8753, p-ISSN: 2320-6710| <u>www.ijirset.com</u> | Impact Factor: 7.569|

|| Volume 10, Issue 7, July 2021 ||

| DOI:10.15680/IJIRSET.2021.1007308 |

techniques, can be used to determine the market demand and accordingly plan the manufacturing operations. Reduction in cycle time holds the advantages of reduced inventory, reduced cost and effective utilization of resources. With proper communication between various concerned departments the idle time between two consecutive operations is reduced and thus ultimately reducing the cycle time. Just as cash flow is a direct measure of company financial performance, cycle time is a direct measure of process and equipment performance. In a mass production setting, cycle time improvements are driven by management with the goal of maximizing machine productivity. A key measure of cycle time performance is customer Satisfaction. Tact time is the average time between the start of production of one unit and end of that unit or the start of production of the next unit, when the production of organization starts to achieve the customer demands.

Cycle time is the total time from the beginning to the end of your process, as defined by the organization and their customer. In cycle time contents process time, during which a unit is acted upon to bring it closer to an output, and delay time, during which a unit of work is spent waiting to take the next action.

1.1 Advantages

1. Opportunities to Innovate2. Better Positioning for Distribution Channels

3. Increased Productivity4. Higher Customer Satisfaction5. Profitability Advantages

II. PROBLEM DEFINITION

A real time Drop-Box (Gear Box Casing) is machined in VMC using various operations such as interpolation milling, drilling, grooving, reaming, chamfer and boring. A gear box is grooved using interpolation method by using end mill cutter which takes 15 minutes. This method is very time consuming and slow.

Solution: The above problem can be solved by manufacturing Plunge cutter. Plunge cutter can operate the grooving operation in seconds. So Samruddhi Industries has decided to manufacture Plunge cutter and reduce the cycle time.

III. LITERATURE REVIEW

- 1. A. Vtrivel, et al., [4] International Journal of Engineering Science and Management (IJRESM) 2018. The authors have mention that to minimize the cycle time there are two ways in which this can be achieved, the select can appropriate machine tools, cutting tools, Fixturing and machining order in way that it.
- 2. Ismail W. R. Taifa, et al., [1] Journal of Industrial Engineering and Management Studies (JIEMS) 2019.Cycle time is the one of the viable parameters which needs to optimized as much as possible manufacturing industry is trying to improve efficiency, cost base and customer responsiveness. Primary concern is on the way to perform cycle time reduction in manufacturing industry.
- 3. Sandesh K Wavhal ,et al., [4] Lokmanya Tilak College of Engineering (LTCE) 2017. It is very much significant for manufacturing industry to fulfil customer's demands on time to ensure customer satisfaction. Thus, manufacture needs to find way to reduce the cost of the product and the processing time along with the improved performance quality of the product. Cycle time reduction is of highly essential today since long cycle time results in high inventories, high cost and loss of customer's goodwill.
- 4. R Shiva, et al.,[5] IOP Conference Series Materials Science and Engineering (IOP) 2017.Leen manufacturing is the technique, philosophy using to eliminate hidden waste that present in the companies. It is most useful quality tools in manufacturing sector. The lean tools are successfully introduced for service industry to improve the quality service. The waiting time is reduced in future state with the help of automation tool.
- 5. Velliyangiri J,et al.,[2] International Journal of Trend in Scientific Research and Development (IJTSRD) 2019. Abbreviate the machining time with the goal to build high rate of creation with the base expected time. Limit the process duration with no capital speculation and lessened work to do two techniques were produced all together to tackle the particular issues clear with organization being examined.
- 6. V. Ramakrishnan, et al., [1] International Journal of Applied Engineering Research (IJAER) 2017. Enhanced the overall productivity to meet the customer demand at right time. Lean tool like work standardization has been applied to eliminate non value added activities in manufacturing area. Developed proposed line balancing layout to increase the workers utilization.



| e-ISSN: 2319-8753, p-ISSN: 2320-6710| <u>www.ijirset.com</u> | Impact Factor: 7.569|

|| Volume 10, Issue 7, July 2021 ||

| DOI:10.15680/IJIRSET.2021.1007308 |

IV. DESIGN OF PLUNGE TOOL & CYCLE TIME CALCULATION

Tool design is a specialized area of manufacturing engineering comprising the analysis, planning, design, construction, and application of tools, methods, and procedures necessary to increase manufacturing productivity. The main objective of tool design is to increase production while maintaining quality and lowering costs. To this end,

The main objective of tool design is to increase production while maintaining quality and lowering costs. To this end, the tool de signer must:

- Reduce the overall cost to manufacture a product by making acceptable parts at the lowest cost.
- Increase the production rate by designing tools to produce parts as quickly as possible.
- Maintain quality by designing tools to consistently produce parts with the required precision.
- Reduce the cost of special tooling by making every design as cost-effective and efficient as possible.

Tool Specifications:

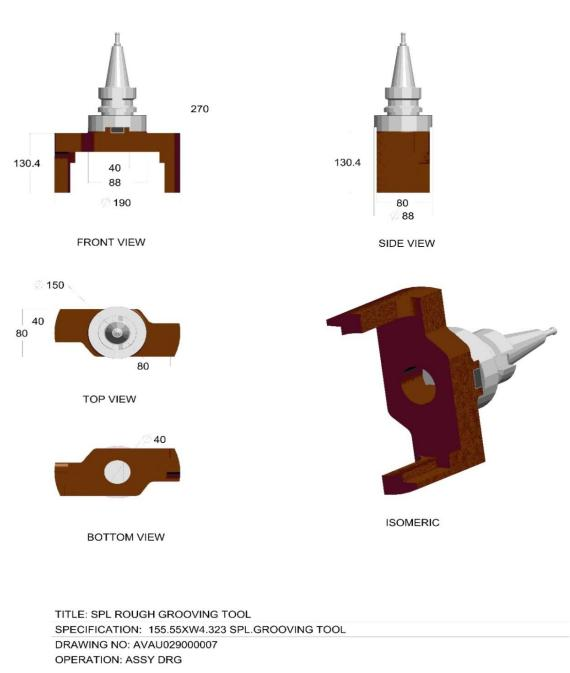
- Tool Length/Height = $130.04 \text{ mm Tol.} \pm 0.20$
- Total Width = dia. 190 Tol. -20
- I.D of Tool =146.9 Tol. ± 0.05
- Collar Width = Dia 88
- Tool Flange Total Width =80mm
- Tool Column Height =32.58mm
- Insert to Insert Width = $155 \text{ mm Tol} \pm 0.05$
- Tool Material =High Speed Steel
- WRENCH= TKY15F
- Screw =TS4
- Insert = AEMW150308-SPL
- Adaptor =BT40



| e-ISSN: 2319-8753, p-ISSN: 2320-6710| <u>www.ijirset.com</u> | Impact Factor: 7.569|

|| Volume 10, Issue 7, July 2021 ||

|DOI:10.15680/IJIRSET.2021.1007308|



3DParametric Drawing of New Tool




| e-ISSN: 2319-8753, p-ISSN: 2320-6710| <u>www.ijirset.com</u> | Impact Factor: 7.569|

|| Volume 10, Issue 7, July 2021 ||

| DOI:10.15680/IJIRSET.2021.1007308 |


Rough Grooving Cutter





Finish Grooving Cutter







| e-ISSN: 2319-8753, p-ISSN: 2320-6710| <u>www.ijirset.com</u> | Impact Factor: 7.569|

|| Volume 10, Issue 7, July 2021 ||

| DOI:10.15680/IJIRSET.2021.1007308 |

Cycle Time Calculation of Old End mill Cutter tool

Cutting Speed (VC) - 35 m/min Load - 1% R.p.m. - 2300 rpm Here, Width = 4.8 mm (Grooving) A) Cutting speed $Vc = \pi Dn$ 1000 $35 = 3.14 \times 4.8 \times N$ 1000 = 35000 3.14×4.8 N = 2330 i. e 2300 rpm B) Feed = 400 mm/min= 400 2300 = 0.17 rev/minC) Rough Grooving Formula, Time = $\underline{L} \times \underline{DOC}$ $FEED \times RPM$ $= 80 \times 4$ = <u>320</u> = 2.35 min 0.080×1700 136 Finish Grooving = 80×2.7 = 216 = 1.20 min 0.1×1800 180 D) Cycle Time Rough cut = 2 minute 35 seconds Finish cut = 1 minute 20 seconds Total time = 3 minute 55 seconds A VMC Programme was developed after this for Endmill cutter (Old)

New Cycle Time Calculation of Plunge Cutter tool

Formula, Time = $L \times DOC$ FEED × RPM Where, L = LengthD = Depth of cutFeed = Distance travel by tool each revolution RPM = Revolution per minute A) Rough Machining Time (Grooving) $= \underline{780} = 0.40 \min$ Time = 156×5 12×160 1920 B) Finish Machining Time (Grooving) Time = $156 \times 5 = 780 = 0.30$ min 14×185 2590 C) Cycle Time Rough cut = 40 seconds Finish cut = 30 seconds Total time $= 1 \min 10$ seconds A VMC Programme was modified after this for newly manufactured Plunge cutter (New)

| e-ISSN: 2319-8753, p-ISSN: 2320-6710| <u>www.ijirset.com</u> | Impact Factor: 7.569|



|| Volume 10, Issue 7, July 2021 ||

| DOI:10.15680/IJIRSET.2021.1007308 |

Operation Sheet

PART NO
Job/ Tool
Dia
63
63
40
25
15
9.1
4.5
4.8
9.8
14.5
10
-
Job/ Tool Speed
In M/min
+
63 178.038
63 168.147
40
25
15
9.1 60.0054
156 117.562
156 122.46
9.8 36.9264
10
-
_



| e-ISSN: 2319-8753, p-ISSN: 2320-6710| <u>www.ijirset.com</u> | Impact Factor: 7.569|

|| Volume 10, Issue 7, July 2021 ||

| DOI:10.15680/IJIRSET.2021.1007308 |

V. RESULT AND ANALYSIS OF OLD & NEW TOOL

Old: To reduce the cycle time, we need to focus on the processes which requires maximum time for operation. So we selected tool End mill Cutter for time reduction. Tool Interpolation Groove 3 min 50 sec. **New:** We reduced the cycle time, by focusing on the processes which required maximum time for operation. So we designed tool Plunge Cutter for time reduction. Tool Plunge Groove 1 min 10 sec.

VI. COMPARE OLD PROGRAMME AND NEW PROGRAMME CYCLE TIME

Old Programme Cycle Time	New Programme Cycle Time
16 min 96 sec	13 min 30 sec

(Total reduced cycle time is 4 min 6 sec)

VII. CONCLUSION

As per old program the cycle time of interpolation Grooving was 16 min 96 sec. We have changed the tool and the parameters like Depth of Cut, Speed, Feed, Cutting Speed and developed new program and reduced cycle time of Grooving Operation of Drop Box.

Our new program cycle time of plunge grooving is 13 min 30 sec. On this basis we have reduced successfully total cycle time of Drop Box by 4 min 6 sec.

This improved the productivity as well as reduced the time require. The production of Drop box is increased by 7 job per shift.

REFERENCES

- 1. VMC & HMC fundamentals and Programming hand book. (Vipin Yadav)
- 2. CNC Machines & Automations hand book (J.S. Narang)
- 3. J.K. Gupta..... textbook Theory of Machines
- 4. S. Chand..... textbook Production Technology
- 5. VMC manual from machine shop.





Impact Factor: 7.569





INTERNATIONAL JOURNAL OF INNOVATIVE RESEARCH

IN SCIENCE | ENGINEERING | TECHNOLOGY





www.ijirset.com