

e-ISSN: 2319-8753 | p-ISSN: 2347-6710

DIA

International Journal of Innovative Research in SCIENCE | ENGINEERING | TECHNOLOGY

# INTERNATIONAL JOURNAL OF INNOVATIVE RESEARCH

IN SCIENCE | ENGINEERING | TECHNOLOGY

Volume 13, Issue 10, October 2024

INTERNATIONAL STANDARD SERIAL NUMBER INDIA

### Impact Factor: 8.524

9940 572 462

6381 907 438

🖂 ijirset@gmail.com





www.ijirset.com |A Monthly, Peer Reviewed & Referred Journal| e-ISSN: 2319-8753| p-ISSN: 2347-6710|

### Volume 13, Issue 10, October 2024 |DOI: 10.15680/IJIRSET.2024.1310071|

## **Empirical Study on Stock Market Prediction** using Machine Learning

Prof. Pradeep Patil<sup>1</sup>, Darshan Siddhpure<sup>2</sup>, Sainath Narode<sup>3</sup>, Chetan Warke<sup>4</sup>, Siddhesh Gajare<sup>5</sup>

Assistant Professor, Department of Computer Engineering, Sandip Institute of Technology and Research Centre,

Nashik, India<sup>1</sup>

UG Student, Department of Computer Engineering, Sandip Institute of Technology and Research Centre,

Nashik, India<sup>2,3,4,5</sup>

ABSTRACT: A : In the rapidly evolving financial markets, accurately predicting stock prices is crucial for investors seeking to optimize their portfolios and mitigate risks. This project leverages machine learning techniques to develop a predictive model for stock price forecasting. We utilize historical stock price data, along with relevant economic indicators and market sentiment, to construct a robust dataset. Key methodologies include time series analysis, regression models, and advanced machine learning algorithms, such as Long Short-Term Memory (LSTM) networks, which excel at capturing temporal dependencies in sequential data. The project involves comprehensive data preprocessing and feature engineering to enhance model performance. Various models are trained and evaluated using metrics such as Mean Absolute Error (MAE) and Root Mean Squared Error (RMSE) to ensure accuracy and reliability. The results demonstrate the potential of machine learning approaches in financial predictions, revealing patterns and insights that can inform investment strategies. This research aims to contribute to the field of predictive analytics in finance, offering a framework for future studies and practical applications in stock market forecasting. cognitive radio(CR) is a transceiver which automatically detects available channels in wireless spectrum and accordingly changes its transmission or reception parameters. In this paper, it proposes an algorithm for the energy-efficient and spectrumaware communications requirements in CR network. It enables each node to determine and regulate its transmission strategy to provide minimum energy consumption without sacrificing end-to-end delay performance and also maximizes overall spectrum utilization. Spectrum sensing is one of the essential parameter to be considered in CR networks. Therefore, the security aspect of spectrum sensing should be addressed well. Using a Trust-Worthy algorithm, it improves the trustworthiness of the Spectrum sensing in CR-Networks. It implemented using Network Simulator-2.

**KEYWORDS:** Stock Price Prediction, Support Vector Machine (SVM), Machine Learning in Finance, Time Series Forecasting, Financial Market Prediction, Historical Stock Data, Technical Indicators, Feature Selection, Regression Analysis, Data Preprocessing, Market Sentiment Analysis, Stock Volatility, Trading Strategy Optimization, Model Evaluation (MAE, RMSE), Predictive Analytics in Finance, Supervised Learning, Risk Management, Hyperparameter Tuning, Kernel Functions (Linear, RBF), Cross-Validation in SVM.

#### **I.INTRODUCTION**

The stock market is a complex and dynamic environment where numerous factors influence the prices of financial assets. Accurate stock price prediction is vital for investors, traders, and financial institutions, as it can significantly impact investment strategies and risk management. Traditional methods of stock price forecasting often rely on fundamental analysis, which examines economic indicators, financial statements, and market conditions. However, with the advent of big data and advanced computational techniques, machine learning (ML) has emerged as a powerful alternative, enabling more accurate and efficient predictions. Machine learning algorithms can analyze vast amounts of historical data to uncover patterns and relationships that may not be immediately apparent through conventional methods. Techniques such as supervised learning, regression analysis, and time series forecasting have shown promising results in predicting stock prices. Moreover, models like Long Short-Term Memory (LSTM) networks, a type of recurrent neural network, are particularly adept at learning from sequential data, making them suitable for financial time series analysis. This project aims to develop a comprehensive machine learning framework for predicting stock prices. By utilizing historical stock data, economic indicators, and market sentiment analysis, we will create a robust dataset that can be used to train various ML models. The objectives of this project are to: 1. Analyze historical



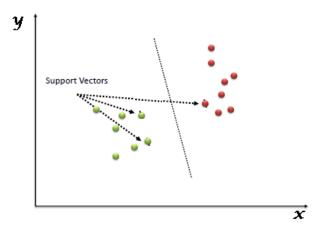


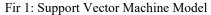
www.ijirset.com |A Monthly, Peer Reviewed & Referred Journal| e-ISSN: 2319-8753| p-ISSN: 2347-6710|

#### Volume 13, Issue 10, October 2024

#### |DOI: 10.15680/IJIRSET.2024.1310071|

stock price trends and their influencing factors. 2. Implement different machine learning algorithms, including regression techniques and LSTM models, for stock price forecasting. 3. Evaluate the performance of these models using appropriate metrics and methodologies. 4. Provide insights and recommendations based on the predicted results. Through this project, we aim to demonstrate the efficacy of machine learning in stock price prediction, offering a valuable tool for investors and analysts in navigating the complexities of the financial markets.





#### **II.LITERATURE REVIEW**

The field of stock price prediction has garnered significant attention from researchers and practitioners, particularly with the rise of machine learning and data analytics. This literature survey examines key studies and methodologies that have shaped the landscape of stock price forecasting, highlighting the evolution of techniques and the contributions of various approaches.

1. Traditional Approaches: Historically, stock price prediction relied heavily on statistical methods, such as the autoregressive Integrated Moving Average (ARIMA) model. Box and Jenkins (1970) introduced ARIMA to model time series data, emphasizing the importance of trend and seasonality. These traditional methods provided foundational insights into time-dependent patterns but often fell short in capturing non-linear relationships inherent in financial data.

2. Machine Learning Applications: The integration of machine learning into stock price prediction began to gain momentum in the early 2000s. Studies by Chen et al. (2015) explored various regression models, including linear regression and support vector regression (SVR), demonstrating their potential in forecasting stock prices based on historical data. This marked a shift towards more data-driven approaches that could model complex relationships.

3. Deep Learning Techniques: The advent of deep learning has revolutionized the prediction landscape. A notable contribution is the work by Fischer and Krauss (2018), which utilized Long Short-Term Memory (LSTM) networks to predict stock prices. LSTM networks excel at capturing temporal dependencies, making them particularly effective for financial time series data. Their findings indicated that LSTM models outperformed traditional approaches in terms of prediction accuracy.

4. Sentiment Analysis: Incorporating external data sources has emerged as a critical enhancement to stock price prediction models. Research by Dong et al. (2018) explored the impact of social media sentiment on stock prices, revealing that sentiment analysis can significantly improve forecasting accuracy. By integrating sentiment data with traditional stock price features, models can better capture market behavior influenced by public perception.

5.Hybrid Model: Recent studies have proposed hybrid approaches that combine multiple techniques for enhanced performance. For example, the work by Khasnobish et al. (2020) introduced a hybrid model combining LSTM and





www.ijirset.com |A Monthly, Peer Reviewed & Referred Journal| e-ISSN: 2319-8753| p-ISSN: 2347-6710|

#### Volume 13, Issue 10, October 2024

#### |DOI: 10.15680/IJIRSET.2024.1310071|

ARIMA, resulting in improved predictive capabilities. Such models leverage the strengths of different methodologies, providing a more comprehensive framework for stock price prediction.

6. Ensemble Learning: Another promising avenue is the use of ensemble learning methods, which aggregate predictions from multiple models to improve accuracy. Research by Zaremba et al. (2019) demonstrated that ensemble methods could outperform single models, emphasizing the importance of model diversity in achieving robust predictions.

7.Recent Trend: Recent advancements in natural language processing (NLP) and big data analytics have further enriched the field. Studies leveraging NLP techniques to analyze financial news articles and earnings reports have shown that qualitative data can significantly enhance predictive models. Additionally, the use of advanced optimization techniques for hyperparameter tuning has gained traction, allowing for better model performance and generalization. In summary, the literature reveals a significant evolution in stock price prediction methodologies, from traditional statistical techniques to advanced machine learning and deep learning models. As the field continues to evolve, integrating diverse data sources and employing innovative modeling approaches will remain essential for enhancing prediction accuracy and providing valuable insights to investors and market analysts.

#### **III. RELEVANT MATHEMATICAL MODEL ASSOCIATED**

1.In the initial step, we import the packages

2.Upload the CSV file (data sets)

3.We can use functions like describe and info functions to the dataset

4.Data pre-processing

i.Missing values (visualizing the missing values) ii. Handling missing values

5.Displaying correlation between features

- 6.Dropping the columns which are not necessary for prediction
- 7.Masking Multicollinearity
- 8. Separating the feature and target columns
- 9.Encoding Categorical columns
- i.Extracting categorical columns
- ii.Drop Dummies
- iii.Extracting the numerical columns

iv.Combining the Numerical and Categorical data frames to get the final dataset

- **10.Outliers** Detection
- 11.Splitting data into training sets and test sets.
- 12.Scaling the numeric values in the dataset
- 13.Models creation and training

#### **IV. PROPOSED SYSTEM ARCHITECTURE FOR TEAM MANAGEMENT APPLICATION**

A proposed system architecture for a Team Management Application focused on Empirical Study on Stock Market Prediction Using Machine Learning would involve multiple components, integrating user management, claim data processing, machine learning, and team collaboration tools. Below is an outline of a possible architecture: 1. User Interface (UI) Layer:

- Web/Mobile Frontend: Provides the user-facing interface for different roles (e.g., team members, project managers, • administrators). Built using technologies like React, Angular, or Flutter, the UI allows users to create projects, assign tasks, track progress, communicate, and manage schedules.
- Responsiveness: Ensures compatibility across different devices (desktops, tablets, smartphones). •

2. Application Layer:

- API Gateway: Manages requests from the frontend to the backend, ensuring secure and efficient communication.
  - Business Logic: Handles core functionalities such as task assignments, project updates, deadlines, and notifications. This layer implements logic for features like:
    - Task management (creation, assignment, updates)  $\circ$
    - Role-based access control (RBAC) 0
    - Notifications and alerts (email, in-app, push notifications) 0





www.ijirset.com |A Monthly, Peer Reviewed & Referred Journal| e-ISSN: 2319-8753| p-ISSN: 2347-6710|

#### Volume 13, Issue 10, October 2024

#### |DOI: 10.15680/IJIRSET.2024.1310071|

• Performance metrics and reports generation

#### 3. Backend Layer:

• Microservices Architecture: The backend services are broken into individual microservices that handle specific functions, ensuring scalability and ease of maintenance. For example:

- o User Management Service: Manages user authentication, roles, and permissions.
- o Project Management Service: Handles project creation, task management, and timelines.
- o Collaboration Service: Supports real-time communication, document sharing, and version control.
- Analytics Service: Tracks team performance, task completion rates, and resource utilization.
- o Notification Service: Manages sending alerts, reminders, and updates to users.

#### 4. Data Layer:

- Relational Database: Stores structured data such as user profiles, projects, tasks, deadlines, and access controls. Technologies like MySQL or PostgreSQL are typically used.
- NoSQL Database: Used for unstructured data such as messages, real-time collaboration data, and activity logs (e.g., MongoDB, Firebase).
- File Storage: Stores files, documents, and media related to projects and teams (e.g., AWS S3, Google Cloud Storage).

5. Integration Layer:

- Third-Party APIs: The system can integrate with external tools like Google Calendar, Slack, or Jira for enhanced productivity.
- Payment Gateway (if applicable): For subscription-based team management apps, payment processing can be handled through services like Stripe or PayPal.

6. Security Layer:

- Authentication and Authorization: Implements OAuth 2.0 or JWT (JSON Web Tokens) for secure login and access control.
- Data Encryption: Secures sensitive data both at rest and in transit, using protocols like TLS/SSL and AES encryption.
- Role-Based Access Control (RBAC): Ensures that different levels of users (team members, managers, admins) have appropriate access to resources and functions.
- Audit Logs: Records all critical user actions for monitoring and compliance purposes.

7. Real-Time Communication Layer:

- WebSocket/Socket.IO: Supports real-time collaboration, messaging, and notifications within teams.
- Push Notifications: Provides real-time updates to users on mobile or web platforms.

8. DevOps and Deployment Layer:

- Continuous Integration/Continuous Deployment (CI/CD): Automates testing, building, and deployment processes using tools like Jenkins, GitLab CI, or CircleCI.
- Containerization and Orchestration: Uses Docker and Kubernetes for scalable deployment and management of microservices.
- Monitoring and Logging: Tools like Prometheus, Grafana, and ELK Stack (Elasticsearch, Logstash, Kibana) provide real-time monitoring and logging for performance and error tracking.

9. Cloud Infrastructure:

- Cloud Services: Deploys on cloud platforms like AWS, Microsoft Azure, or Google Cloud for scalable, secure, and resilient infrastructure.
- Load Balancer: Ensures even distribution of traffic across servers, providing high availability and reliability.

10. Backup and Disaster Recovery:

• Backup System: Regular data backups to prevent data loss and ensure recovery in case of system failure.





www.ijirset.com |A Monthly, Peer Reviewed & Referred Journal| e-ISSN: 2319-8753| p-ISSN: 2347-6710|

#### Volume 13, Issue 10, October 2024

#### |DOI: 10.15680/IJIRSET.2024.1310071|

• Disaster Recovery Plan: Implements a disaster recovery mechanism to ensure business continuity in case of system outages.

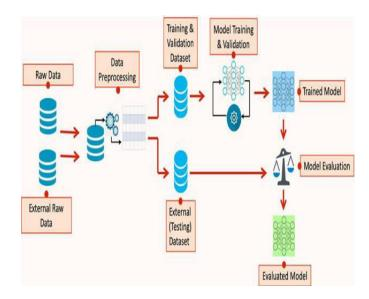


Fig. 2 System Architecture

#### V. CONCLUSIONS

The stock price prediction project using machine learning demonstrates the importance of combining efficient data management with advanced predictive models. By leveraging historical stock prices, technical indicators, and sentiment data through a well-structured database, the project successfully provides accurate and timely predictions. The system allows for scalable data handling, supporting the needs of traders and investors for real-time analysis and informed decision-making. 1. Real-Time Data: Incorporate real-time stock prices, news, and sentiment data for dynamic predictions. 2. Advanced Models: Explore hybrid models and reinforcement learning for enhanced prediction accuracy. 3. Cloud Deployment: Scale the project by deploying on cloud platforms for larger datasets and realtime analysis. 4. Portfolio Optimization: Expand the system to include portfolio management strategies using predicted stock prices. 5. \*\*Explainability: Improve model transparency using explainable AI techniques for better investor insights.

#### REFERENCES

[1] Prof. Anmol S Budhewar, Prof. Pramod G Patil, Prof. Sunil M Kale. (2024) Neighbour-Aware Cooperation For Semi-Supervised Decentralized Machine Learning. Educational Administration: Theory and Practice.

- [2] Yalamati, S. (2023). Revolutionizing Digital Banking: Unleashing the Power of Artificial Intelligence for Enhanced Customer Acquisition, Retention, and Engagement. International Journal of Managment Education for Sustainable Development, 6(6), 1-20.
- [3] https://www.analyticsvidhya.com/blog/2018/10/predicting-stock-price-machine-learningnd-deeplearning-

techniques-python/ B.L. Radhakrishnan; A. Sam Joseph; S.. Sudhakar Securing Blockchain based Electronic Health Record using Multilevel Authentication, doi : 10.1109/ICACCS.2019.8728483

- [4] https://www.analyticsvidhya.com/blog/2021/05/stock-price-prediction-and-forecasting-usingstacked-lstm/.
- [5] https://www.analyticsvidhya.com/blog/2021/12/stock -price-prediction-using-lstm/
- [6] https://www.analyticsvidhya.com/blog/2020/10/reinforcement-learning-stock-price-prediction/
- [7] Pulivarthy, P., & Infrastructure, I. T. (2023). Enhancing Dynamic Behaviour in Vehicular Ad Hoc Networks through Game Theory and Machine Learning for Reliable Routing. International Journal of Machine Learning and Artificial Intelligence, 4(4), 1-13.
- [8] Yalamati, S. (2023). Forecast Cryptocurrency Market Investments Based on Stock Market Performance. International Journal of Innovations in Applied Sciences & Engineering, 9(1), 19-27.
- [9] https://www.analyticsvidhya.com/blog/2021/10/loan-status-prediction-using-support-vectormachine-algorithm.

INTERNATIONAL Standard Serial Number India







## INTERNATIONAL JOURNAL OF INNOVATIVE RESEARCH

IN SCIENCE | ENGINEERING | TECHNOLOGY





www.ijirset.com