

ISSN(O): 2319-8753

ISSN(P): 2347-6710



International Journal of Innovative Research in Science Engineering and Technology (IJIRSET)

(A Monthly, Peer Reviewed, Refereed, Scholarly Indexed, Open Access Journal)



Impact Factor: 8.699 Volume 14, Issue 3, March 2025





www.ijirset.com | A Monthly, Peer Reviewed & Refereed Journal | e-ISSN: 2319-8753 | p-ISSN: 2347-6710

Volume 14, Issue 3, March 2025

|DOI: 10.15680/IJIRSET.2025.1403006|

Data-Driven Marketing in Fintech

Tanmaykumar Shah

JPMorgan Chase, USA



ABSTRACT: Data-driven marketing is significantly changing customer interactions in the financial industry. It uses thorough data insights to inform business strategies. This article examines the role of data in fintech marketing, covering key challenges and effective methods to boost its impact. It emphasizes the importance of predictive analytics, omnichannel marketing, artificial intelligence (AI), and machine learning in improving marketing efficiency and delivering measurable returns on investment (ROI). Furthermore, the study highlights key performance indicators and new trends that fintech firms need to adopt to remain competitive in the fast-paced digital environment.

KEYWORDS: Fintech, Marketing strategy, Data-Driven, Customer Insights, Targeting, Segmentation, Return on Investment (ROI)

I. INTRODUCTION

In the Financial Service industry, data is essential for improving the customer experience. As a result, traditional marketing methods that were once broad and one-size-fits-all no longer have the same effect as before. In order to stay relevant in the current market, many enterprises are introducing innovative technologies to enhance their customer targeting and segmentation. This starts with gathering relevant data from customer interactions, website activity, social media engagement, market research, and other sources. These insights provide a deeper understanding of customer preferences and behaviors, enabling businesses to make informed decisions [1]. Data analytics provides insight into their target customer, helps identify trends, and aids in customizing marketing strategies accordingly. This strategy allows companies to deliver more personalized, relevant messages to customers [2], thus increasing conversion rates and customer satisfaction. Data collection is not a one-time activity since customers keep generating valuable information through their preference and actions.





www.ijirset.com | A Monthly, Peer Reviewed & Refereed Journal | e-ISSN: 2319-8753 | p-ISSN: 2347-6710

Volume 14, Issue 3, March 2025

|DOI: 10.15680/IJIRSET.2025.1403006|

While there is no across-the-board formula for a successful data-driven marketing strategy, there are a few essential elements that should be included. Jeffery (2010) has proposed a six-step framework that helps in guiding this process. The steps include identifying what the company has in data terms, analyzing databases to understand the proper target audience, segmenting customers to reach them better, developing campaigns based on data, and addressing privacy concerns to make customers trust the brand further and tracking performance metrics continuously to make improvements. That helps track and measure how well the marketing message is getting to the right person at the right time. This also enables marketers to address challenges such as privacy concerns and be proactive; a challenge that affects customer's willingness to participate in digital campaigns [3].



Figure 1. A framework for establishing a data-driven marketing strategy [3]

II. THE ROLE OF DATA IN FINTECH MARKETING

Data is a key strategic asset in fintech, providing insights about customer preferences, behaviors, and trends. Fintech companies leverage and analyze this data to make informed decisions, improve their marketing strategies, and measure the success of their initiatives. The information could include transactional data, customer demographics, browsing behavior, engagement metrics etc. Together, this data allows companies create detailed profiles of their customers and gain insights into their target audiences' needs and wants [4]. Consumer surveys and tools such as Google Analytics offer important information on how to improve marketing efforts.

While customer understandings are important, long-term success requires a meaningful understanding of industry trends. Industry reports, market research studies and internal performance data are used by businesses to monitor emerging trends, identify tasks, and discover growth opportunities. Such information helps firms remain relevant in a changing fintech landscape. Another important part of data-driven decision-making is measuring the performance of marketing campaigns. Gaging KPIs and calculating ROI allows companies to assess how successful different marketing efforts are, ensuring that budget is spent effectively. Capture data from the various tools improves overall marketing effectiveness. While a data-driven strategy is not limited to estimates, a smart data-driven strategy brings together your competitors, your customers and the affiliates in general to provide you with insight, allowing you to build more intelligent and effective campaigns within the existing system. Better data utilization allows firms to enhance customer engagement, ensure marketing effectiveness, and attain sustainable growth in a competitive financial environment [5].

Data is the colossal, multifaceted networks of structured and unstructured information that organizations produce on a daily basis. Such large-scale data management and processing come with its own set of challenges, but when data is





www.ijirset.com | A Monthly, Peer Reviewed & Refereed Journal | e-ISSN: 2319-8753 | p-ISSN: 2347-6710 |

Volume 14, Issue 3, March 2025

|DOI: 10.15680/IJIRSET.2025.1403006|

analyzed properly, it can yield useful insights that improve decision-making. Extensive data resources play a major role in developing technologies in the financial services industries [6]. These extensive data sets are especially crucial for fintech companies, which can glean valuable patterns from them and optimize their financial processes. Data is the key element to keep everything moving in today's data-driven era. Following are the data is playing notable roles in Fintech.

2.1 Enhanced Customer Segmentation:

Today's digital era, Fintech organizations demand the application of advanced data analysis and mining techniques to deliver outstanding customer service. With it, Fintech firms can establish comprehensive user profiles and improve customer segmentation leading to contact products that are tailored for them. Fintechs who provide real value to their customers do so by understanding their customers' needs and preferences through data-driven insights, resulting in improved customer service, better user experience and increased customer satisfaction [4].

2.2 Services Focused on Customers:

Fintech companies are compelled to adopt a data-driven customer-centric approach. Data provides rich insight into user preferences, spending patterns, and financial aspirations, helping firms to anticipate customer needs. Armed with this data-driven intelligence, Fintechs are able to provide tailored services, improving the user experience and paving the way for smoother, more efficient financial navigation [6].

2.3 Fraud Exposure and Security System:

The implementation of the advanced data can help to form complex scam detection algorithms and robust payment systems. These technologies allow Fintech companies to quickly detect strange behaviors, protecting against cyber threats and ensuring continuity of customer transactions [6].

2.4 Optimizing Operations:

Utilizing Data enables Fintech firms to make issues like risk assessment, loan servicing, and human resources more efficient. Making structured data available in real time leads to better decision-making, as employees are able to process customer cases in a timely manner. Increasing operational efficiency accelerates internal processes, improves customer service, marketing, and company business growth and the processes of data analysis in the field of risk management [4].

2.5 Credit Risk Assessments:

Historically, credit risk evaluations took long periods of time and were inefficient because of a lack of data. Credit assessments of this magnitude would traditionally take weeks at best, but data coupled with AI technologies have revolutionized the charge by facilitating embargoed data-informed credit assessments. Fintech firms can now reduce exposure to risk, improve the quality of lending decisions achieved, and exceed traditional patterns of banking by offering timely and accurate assessment of the likelihood of a borrower to in default [4].

Data plays an essential role in fintech marketing by offering valuable insights into customer behavior, industry trends, and campaign outcomes. By analyzing transaction data, demographics, and engagement metrics, fintech companies can optimize marketing strategies and create more accurate customer segmentation. Additionally, data-driven approaches help in fraud detection and advanced credit risk assessments, improving both financial security and operations. Leveraging these insights not only enhances decision-making but also fosters business growth in an increasingly competitive fintech environment.





www.ijirset.com | A Monthly, Peer Reviewed & Refereed Journal | e-ISSN: 2319-8753 | p-ISSN: 2347-6710 |

Volume 14, Issue 3, March 2025

|DOI: 10.15680/IJIRSET.2025.1403006|

III. PRIMARY OBJECTIVES OF DATA-DRIVEN MARKETING STRETEGIES

According to Edgar [7], the main goal of a data-driven marketing strategy should be as follows.

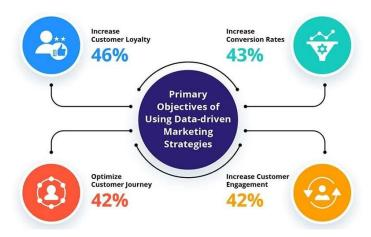


Figure 2: Primary Objectives of Using Data-driven Marketing Strategies [7]

Above figure provides an overview of the main goals that organizations strive to attain through their data-driven marketing efforts. The Key Focus at the Core The central theme is around data and marketing, that leads to four major objectives.

- **3.1 Enhancing Customer Loyalty (46%)** Data-driven strategies allow for personalized interactions and focused engagement, nurturing long-term customer loyalty. Understanding of customer needs improves retention and brand loyalty.
- **3.2 Improving Conversion Rates (43%)** Improving conversion rates is a major component of data-driven marketing and can be accomplished through more accurate audience targeting, campaign optimization, and performance analytics. Marketers are able to collect and analyze real time responses of customers which allows them to be timely and scalable with their marketing strategies, ensuing in maximum sales efficiency.
- **3.3 Optimizing the Customer Journey (42%)** Data analytics enables businesses to understand the customer journey, which, in turn, allows for refinement and personalization of experiences throughout every touchpoint. This encompasses behavioral analysis, predicting customer needs, and maintaining a smooth transition from awareness to post-purchase make sure.
- **3.4 Increasing Customer Engagement (42%)** The right utilization of data aids in improving customer interactions through different conduits. This enables businesses to develop tailored content and marketing approaches that lead to improved engagement and brand loyalty.

IV. DATA-DRIVEN MARKETING - KEY CHALLENGES AND CONSIDERATIONS

As great as data-driven marketing is, it does come with a few challenges organizations will need to overcome. However, to utilize data effectively, there are challenges to data quality, data integration, data privacy and analytical complexity. In the below, we explore some of the key challenges around data driven marketing trends, and strategies to assuage them [1].





www.ijirset.com | A Monthly, Peer Reviewed & Refereed Journal | e-ISSN: 2319-8753 | p-ISSN: 2347-6710 |

Volume 14, Issue 3, March 2025

|DOI: 10.15680/IJIRSET.2025.1403006|

4.1 Data quality and reliability

Challenge: If data is not accurate or complete, insights can be flawed and a lot of misguided decisions will be made. Additionally, consolidating data from diverse sources would introduce inconsistencies or discrepancies that may hinder in developing a comprehensive and cohesive device [9].

Solution: To mitigate data quality issues, organizations need to have a strong data governance in place. Implementing well-defined data quality metrics, integrity checks, and periodic audits can ensure that the data remains accurate and consistent. This, along with the implementation of advanced data management tools and systems, effectively organizes, structures and retains actionable data for strategic decision-making [9].

4.2 Security and Privacy Concerns

Challenge: With the ubiquity of data collection and analysis, consumers are beginning to ask questions about the privacy and security of their personal information. Not complying with data protection regulations and not practicing secure data management can lead to a loss of customer trust and expose businesses to substantial legal and financial risks [8].

Solution: Responding to these challenges, organizations should ensure transparency and provide informed consent protocols on data collection and utilization. For example, encryption, access controls, and regular security audits help protect customer data from breaches and unauthorized access. Additionally, ensuring compliance with relevant privacy regulations, such as the General Data Protection Regulation (GDPR) and the California Consumer Privacy Act (CCPA), not only alleviates legal risks but also strengthens brand reputation and fosters long-term customer relationships [8].

4.3 Constructing a Data-Driven Organizational Culture

Challenge: Finding solutions to data-driven culture often requires organizational cultural change. He focuses on breaking down department silos, create collaboration between teams, and implement data-driven decision making throughout the organization. Data-driven marketing implementation can face serious challenges from resistance to change and people lacking data literacy within the organization [1].

Solution: Building data literacy initiatives for employees at all levels of the organization is key to building a data-driven culture. Training should also involve the staff working under these managers to also become familiar with the data analysis tools, techniques, and best practices that will help them become familiar with the process of making data-informed decisions. Moreover, this cultural shift is enabled by promoting cross-functional collaboration and emphasizing data-driven decision-making. Above all, effective data-driven marketing is highly contingent on leadership buy-in and clear communication of how important data-driven opportunities can create change in the organization and why they should take precedence [1].

To overcome the challenges in data-driven marketing, organizations should focus on improving data quality, addressing security concerns, and fostering a data-driven culture. For data quality, companies should implement strong governance structures, setting data quality metrics, and conducting regular audits. To tackle privacy concerns, businesses should prioritize transparency, employ encryption, and ensure compliance with regulations like GDPR and CCPA. Creating a data-driven organizational culture can be achieved by training employees, encouraging cross-functional collaboration, and securing leadership support to make data-informed decision-making a core part of the organization.

V. KEY STRETEGIES IN DATA-DRIVEN MARKETING

Data-driven marketing is successful only when it formulates an effective marketing strategy by organization as per research done by 207 marketing experts by Goodfirms. It takes a leap of faith to forge ahead with data-driven marketing, given the massive amount of information that must be collected and vetted for relevance. For enterprises that are not yet technically literate, the transition can even seem daunting. Nonetheless, companies from all industries can minimize the disruption of this transition and use data to their advantage by implementing tools for data extraction, analysis or database management [10].

Data-driven marketing is not different - successful marketing strategies consist of several key components. According to survey data, the top three of the most effective factors are (1) Creating buyer personas and developing customer-



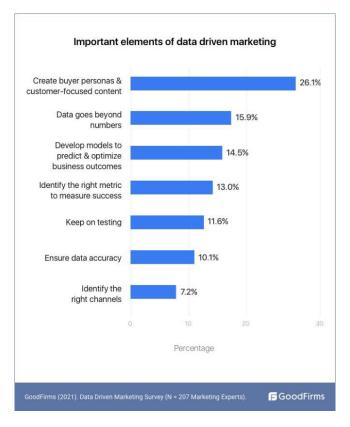


www.ijirset.com | A Monthly, Peer Reviewed & Refereed Journal | e-ISSN: 2319-8753 | p-ISSN: 2347-6710 |

Volume 14, Issue 3, March 2025

|DOI: 10.15680/IJIRSET.2025.1403006|

focused content (26.1%), (2) Understanding that the data are more than numbers (15.9%), and (3) Providing predictive models and improving business decision-making (14.5%) [10].



Important elements of Data Driven Marketing [10]

5.1 Developing buyer personas and creating customer-centric content

A successful marketing plan cannot rely solely on data. Instead, meaningful insights emerge from a deep understanding of the ideal customer. To do so, organization need to create buyer personas that are in-depth portrayals of their ideal customers. These buyer personas are created based on crucial data: customer behaviors, preferences, buying habits, demographic background. Once defined, buyer personas help marketers to create personalized, customer-centric content that resonates with and engages their audience [10].

5.2 Data as More Than Just Numbers - 15.9% of Marketers Agree

Marketers must understand data beyond its number if they want a data-driven marketing strategy to work well with the best user experience possible - 15.9 percent of them agree with this statement. Without context and meaning, numbers by themselves lead to inaction. Now, to do this, marketers will need to define the goals and objectives they want to focus on, as well as the key performance indicators (KPIs) that will have an impact on those goals. When you know how these KPIs drive your progress - positively or negatively - data points become more than just figures on a spreadsheet; they transform into valuable insights that guide strategic decisions [9]. Used correctly, data is a commodity that provides insight that sets the stage for successful marketing. Rather than viewing data as simply a means to an end, businesses need to treat data-driven marketing as a holistic approach. Smart use of data is key to getting the greatest return on investment (ROI) [11].

5.3 14.5% Advocate for Predictive Models to Optimize Business Performance

Creating predictive models to improve business outcomes is another important component of a successful data driven marketing strategy. The digital era provides marketers with more measurable and refinedness, thanks to analytics and technology according to 14.5% of marketers. Data is the basis on which all things depend, predictive model allows the business to predict time trends and performance. But creating an effective model doesn't start with the data, it starts





www.ijirset.com | A Monthly, Peer Reviewed & Refereed Journal | e-ISSN: 2319-8753 | p-ISSN: 2347-6710

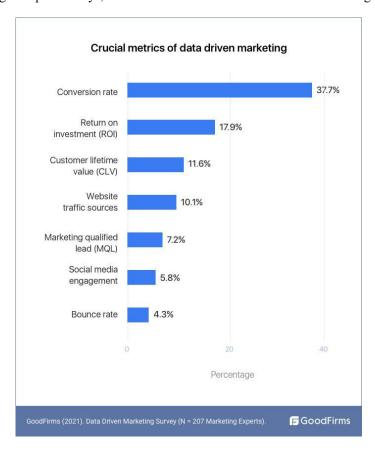
Volume 14, Issue 3, March 2025

|DOI: 10.15680/IJIRSET.2025.1403006|

with finding opportunities in the business. After defining these opportunities, predictive models can be used to improve decision-making and optimize overall business performance [10].

VI. KEY METRICS FOR DATA-DRIVEN MARKETING

Monitoring the right metrics is essential for steering a marketing campaign toward success. While many metrics are available, some hold greater significance than others. Focusing on the wrong ones can lead to ineffective strategies and wasted efforts. According to expert surveys, the most critical metrics in data-driven marketing are as below [10].



Crucial metrics of Data Driven Marketing [10]

6.1 Conversation Rate

According to research, 37.7% of marketers identify conversion rate as the most crucial metric in data-driven marketing. It tells you how good the content and the campaigns are at making users do things that can help to enhance your business revenues. So, if a landing page for a gated ebook receives good traffic but few downloads, then the low conversion rate indicates a problem in the form or user experience. Marketers can identify and instead of this friction areas and optimize them for seamless conversion leading to reduced cost of online marketing per cost per acquisition. Below are common strategies for improving conversion rates [10].

- Customer journey scrutiny
- A/B testing
- Usability testing
- Website personalization
- Cart abandonment examination





www.ijirset.com | A Monthly, Peer Reviewed & Refereed Journal | e-ISSN: 2319-8753 | p-ISSN: 2347-6710 |

Volume 14, Issue 3, March 2025

|DOI: 10.15680/IJIRSET.2025.1403006|

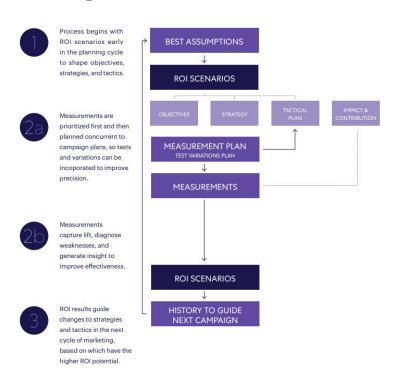
Fintech companies should monitor conversion rates at various stages, including website visits, account creation, KYC verification, and the first transaction. Tracking these stages helps identify where users may be dropping off, allowing businesses to pinpoint and address potential bottlenecks in the processes [10].

6.2 Return on Investment (ROI)

According to the survey, 17.9% of respondents consider Return on Investment (ROI) a vital metric in data-driven marketing. ROI allows businesses to assess how their marketing efforts affect overall profitability. Marketers can plant future budgets based on strategy success by analyzing ROI at a campaign or program level. True marketing ROI goes beyond revenue too - it encompasses improvements in customer satisfaction, engagement and brand awareness [10]. The most successful companies don't only measure ROI to see what works - they measure to figure out what works best. And their aim is not to provide a good case for ROI but to continuously improve upon it. Use macro and micro management to improve the marketing ROI - plan out what to do, do it, and then close the loop. This includes below major tasks [13].

- Establishing clear targets and ROI estimates from day one
- Designing campaigns that deliver measurable results
- Building data-informed decisions that drive marketing effectiveness Below figure represents Marketing ROI management process.

Marketing ROI Management Process



Marketing ROI Management Process [13]

Below figure represents general example of the ROI calculation for the organization, which describe various marketing expenses, conversion rate, NPV, gross margin, campaign development protocol and based on that how to calculate the return on the investment.





www.ijirset.com | A Monthly, Peer Reviewed & Refereed Journal | e-ISSN: 2319-8753 | p-ISSN: 2347-6710

Volume 14, Issue 3, March 2025

|DOI: 10.15680/IJIRSET.2025.1403006|

Basic ROI calculation

MARKETING EXPENSES	5	MARKETING IMPACT	QTY.
Campaign Development	\$25,000	Targeted Reach	27,000
Mass Media	\$100,000	% Convert to Sale	2.2%
Direct Marketing	\$40,000	Incremental Sales	594
Total Marketing Budget	\$165,000	Net Present Value per New Sale	\$875
MARKETING STAFF EXPENSE		Incremental Revenue	\$519,750
Number of Staff Days	6.25		
Average Daily Rate	\$450	Average Gross Margin %	38.0%
Total Staff Expense	\$2,813	Profit from Incremental Sales *	\$197,505
Total Marketing Investment	\$167,813	Incremental Gross Margin	
Gross Margin - Marketing Investment		Return (i.e., Net Profit)	\$29,693
Return / Marketing Investment		ROI	17.7%

Basic ROI calculation [13]

6.3 Customer Lifetime Value (CLV):

The third most important aspect of data-driven marketing is customer lifetime value (CLV). It predicts the total revenue a customer will generate throughout their entire relationship with a business. So, if a customer pays \$10 once a year for the next ten years, their CLV is \$100, before acquisition costs. Depending on your business model, CLV can also be calculated across the company and by historical or predictive methods. Organization should follow below business model to enhance CLV [10].

- Segment email and SMS lists
- Leverage the freemium model
- Drive traffic from social media
- Enhance the buying experience
- Implement loyalty programs

6.4 Website Traffic Sources

This metric tells you where your website visitors come from: search engines, social media platforms, direct website visits, or paid advertisements. Knowledge of how leads originated allows entrepreneurs to distribute resources wisely, maximizing the conversion channels that deliver the most valuable leads [15].

6.5 Marketing Qualified Leads (MQLs)

MQLs refer to prospects that have shown interest in a company's products or services but have not converted yet. These leads may have interacted with content, downloaded resources, or contributed to newsletters, making them prime targets for nurturing campaigns designed to move them down the sales funnel.

6.6 Social Media Engagement

These metric measures audience engagement with a brand's content around a particular social media platform (likes, comments, shares, follower growth, etc.) When people engage, that means your messaging speaks to them, and the brand gets visibility, you form a community as well [15].





www.ijirset.com | A Monthly, Peer Reviewed & Refereed Journal | e-ISSN: 2319-8753 | p-ISSN: 2347-6710 |

Volume 14, Issue 3, March 2025

|DOI: 10.15680/IJIRSET.2025.1403006|

6.7 Bounce Rate

Bounce rate refers to the percentage of visitors who leave a specific website without doing anything further, such as visiting additional pages or interacting with content. A high bounce rate can be a sign that the website's content is not aligning with what visitors are looking for, or that the user experience could be optimized [15].

VII. FUTURE TRENDS IN DATA-DRIVEN MARKETING

The marketing industry is rapidly changing due to the ever-increasing amount of data available. This kind of rapid transition also makes it difficult for marketers to remain aware of the latest industry trends. Keeping up-to-date with new strategies is crucial to achieve maximum impact with data-driven marketing [10]. below is an expert take on key trends driving data led marketing.

7.1 Omnichannel Marketing

In fact, Omnichannel marketing should be able to present a unique degree of consistency to ensure an enhanced customer experience across platforms and devices. When paired with data driven marketing, it enables businesses to interact in ways unique to the individual. One important technique is identity resolution, which helps identify customers and their actions across different channels to ensure integrated marketing efforts. For businesses automating omnichannel campaigns - first identify the relevant data sources and understand how customers use those sources. Then ensure accurate data attribution for deriving accurate insights and continuous validation to keep data high-risk and reliable. This method allows companies to enhance customer experience and derive the analysis-based decision [10].

7.2 Increasing Use of Predictive Analytics

With predictive analytics taking center stage. This technique applies data, algorithms and machine learning to predict future events from historical trends. The increasing availability of data of various types, the growth in demand for actionable insights, easily accessible software, and the need to stay competitive in a challenging economic environment are driving more and more companies to adopt predictive analytics [10]. Predictive analytics allows businesses to forecast customer behavior and formulate strategic plans ahead of changes instead of responding to them after changes take place. Data can be used to drive insights, inform decision making, create personalized customer experiences, and hold a competitive position in the market. This helps make operations more efficient, and has a positive impact on customer satisfaction [15].

7.3 Personalized User Experiences

As customers encounter content on multiple platforms, personalized content is essential in capturing their attention. 90% of top marketers also agree that personalization is integral to driving business profitability. Yet, there are still many marketers who are not taking full advantage of its capability. Personalization isn't just addressing a customer by their name in an email - it's delivering distinctive, on-site experiences for each customer. For example, targeting customers with products they have already looked for or purchased, will increase relevance. Customized email subject lines that reflect the interests of the reader can also help achieve more engagement. Personalized Marketing Enhances Conversions Since Customers are Recognized as Human Beings Rather Than Just demographics [10].

7.4 Increasing Importance of First-Party Data

First-party data, information gathered directly from customers with their consent – is increasingly essential to marketers, as privacy concerns grow and the collection of third-party data becomes harder. Input data consists of information collected through various mediums such as websites, surveys, and even feedback from consumers, which can provide insights into customer needs and the means to foster business growth [9]. First-party data is reliable and cost-effective, giving businesses insights they can count on. This data helps companies to optimizing the user experience on their websites, enhancing pay-per-click (PPC) advertising, and developing marketing lists for email & SMS campaigns. Businesses must also ensure that customers can opt-out of their communication to build trust and avoid conflicts [10].

7.5 Artificial Intelligence and Machine Learning

Data serves as the backbone of every successful marketing campaign; it helps businesses to shift from reactive approaches to proactive decision making. Leading agencies use data analytics to predict trends instead of tracking them. AI-powered systems allow marketing departments to monitor campaign performance in real-time, understand





www.ijirset.com | A Monthly, Peer Reviewed & Refereed Journal | e-ISSN: 2319-8753 | p-ISSN: 2347-6710 |

Volume 14, Issue 3, March 2025

|DOI: 10.15680/IJIRSET.2025.1403006|

what is working and what is not, and optimize performance and budget allocation accordingly in near-real time [12]. These include AI and machine learning, which analyze massive amounts of data to identify customer trends and predict future behavior, and optimize marketing efforts. By doing so, such technologies provide increased accuracy in identifying relevant audiences, ensure tailored customer experiences, and improve the effectiveness of the campaign. With the help of AI insights, companies can enhance their marketing strategies and gain better engagement and conversion rates [4].

The marketing industry is rapidly evolving with the increased availability of data, making it crucial for businesses to stay updated on emerging trends. Omnichannel marketing, predictive analytics, and personalized user experiences are key strategies driving data-led marketing. Growing importance of first-party data and the use of AI and machine learning will continue to shape marketing efforts, providing businesses with the tools to improve customer engagement and optimize campaigns. To stay competitive, companies must adapt and leverage these data-driven trends effectively.

VIII. CONCLUSION

Data driven marketing is an integral part of modern marketing strategies, enabling businesses to better understand customer behaviors and make data-oriented decisions. By using data analytics, businesses can develop targeted campaigns based on the preferences, interests, and buying habits of customers. It makes marketing efforts not only more effective but also more efficient, as businesses can devote resources to the channels and strategies that deliver the best results.

In addition, data analysis empowers marketers to engage in ongoing optimization of their strategy, quickly pivoting to meet evolution in consumer tendencies and shifting market landscapes. By having real-time insight, businesses can tweak their messaging, tailor customer interactions, and improve overall engagement. By utilizing accurate and relevant data, companies will establish a competitive edge, develop brand loyalty, and increase conversion rates and revenue.

In an increasingly digital and data-driven landscape, the success of marketing initiatives depends on the ability to interpret and apply data effectively. Companies that follow the data-driven approach in making decisions can not only enhance customer satisfaction but also sustainable long-run growth through evidence-based marketing strategies.

REFERENCES

- [1] Salesforce, "Data Driven Marketing," 2025. [Online]. Available: https://www.salesforce.com/marketing/data-driven-marketing/#what
- [2] Jinjin Zhao, "A Study of Data-Driven Financial Marketing Strategies," 2024. [Online]. Available: https://www.clausiuspress.com/assets/default/article/2024/02/18/article_1708264029.pdf
- [3] Rosario Alberico et al., "How has data-driven marketing evolved: Challenges and opportunities with emerging technologies, International Journal of Information Management Data Insights Volume 3, Issue 2," 2023. [Online]. Available: https://www.sciencedirect.com/science/article/pii/S2667096823000496?ref=pdf_download&fr=RR-2&rr=91a3cd91087f32d2
- [4] FasterCapital, "Fintech startup marketing strategy: Data Driven Marketing: Unlocking Success for Fintech Startups," 2024. [Online]. Available: https://fastercapital.com/content/Fintech-startup-marketing-strategy--Data-Driven-Marketing--Unlocking-Success-for-Fintech-Startups.html#Introduction-to-Data-Driven-Marketing-in-Fintech
- [5] Deborah, "The Role of Data in a Fintech Marketing Strategy," 2023. [Online]. Available: https://fintechcontentmarketing.com/the-role-of-data-in-a-fintech-marketing-strategy
- [6] Zeidy, Ibrahim, "The Role of Financial Technology (FINTECH) in Changing Financial Industry and Increasing Efficiency in the Economy," 2021. [Online]. Available: https://www.comesa.int/wp-content/uploads/2022/05/The-Role-of-Financial-Technology.pdf
- [7] Edger Abong, "Data-Driven Marketing: 4 Strategies for Measurable Success," 2024. [Online]. Available. https://influno.com/data-driven-marketing
- [8] Mason, Aiden, "Unleashing the Power of Data-Driven Marketing: Key Benefits and Overcoming Challenges," 2024. [Online]. Available: https://blog.medicoleads.com/what-is-data-driven-marketing
- [9] West Virginia University, "What is Data-Driven Marketing?," 2024. [Online]. Available: https://online.wvu.edu/blog/communications/what-is-data-driven-marketing





www.ijirset.com | A Monthly, Peer Reviewed & Refereed Journal | e-ISSN: 2319-8753 | p-ISSN: 2347-6710 |

Volume 14, Issue 3, March 2025

|DOI: 10.15680/IJIRSET.2025.1403006|

- [10] Raymond Mark, "Data Driven Marketing: Metrics, Important Elements & Trends," 2025. [Online]. Available: https://www.goodfirms.co/resources/data-driven-marketing-metrics-elements-and-trends
- [11] Singh K, "A Definitive Guide: What Is Data-Driven Marketing And Why Is It Important?" 2025. [Online]. Available: https://www.b2bmarketing.net/what-is-data-driven-marketing
- [12] Owen John, "The Power of Data-Driven Marketing in Fintech," 2024. [Online]. Available: https://easychair.org/publications/preprint/fvsx
- [13] Marketo an Adobe Company, "The Definitive Guide to Marketing Metrics and Analytic," [Online]. Available: https://resources.martechseries.com/mts-whitepapers/15857-The-Definitive-Guide-Marketing-Metrics-Analytics-R3.pdf
- [14] TDI Insights, "Data Driven Marketing Statistics, Trends and Best Practices," 2020. [Online]. Available: https://www.tdinsights.com/infographics/data-driven-marketing-stats-trends
- [15] Sivzattian, Sylva, "What Is Data-Driven Marketing?," 2025. [Online]. Available: https://agencyanalytics.com/blog/data-driven-marketing











INTERNATIONAL JOURNAL OF INNOVATIVE RESEARCH

IN SCIENCE | ENGINEERING | TECHNOLOGY







📵 9940 572 462 💿 6381 907 438 🔀 ijirset@gmail.com

