

International Journal of Innovative Research in Science,

Engineering and Technology

(ISO 3297: 2007 Certified Organization) Vol. 2, Issue 8, August 2013

A Stupendous Assessment of Uncatalysed Bromate Oscillator System Highlighting the Thermal Effect On Oxidative Bromination of P-Sulphonic Phenol by Acidic Bromate

Dr.Archana Garg¹

Department of Chemistry, Maharshi Dayanand University, Haryana, India¹

Abstract: p-Sulphonic phenol-Sulphuric acid-Bromate system is a one the most renowned uncatalysed Bromate Oscillator (UBO). This system is extremely sensitive to an increase in temperature and is manifested as changes in its various parameters. It was observed during present work that the temperature increase also changes the various parameters *viz.* induction period, Number of oscillations, time of last oscillation, time for colourisation of reaction mixture. Interestingly it was also noted that the period of oscillations has shown a considerable decrease.

Keywords: Uncatalysed bromate Oscillator (UBO), p-Sulphonic phenol, thermal, energy of activation, colour change

I. INTRODUCTION

Chemical oscillating reactions have attracted the attention of researchers for many years because of their challenging chemistry and their wealth of dynamic behaviour. ¹⁻⁴Belousov-Zhabotinsky reaction is one of the most studied chemical oscillatory reactions which uses aliphatic (malonic acid, citric acid etc.) or aromatic compounds (polyphenols and aniline derivatives). The BZ reaction with aliphatic substrate needs a catalyst like cerium, ferroin, etc, while BZ reaction with aromatic substrates commonly known as UBOs do not need a catalyst as the role of catalyst is taken over by the quinone/semiquinone produced in the reaction mixture during oxidation⁵. But presence of BZ catalyst has a pronounced effect on the uncatalysed system. Temperature has a marked effect on the UBOs ^{6,7}.

We studied the influence of temperature on the p-Sulphonic phenol-Bromate-Sulphuric acid system without catalyst⁸. Experiments were carried out to see the effect of temperature on this system at the optimum concentration conditions i.e. at [p-sulphonic phenol] = 0.020 M, $[H_2SO_4] = 1.44 \text{ M}$, $[BrO_3^-] = 0.032 \text{ M}^8$. The results show that in general the induction period (t in), number of oscillations, amplitude of oscillations, total duration of oscillation, period of oscillation (tp) vary significantly on changing the temperature. In p-Sulphonic phenol system raising the temperature from 303 K caused the induction period, number of oscillations and oscillation period decrease whereas there is no significant effect on amplitude of oscillations.

The details of these effects are as follows:

II. EFFECT OF TEMPERATURE ON INDUCTION PERIOD

The results show that the induction period (t $_{in}$) depend greatly on temperature. Raising the temperature made the induction period decrease (Table 1, Fig 1). For the appearance of first oscillation a critical concentration of bromo derivatives is to be accumulated in the reaction mixture. It is the rate of bromination which increases with the increase in temperature and the critical concentration of bromo derivatives is achieved at an early time thereby decreasing the induction period. Such a decrease in the induction period implies the involvement of the bromo derivative as an intermediate in the overall reaction^{7, 10-12}.



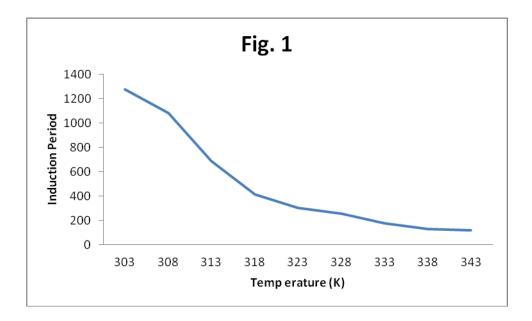
International Journal of Innovative Research in Science, Engineering and Technology

(ISO 3297: 2007 Certified Organization)

Vol. 2, Issue 8, August 2013

Table 1 Effect of Temperature on Induction Period at [p-sulphonic phenol] = 0.020 M, $[H_2SO_4] = 1.44 \text{ M}$, $[BrO_3^-] = 0.032 \text{ M}$

TEMPERATURE (K)	INDUCTION PERIOD (SECONDS)
303	1275
308	1085
313	685
318	415
323	305
328	255
333	175
338	130
343	117



III. EFFECT OF TEMPERATURE ON TOTAL NUMBER OF OSCILLATIONS AND TOTAL DURATION OF OSCILLATIONS

The number of oscillations and total duration of oscillations to occur decrease with the augmentation in the temperature from 303 K to 343 K (Table 2, 3, Fig 2, 3). In this system number of oscillations decreases with the increase of temperature and at 70 $^{\circ}$ c more or less chaotic oscillations were recorded. At higher temperature the system being



International Journal of Innovative Research in Science, Engineering and Technology

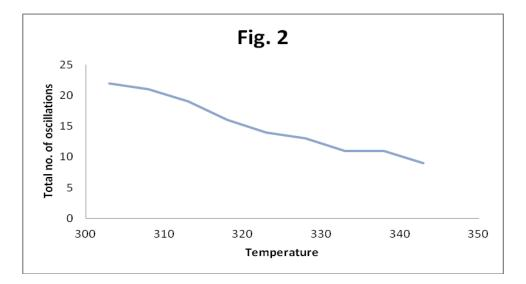
(ISO 3297: 2007 Certified Organization)

Vol. 2, Issue 8, August 2013

closed, is driven more quickly to thermodynamic equilibrium; hence the decrease in the number of oscillations can be attributed to the fast consumption of substrate.

Table 2 Effect of Temperature on Total number of Oscillations at [p-sulphonic phenol] = 0.020 M $, [H_2SO_4] = 1.44 M , [BrO_3^-] = 0.032 M$

TEMPERATURE (K)	TOTAL NUMBER OF OSCILLATIONS
303	22
308	21
313	19
318	16
323	14
328	13
333	11
338	11
343	9





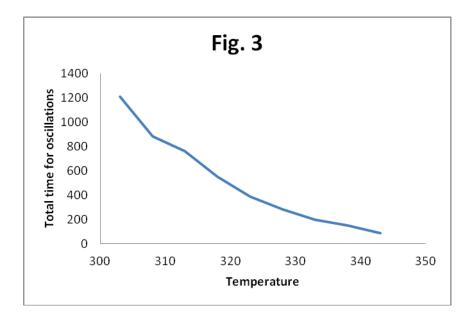
International Journal of Innovative Research in Science, Engineering and Technology

(ISO 3297: 2007 Certified Organization)

Vol. 2, Issue 8, August 2013

Table 3 Effect of Temperature on Total time for Oscillations at [p-sulphonic phenol] = 0.020 M $, [H_2SO_4] = 1.44 M , [BrO_3^-] = 0.032 M$

	TOTAL DUDATION FOD
TEMPERATURE (K)	TOTAL DURATION FOR
	OSCILLATION (SECONDS)
303	1010
	1210
308	222
	880
313	
	760
318	
	550
323	207
	385
328	200
	280
333	• • • •
	200
338	
	150
343	
2.13	90



IV. EFFECT OF TEMPERATURE ON COLOUR OF SOLUTION

Bromate imparts colour to the system by forming bromo derivatives of the substrate which subsequently releases bromide ions on oxidation of bromo derivatives. It is evident from a gradual colour change as reported. (Table 4, Fig 4, 5, 6). It is interesting to observe that Bromate solution is the last constituent added to the reaction mixture and bromination of substrate start very quickly. Major portion of substrate gets brominated before the commencement of



International Journal of Innovative Research in Science, Engineering and Technology

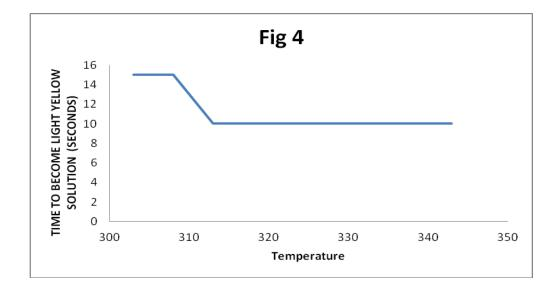
(ISO 3297: 2007 Certified Organization)

Vol. 2, Issue 8, August 2013

first oscillation^{5, 6}. Progressively the colour of the reaction mixture becomes orange from light yellow, dark yellow, light brown and dark brown. In the present system longest time taken by the system to become orange is at 308 K. while temperatures above and below this temperature it takes lesser time. From the mechanistic point of view, the FKN mechanism seems to be satisfactorily consistent with our system ^{13,14}.

Table 4 Effect of Temperature on Colour of the solution at [p-sulphonic phenol] = 0.020 M, $[H_2SO_4] = 1.44 \text{ M}$, $[BrO_3^-] = 0.032 \text{ M}$

TEMPERATURE	TIME TO	TIME TO	TIME TO	TIME TO
(K)	BECOME LIGHT	BECOME DARK	BECOME BROWN	BECOME
	YELLOW	YELLOW	SOLUTION	ORANGE
	SOLUTION	SOLUTION	(SECONDS)	SOLUTION
	(SECONDS)	(SECONDS)		(SECONDS)
303	15	45	115	520
308	15	60	120	545
313	10	45	140	460
318	10	50	115	210
323	10	30	45	200
328	10		40	120
333	10		35	90
338	10		35	60
343	10		35	70

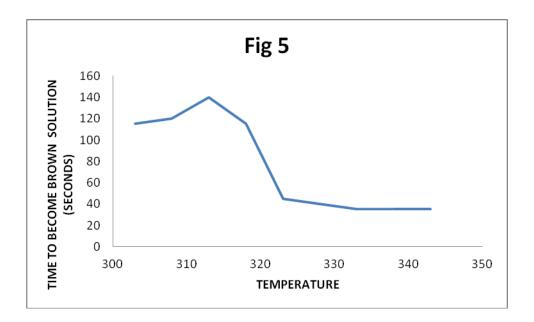


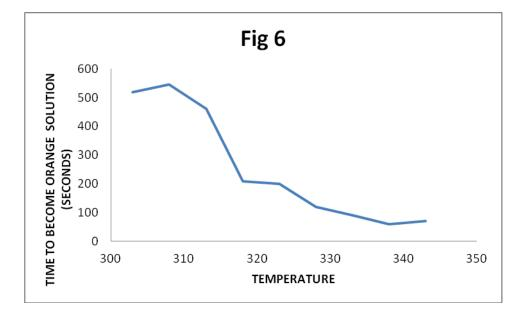


International Journal of Innovative Research in Science,

Engineering and Technology

(ISO 3297: 2007 Certified Organization) Vol. 2, Issue 8, August 2013







International Journal of Innovative Research in Science, Engineering and Technology

(ISO 3297: 2007 Certified Organization)

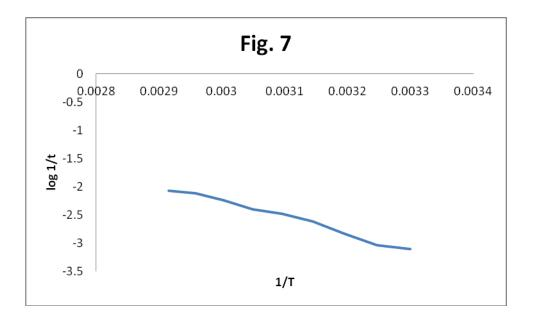
Vol. 2, Issue 8, August 2013

V. CALCULATION OF ENERGY OF ACTIVATION

apparent energy of activation is calculated from the slope of the graph between 1/T vs log 1/t where 'T' is the temp on absolute scale and 't' is the Induction period, time for a fixed number of oscillations (nine oscillations) and total time of oscillations. (Table 5, 6, 7, Fig 7,8,9)

Table 5 Calculation of Apparent Energy of Activation (Induction Period) at [p-sulphonic phenol] = 0.020 M, [H₂SO₄] = 1.44 M, [BrO₃⁻] = 0.032 M

1/T	log 1/t (ip)
0.00330033	-3.105510185
0.003246753	-3.035429738
0.003194888	-2.835690571
0.003144654	-2.618048097
0.003095975	-2.484299839
0.00304878	-2.40654018
0.003003003	-2.243038049
0.00295858	-2.113943352
0.002915452	-2.068185862





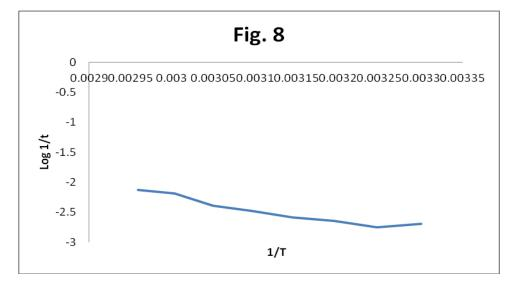
International Journal of Innovative Research in Science, Engineering and Technology

(ISO 3297: 2007 Certified Organization)

Vol. 2, Issue 8, August 2013

Table 6 Calculation of Apparent Energy of Activation (for first nine oscillations) at [p-sulphonic phenol] = 0.020 M, $[H_2SO_4] = 1.44 \text{ M}$, $[BrO_3^-] = 0.032 \text{ M}$

1/T	log 1/t 9
0.00330033	-2.69019608
0.003246753	-2.752048448
0.003194888	-2.648360011
0.003144654	-2.591064607
0.003095975	-2.477121255
0.00304878	-2.389166084
0.003003003	-2.190331698
0.00295858	-2.130333768



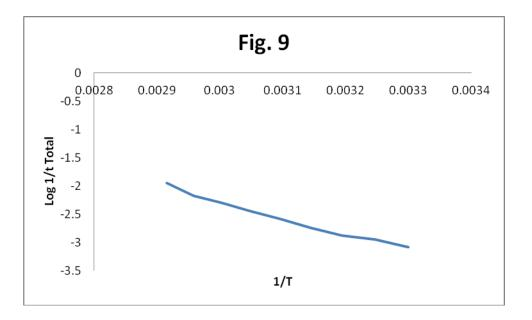
 $\label{eq:calculation} Table \ 7 \ Calculation \ of \ Apparent \ Energy \ of \ Activation \ (for \ all \ oscillations) \ at \ [p-sulphonic \ phenol] = 0.020 \ M \quad , \\ [H_2SO_4] = \ 1.44 \ M \quad , \ [BrO_3^-] = 0.032 \ M \quad . \\$

1/T	Log 1/t
0.00330033	-3.08278537
0.003246753	-2.944482672
0.003194888	-2.880813592
0.003144654	-2.740362689
0.003095975	-2.58546073
0.00304878	-2.447158031
0.003003003	-2.301029996
0.00295858	-2.176091259
0.002915452	-1.954242509



International Journal of Innovative Research in Science, Engineering and Technology

(ISO 3297: 2007 Certified Organization) Vol. 2, Issue 8, August 2013



The apparent activation energy Ea(induction period) was calculated from slope of the curve and is found to be 55.287 kJ mol⁻¹, and that of oscillation period for total oscillations Ea(Total oscillations) was 54.705 kJ mol⁻¹, while the apparent energy of activation for first 9 oscillations was found to be 35.303k J mol⁻¹. This data shows that the apparent energy of activation for induction period is slightly higher than the overall apparent energy of activation, although they could explain the difficulty degree of overall elementary reactions, Ea (induction) is comparable to Ea (Total oscillations), they could illustrate the induction reaction is no more easier than that oscillation reaction which could be due to the presence of –sulphonic acid group at the para position. However the Ea value for first 9 oscillations is quite less.

REFERENCES

- Geest, T., Olsen, L.F., Steinmets, C.G., Larter, R., Shafer, W.M., 'Nonlinear Analyses Of Periodic And Chaotic Time Series From The Peroxidase-Oxidase Reaction', J. Phys. Chem., Vol. 97, pp.8431, 1993.
- Strizhak, P.E., Didenko, O.Z., Ivashchenko, T.S., 'Determination of Traces of Thallium using the Transient Chaotic Regime in the Belousov– Zhabotinskii Oscillating Chemical Reaction', Anal. Chim. Acta, Vol. 428, Issue 1, pp.15-21, 2001.
- Sasaki, Y., 'Numerical Study on the Chaotic Response of the Minimal Chemical Oscillator to a Sinusoidal Perturbation', Bull.Chem.Soc.Jpn., Vol. 72, No. 12 pp.2607-2615. 1999.
- Yatsimirskii, K.B., Strizhak, P.E., Ivaschenko. S., 'Potential of chaotic chemical systems in nanotrace analysis based on the Belousov-Zhabotinskii reaction (bro(-)(3)-malonic acid-ferroin). Determination of manganese(II)', Talanta, Vol. 40, No. 8, pp.1227-32, 1993.
 Ramaswamy, R., Venkatachalam, S., and Sethuraman, S., 'A New Double Substrate Uncatalyzed Bromate oscillator react.Kinet.Catal.Lett.
- 5. Ramaswamy, R., Venkatachalam, S., and Sethuraman, S., 'A New Double Substrate Uncatalyzed Bromate oscillator react.Kinet.Catal.Lett. Vol. 74, No. 1, pp. 41-49, 200.
- Masood, A. N., Nadeem B. G., Rastogi, R. P., Peerzada, G. M., 'Effect of Temperature on Oscillatory Behaviour of the System Containing Isomers of Hydroxybenzoic Acid in Batch Reactor', E-Journal of Chemistry, Vol. 5, No. 4, pp.832-837, 2008.
- Gull, U., Peerzada G. M., Ganaie, N. B., Dhar, N. A., 'Effect of Initial Substrate Concentrations and Temperature on the Oscillatory Behavior of Phloroglucinol-Based Belousov–Zhabotinsky Reaction' Bull. Chem. Soc. Jpn., Vol. 86, No. 2, pp. 266–272, 2013.
- 8. Garg, A., 'Insights into Chemical Oscillatory Reactions through an Illustrious Case Study of p-Sulphonic Phenol: Sulphuric Acid: Bromate system research', Journal of Pharmaceutical, Biological and chemical sciences, Vol. 4, No. 2, pp. 1738-1743, 2013.
- 9. Zuzana, L., Adamckova, P., Sevck, F., 'Dynamic behavior during the oxidation of phenol with bromate in a closed reactor', New J. Chem., Vol. 25, pp. 487-490, 2001.
- 10. Tockstein, A., Handlrova, M., 'Study of the mechanism of the oscillating reaction between bromate and phenol', Collect . Czech. Chem. Commun., Vol. 47, No. 9, pp. 2454-65, 1982.
- 11. Orban, M., Szokan G., 'Intermediates and Products Formed During the Periodic Reaction Between Phenol and Bromate', ACH, Models in Chemistry, Vol. 132, No. 1-2, pp.179-189,1995.



International Journal of Innovative Research in Science, Engineering and Technology

(ISO 3297: 2007 Certified Organization)

Vol. 2, Issue 8, August 2013

- 12. Ganaie, N. B., Peerzada, G. M., 'Effect of Initial Reagent Concentrations on the Oscillatory Behaviour of the BZ Reaction in a Batch Reactor', International Journal of Chemical Kinetics, Vol. 41, Issue. 10, pp.650–657, 2009.
- Field, R. J., Koros, E., Noyes, R. M., 'Oscillations in Chemical Systems: Thorough Analysis of Temporal Oscillation in the Bromate-Cerium-Malonic Acid System' J. Am. Chem. Soc., Vol. 94, No. 25, pp.8649-8664, 1972.
- 14. Field, R. J., Noyes, R. M., 'Oscillations in Chemical Systems: Limit Cycle Behaviour in a Model of a Real Chemical Reaction', J. Chem. Phys., Vol. 60, No. 5, pp.1877-84, 1974.

BIOGRAPHY

Dr. Archana Garg is presently working as Associate Professor in Department of Chemistry, M.D. University Rohtak. She has worked on chemical oscillatory reactions since last 30 years. Moreover, she is also working on interdisciplinary aspects of chemistry especially heavy metal contamination in industrial sites. She has vast experience in chemistry and has published many papers in peer reviewed international journals of repute.

