

# International Journal of Innovative Research in Science,

Engineering and Technology (An ISO 3297: 2007 Certified Organization)

#### Vol. 2, Issue 10, October 2013

# PERFORMANCE ANALYSIS OF THE SINGLE BASIN DOUBLE SLOPE SOLAR STILL INTEGRATED WITH SHALLOW SOLAR POND

K. Shanmugasundaram<sup>\*</sup>, B. Janarthanan

<sup>\*</sup>Department of Physics, Karpagam University, Coimbatore, Tamilnadu, India,

**Abstract:** In this paper, an attempt has been made to enhance the productivity of the single basin double slope solar still integrated with shallow solar pond. The performance of the single basin double slope solar still integrated with shallow solar pond has been analyzed theoretically and experimentally. The experiments have been carried out from January to march 2012. The energy balance equations have been written for different temperature elements of the solar still such as glass cover, basin water and still basin. A computer program has been written for analytical solutions of the energy balance equations to evaluate the numerical results of the elements of the still. The productivity and efficiency of the solar still integrated with shallow solar pond has been found. It is found that the productivity of the solar still integrated with shallow solar pond is increased compared with the still without integration. The productivity of the solar still integrated with and without shallow solar pond is found to be 5.09 L/m<sup>2</sup>day and 3.17 L/m<sup>2</sup>day and the theoretical results are in good agreement with the experimental results.

Key words: Renewable Energy, Desalination, Solar Still, Shallow Solar Pond, Heat exchanger.

#### I. INTRODUCTION

Water is an essential for the maintenance of life and also the key to human's prosperity. Solar desalination method is a process of obtaining pure water from waste /brackish or saline water using solar energy. The instantaneous thermal efficiency of an active solar still has been presented by Tiwari *et al.*, [1] and inferred that the instantaneous thermal efficiency of the system decreases with an increase of collector area. The effect of coupling a flat-plate collector on the solar still productivity has been investigated experimentally by Badran and Al-Tahaineh [2]. It was found that the productivity of the solar still is increased by 36% when coupled with solar collectors. Velmurugan and Srithar [3] have presented a comparison between theoretical and experimental results of a mini solar pond assisted solar still. It has been found that the daily average production of solar still is increased. El-Sebaii *et al.* [4] have made an attempt to improve the productivity of the single effect solar still by integrating with shallow solar pond. The productivity and efficiency of the single effect solar still as stepped solar still and single basin solar still in series with a mini solar pond for the enhancement of productivity of solar still and found that the productivity of simple basin solar still have been increased significantly. The effect of coupling a flat-plate solar collector on the productivity of simple basin solar still have been increased by Jadhav Madhav [6]. It was found that the maximum hourly distillate water productivity of simple

Copyright to IJIRSET



### International Journal of Innovative Research in Science,

### **Engineering and Technology**

(An ISO 3297: 2007 Certified Organization)

#### Vol. 2, Issue 10, October 2013

basin solar still is  $0.389L/m^2hr$  and  $1.150L/m^2hr$  for solar still coupled with flat-plate collector. Kalidasa Murugavel *et al.*, [7] have studied the effect of minimum depth of water on the performance of the solar still by spreading different materials in the basin. It is found that the still with  $\frac{3}{4}$  in.size quartzite rock is the effective basin materials for increased amount of distillate output. Ei-Sebaii *et al.* [8] have enhanced the productivity of single basin solar stills especially during the night by coupling a shallow solar pond to the solar still and concluded that the daily productivity and efficiency of the solar still decreases with increase of water mass in the basin and mass flow rate of the water flowing over the basin liner of the still.

Panchal [9] has studied the effect of various parameters on the performance of single basin double slope solar still. The productivity has been increased by using black dye in the basin water, sprinkler to increase the condensation rate and lower depth of water. Sampathkumar *et al.*, [10] have studied the performance of the single basin solar still augmented with evacuated tubes and inferred that the daily production rate of the solar still is increased by 49.7% and increased by 59.48% by using black stones incorporated with evacuated tubes. Ajeet kumar [11] have made an attempt to find the optimum water depth and orientation for maximum yield of a double slope solar still. It has been concluded that the highest output corresponds to the minimum water depth and a gain of 60% to 65% of distillate output by orienting in the North-South directions. Sampathkumar *et al.*, [12] have made an attempt to investigate a newly deign solar still coupled with an evacuated tube collector. The maximum production rate of the solar still coupled with and without evacuated tube collector is found to be 7.03Kg/day and 3.225Kg/day. In the present work, an attempt has been made to improve the productivity of the double slope single basin solar still by integrating the shallow solar pond under the closed cycle mode of heat extraction. The performance of the solar still coupled with shallow solar pond has been investigated theoretically and experimentally.

#### **II. MATERIAL AND METHODS**

#### Design of the system

The proposed double slope single basin solar still is coupled with a shallow solar pond (SSP). The schematic diagram of the single basin double slope solar still integrated with shallow solar pond is illustrated in Fig 1. A galvanized iron sheet is used for fabricating the still basin with an area of  $1m^2$ . The bottom and sides of the basin are insulated by ply wood and glass wool to minimize heat losses. The glass cover of thickness 4mm is used as the condensing surface and the slope of the glass cover are fixed as  $11^\circ$  which is equal to the latitude of the location (Coimbatore). The surface of the basin is painted black for maximum absorption of solar radiation. The solar still is oriented in North-South direction to receive solar radiation throughout the working hours of the day.



### **Engineering and Technology**

(An ISO 3297: 2007 Certified Organization)

Vol. 2, Issue 10, October 2013

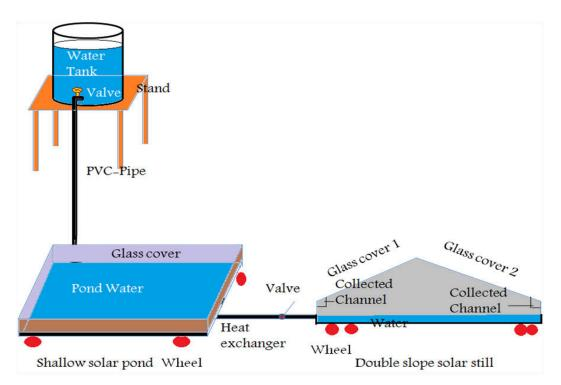


Fig.1. Schematic diagram of the single basin double slope solar still integrated with shallow solar pod

The shallow solar pond is fabricated by using galvanized iron sheet with depth of 0.06 m and area of the bottom surface  $1m^2$ , which act as an absorbing surface for incident solar radiation. The bottom and sides of the pond are thermally insulated using glass wool to minimize heat losses. The thermal conductivity of the glass wool is 0.038 W/m K. The top of the pond is covered by two glass covers of thickness 4mm and the gap between two glass cover is 0.03m. The lower glass cover is always in contact with water so that no evaporation of water occurs; hence the cooling effect due to water evaporation is prevented. A linear array heat exchanger made of copper with length 0.12m and diameter of  $\frac{1}{2}$  inch is immersed in the pond water. The water is allowed to flow through the heat exchanger tube to extract heat from the pond under closed cycle mode. The water tank is fixed relatively at suitable height to achieve the required pressure. The outlet of the heat exchanger tube is connected to the inlet of the still. The solar still is placed at the same height as that of the pond. The temperature of the still basin, basin water and glass cover has been measured by fixed copper-constantan thermocouple which has been calibrated initially. Solar radiation intensity and ambient temperature have been measured with solar radiation monitor and digital thermometer.

Experiment have been carried out from 9am to 5pm with the solar still integrated with and without shallow solar pond at Department of Physics, Karpagam University, Coimbatore-641021 (latitude 11° N, long 77° 52' E). The photo graph of the single basin solar still integrated with shallow solar pond and without integration of the shallow solar pond is shown in the Figs 2.

#### Copyright to IJIRSET



# International Journal of Innovative Research in Science,

# **Engineering and Technology**

(An ISO 3297: 2007 Certified Organization)

#### Vol. 2, Issue 10, October 2013



Fig.2. Photograph of the single basin double slope solar still integrated with shallow solar pond

#### **III. THERMAL MODELING**

The energy balance equations have been written for the different elements of the solar still such as glass cover, basin water and still basin.

$$\alpha_g H_s A_g + h_1 (T_w - T_g) = h_2 (T_g - T_a)$$

$$\text{Where,} T_g = (T_{an} + T_{as})/2$$
(1)

For still basin

$$\alpha_b \tau_g \tau_w H_s A_b = h_{cbw} (T_b - T_w) A_b + h_3 (T_b - T_a)$$

$$\text{Where,} h_3 = \frac{L}{K}$$
(2)

L = thermal conductivity of the glass wool (0.0328W/mK) K = thickness of the glass wool (0.05m) For water mass

$$\alpha_{w}H_{s}A_{w} + h_{cbw}(T_{b} - T_{w}) = m_{w}C_{w}\frac{dT_{w}}{dt} + h_{1}(T_{w} - T_{g})$$
(3)

Copyright to IJIRSET

www.ijirset.com

5789



### **Engineering and Technology**

(An ISO 3297: 2007 Certified Organization)

#### Vol. 2, Issue 10, October 2013

Where  $h_1 = h_{cwg} + h_{rwg} + h_{ewg}$  and  $h_2 = h_{cga} + h_{rga}$  is the total internal and external heat transfer coefficient

Rearranging Equation 1 and 2 following results has been obtained.  $\alpha_{a}H_{s}A_{a}+h_{1}T_{w}+h_{2}T_{a}$ 

$$I_g = \frac{1}{h_1 + h_2}$$

$$T_b = \frac{\alpha_b \tau_g \tau_w H_s A_b + h_{cbw} T_w + h_s T_a}{h_{cbw} + h_s}$$
(5)

Substituting for  $T_{g}$ , and  $T_{b}$  in equation 3 and rearranging, we get

$$M\left(\frac{dT_w}{dt}\right) + BT_w = G(t) \tag{6}$$

Where,

$$G(t) = \alpha_w H_s A_w + \frac{h_{cbw} \alpha_b \tau_w H_s}{h_{cbw} + h_3} + \frac{h_{cbw} h_3 T_a}{h_{cbw} + h_3} + \frac{h_1 \alpha_g H_s}{h_1 + h_2} + \frac{h_1 h_2 T_a}{h_1 + h_2}$$
$$B = -\frac{h_{cbw} h_{cbw}}{h_{cbw} + h_3} + h_1 - \frac{h_1 h_1}{h_1 + h_2}$$

And  $M = m_w C_w$ 

The solution of equation 6 is

$$T_{w} = \left(\frac{\overline{G(t)}}{b}\right) \left[1 - \exp\left(\frac{-bt}{M}\right)\right] + T_{w} exp\left(\frac{-bt}{M}\right)$$
(7)
Where,

 $T_{\rm w}$  is the temperature of the water.

The amount of distilled water collected for unit time for unit area is given by

$$M_w = \frac{Q_{ew}}{L}$$

Where, L is the latent heat of vaporization of water The efficiency of the still is given by

$$n = \frac{I_{M_W} \times L}{I_{H_g} \times 30 \times 60}$$
(9)

The experimental system double slope single basin solar has been analyzed. The various heat transfer coefficient equations  $h_{rw}$ ,  $h_{cw}$ , and  $h_{ew}$  proposed by Dunkle [13]. The corresponding quantities of heat transferred from water surface to glass by radiation, convection and evaporation are given as

$$Q_{rw} = h_{rw} \left( T_w - T_g \right) \tag{10}$$

$$Q_{cw} = h_{cw} \left( T_w - T_g \right) \tag{11}$$

$$Q_{ew} = h_{ew} \left( T_w - T_g \right) \tag{12}$$

Substituting for  $h_{rw}$ ,  $h_{cw}$  and  $h_{sw}$ ,

$$Q_{rw} = \varepsilon \sigma [(T_w - 273)^4 - (T_g + 261)^4]$$
(13)

Copyright to IJIRSET

www.ijirset.com

5790

(8)



### **Engineering and Technology**

(An ISO 3297: 2007 Certified Organization)

#### Vol. 2, Issue 10, October 2013

$$Q_{cw} = 0.884 \left[ \left( T_w - T_g \right) + \frac{(P_{w-} - P_g)(T_{w+278})}{268.9 \times 10^8 - P_w} \right]^{1/3} \left( T_{w-} T_g \right)$$
(14)  
$$Q_{gw} = \frac{16.273 \times 10^8 \times Q_{cw} \times (P_{w-} - P_g)}{(T_w - T_g)}$$
(15)

#### **IV. RESULT AND DISCUSSION**

The performance of the single basin double slope solar still integrated with shallow solar pond has been analyzed theoretically and experimentally. The experimental observation for the one of the typical days has been considered for the numerical calculations based on the analytical solutions of the temperature elements of the still.

Energy balance equations have been solved analytically for the temperature elements of the still and a computer program has been written and executed to find the theoretical results. The input parameters for the still including the climatic conditions are concerned for local conditions in Coimbatore, Tamilnadu and India (latitude-11° N, long-77°E) for the period January 2011-March 2011. The thermo physical parameters for the numerical solutions are shown in the Table 1.

Glass cover	Still Basin	Basin Water	Insulation
α <sub>g</sub> -0.5	α <sub>b</sub> -0.85	$\alpha_{w}$ -0.85	K-0.05m
$A_g$ -1m <sup>2</sup>	<b>A</b> <sub>b</sub> -1m	τ <sub>w</sub> -0.75	L-0.038
0.004m		$A_w$ -1m <sup>2</sup>	
τ <sub>g</sub> -0.75		<b>C</b> <sub>w</sub> -4190	

Table.1. Thermo physical parameters for the numerical solutions

The variations of solar radiation intensity and ambient temperature for one of the typical days for with and without integration have been depicted in the Fig 3. From the figures it has been observed that the variation of solar radiation and ambient temperature for the typical days considered for with and without integration of solar pond has same trend. It is observed that the solar radiation intensity is gradually increased and reaches maximum during 12pm to 1pm and then decreased gradually. The maximum value of the solar radiation and ambient temperature is 1258 W/m<sup>2</sup> and 40°C obtained.



#### **Engineering and Technology**

(An ISO 3297: 2007 Certified Organization)

Vol. 2, Issue 10, October 2013

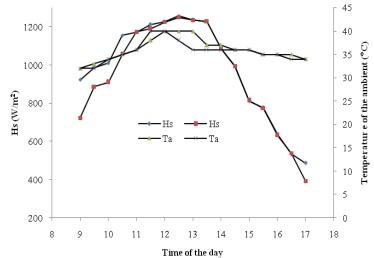


Fig.3. Variations of the solar radiation intensity and ambient temperature for one of the experimental days.

Fig 4. Show the variation of glass cover and basin water temperature of the proposed still without integration and with integration of solar pond. It is observed that the glass cover temperature of the still when integrated with shallow solar pond is higher than the still without integration. It is due to the fact that the internal convective, evaporative and Radiative heat transfer from water to glass cover is high as the preheated water from the pond is provided as the input for the still in the case of integration of solar pond with the still. The glass cover and water temperature reached the maximum value of 48° and 46° at 13 hrs with and without the integration of solar pond with the still. Moreover, in the case of solar still without the integration of solar pond, thermal capacity plays a vital role for convective, Radiative and evaporative heat transfer from water to glass cover. Since the thermal capacity is high, more time has been taken for evaporation, convection and radiation.



#### **Engineering and Technology**

(An ISO 3297: 2007 Certified Organization)

Vol. 2, Issue 10, October 2013

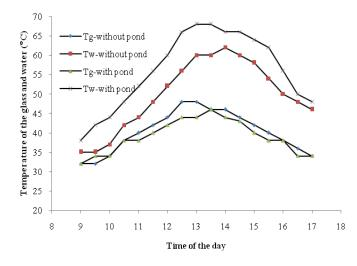


Fig.4. Variations of average glass cover and water temperature with and without shallow solar pond for the experimental days.

From the Fig 4. it is also concluded that the auxiliary heat is gained by the saline water from the pond and fed to the still as input, when the still is integrated with solar pond and the preheated saline water absorbs energy from the direct solar radiation passing inside the still. The maximum temperature of the water without shallow solar pond was recorded as  $62^{\circ}$ C and with shallow solar pond  $68^{\circ}$ C during the working hours of the day. Comparing the temperature difference between the glass cover and water temperature in the two modes, it has been confirmed that throughout the working hours of the day, the difference in temperature is higher for the still when integrated with the pond.

The variation of saline water temperature from the heat exchanger tube immersed in shallow solar pond has been depicted in Fig 5. During morning hours, the extraction of heat from the pond by saline water through the heat exchanger tube is moderate and it gradually increases. The maximum saline water temperature is found to be 50°C and heat energy extracted from pond water is given as input to the still throughout the working hours of the day. Though the auxiliary heat gained by the saline water is low during morning hours, the heat energy extracted is used to enhance the evaporation rate in the still. In the evening hours, heat energy extracted from the pond is high and it is utilized for evaporation when the intensity of solar radiation starts decreasing.

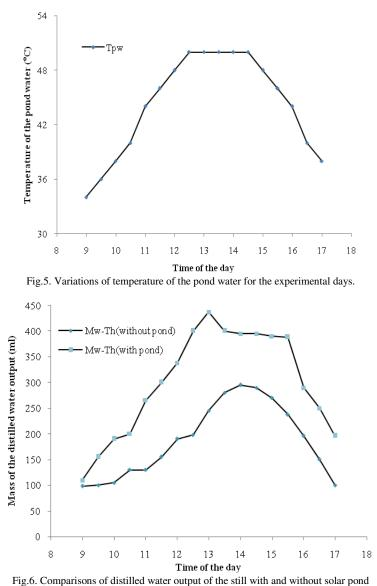
Comparisons have been made for the experimental distillate output from the still with and without the integration of solar pond. Fig 6. Show the variation of the observed distillate yield for two modes. Throughout the working hours of the still, it has been observed the total amount of distillate yield is higher in the case of still coupled with pond. Moreover, the night time collection of the still coupled with the pond is 1.250 liters and higher than the still without integration, i.e., 0.600 liters. This is due to the fact that thermal energy stored in the pond has been extracted using the heat exchanger tube during night time. Fig 7. Shows the comparisons of distilled water output in liters coupled with and without solar pond. For solar still coupled with solar pond, the distilled water output in liters is found to be  $5.09 \text{ L/m}^2$  during 9am to 5pm and collection of 1.250 liters with total of 6.34 liters/day and for a solar still without the integration of solar pond, distilled output in liters is found to be  $3.17 \text{ L/m}^2$  during 9am to 5 pm and night time collection of 0.600 liters with total of 2.700 liters/day.



# **Engineering and Technology**

(An ISO 3297: 2007 Certified Organization)

Vol. 2, Issue 10, October 2013



Comparison of efficiency of the solar still with and without integration of solar pond is depicted in Fig 8. It is found that the instantaneous efficiency of the solar still with solar pond is found to be higher than the efficiency of solar still without solar pond. The maximum instantaneous efficiency for the solar still without solar pond is found to be 48% and for solar still with solar pond is found to be 65% respectively.

Copyright to IJIRSET



# International Journal of Innovative Research in Science,

# **Engineering and Technology**

(An ISO 3297: 2007 Certified Organization)

Vol. 2, Issue 10, October 2013

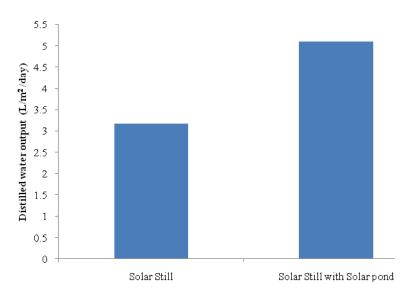


Fig.7. Comparisons of distilled water output in liters of still coupled with and without solar pond.

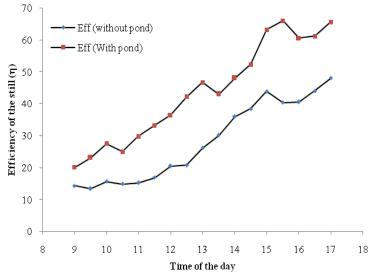


Fig.8. Comparison of efficiency of the solar still before coupled and after coupled with shallow solar pond

#### V. VALIDATION OF THE MODEL

Copyright to IJIRSET



### International Journal of Innovative Research in Science,

#### **Engineering and Technology**

(An ISO 3297: 2007 Certified Organization)

#### Vol. 2, Issue 10, October 2013

Since the performance of the still integrated with the solar pond is better than the still without the pond, the analytical solutions of the temperature elements of the still has been taken to validate with the experimental observations.

Theoretical and experimental value of the glass cover and water temperature of the still integrated with shallow solar pond for one of the experimental days is depicted in Fig 9. It was found that the theoretical results are in good agreement with the experimental results. From the graph, it is observed that the theoretical results for water temperature is in close agreement with the experimental observations and regarding glass cover temperature, there exists some domination of the experimental observations due to the influence of climatic parameters such as clouds and wind etc.

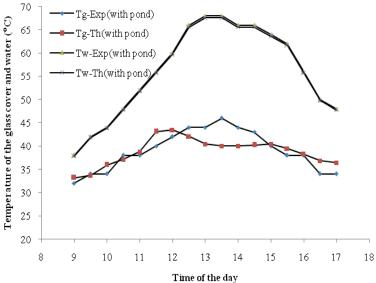


Fig.9. Theoretical and experimental values of average glass cover and basin water with coupled shallow solar pond

The theoretical and experimental distilled water output from the still after coupled with shallow solar pond is depicted in Fig 10. It is fund that the theoretical results are in good agreement with the experimental results. The amount of distilled water output is increased from morning due to evaporation rate of the water is increased when coupled with pond.



### **Engineering and Technology**

(An ISO 3297: 2007 Certified Organization)

Vol. 2, Issue 10, October 2013

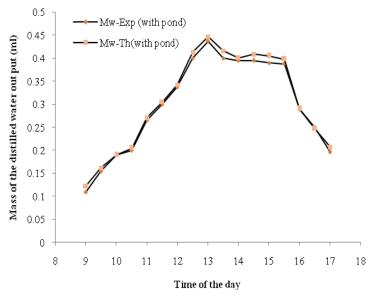


Fig.10. Theoretical and experimental values of distilled water output with coupled shallow solar pond

Fig11. shows the theoretical and experimental efficiency of the still after coupled with shallow solar pond. It is found that the theoretical values are fairly agreement with the experimental values. The average efficiency of the proposed still integrated with the solar pond is found to be  $44.83 \ \%$ .

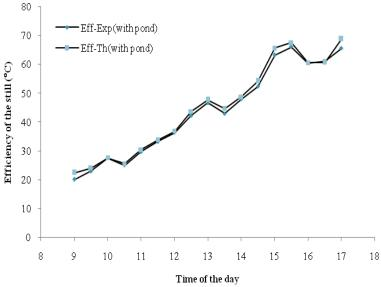


Fig.11. Theoretical and experimental efficiency of the solar still coupled with solar pond

Copyright to IJIRSET



# International Journal of Innovative Research in Science,

### **Engineering and Technology**

(An ISO 3297: 2007 Certified Organization)

#### Vol. 2, Issue 10, October 2013

#### **VI. CONCLUSION**

Based on these results the following conclusion has been drawn

- 1. The performance of the solar still integrated with the shallow solar pond provides better performance compared with the still without integration.
- 2. The total distillate yield of the still with pond is found to be 6.340 liters/day.
- 3. The efficiency of the double slope single basin solar still is increased when coupled with shallow solar pond. It has shown great potential in terms of higher distillate yield per unit area and its operation process is very steady. The maximum instantaneous efficiency of the solar still coupled with and without shallow solar pond was found to be 48% and 65%.
- 4. The solar still can be used as a water purifier for domestic purposes by using solar energy in winter and summer seasons.
- 5. Though the still has been analyzed during the months January to March, it is possible to find the performance of the still can be found by using the proposed thermal model.

#### NOMENCLATURE AND UNITS

$h_{cwg}$	Convective heat transfer coefficient from water to the glass cover, $W/m^2$
$h_{rwg}$	Radiative heat transfer coefficient from water to the glass cover, $W/m^2$
$h_{ewg}$	Evaporative heat transfer coefficient from water to the glass cover, $W/m^2$
$h_{cga}$	Convective heat transfer coefficient from water to the glass cover, $W/m^2$
$h_{rga}$	Radiative heat transfer coefficient from water to the glass cover, $W/m^2$
$T_w$	Temperature of the water, °C
L	Latent heat of vaporization of water (2372 KJ/kg)
$M_w$	Mass of the distilled water output, ml
Pg	Partial pressure of saturated vapor at the glass covers temperature, $W/m^2$
$P_w$	Partial pressure of saturated vapor at the glass covers temperature, $W/m^2$
H <sub>s.</sub>	Solar insolation, W/m <sup>2</sup>
$lpha_{g}$	Absorptivity of glass cover
$T_{wp} \ T_g$	Temperature of water in the pond (°C) The average temperature of the glass cover (°C)
$T_a^{\circ}$	Temperature of the ambient (°C)
$T_b$	Temperature of the still basin (°C)
$ au_g$	Transmissivity of the glass cover
$lpha_w$	Absorptivity of water in the pond
$m_w$	Mass of water (kg)
$C_w$	Specific heat capacity of water (J/kgK)
$ au_w$	Transmissivity of the water

Copyright to IJIRSET



# International Journal of Innovative Research in Science,

### **Engineering and Technology**

(An ISO 3297: 2007 Certified Organization)

#### Vol. 2, Issue 10, October 2013

- $h_1$  Total internal heat transfer coefficient
- $h_2$  Total external heat transfer coefficient
- $X_L$  Thermal conductivity of the insulating materials
- $X_{K}$  Thickness of the insulating materials
- $Q_{cw}$  Convective heat transfer, W/m<sup>2</sup>

 $Q_{even}$  Evaporative heat transfer, W/m<sup>2</sup>

- $Q_{rw}$  Radiative heat transfer, W/m<sup>2</sup>
- $h_{ew}$  Convective heat transfer coefficient, W/m<sup>2</sup>
- $h_{rw}$  Radiative heat transfer coefficient, W/m<sup>2</sup>
- $h_{cw}$  Evaporative heat transfer coefficient, W/m<sup>2</sup>

#### Greek symbols

- E Emissivity
- $\sigma$  Stefan-Boltzmann's constant, W/m<sup>2</sup>
- <sup>**n**</sup> Efficiency of the solar still, %

#### ACKNOWLEDGEMENT

The authors would like to thank University Grand Commission (UGC), The Government of India, New Delhi, for the award of Rajiv Gandhi National Research Fellowship (JRF).

#### REFERENCES

- [1] Tiwari, G. N., Kumar, S., Sharma, P.B., and Emran Khan, M., "Instantaneous thermal efficiency of an active solar still", Applied thermal engineering, Vol.16, pp.189-192,1996.
- [2] Badran, O. O., and Al-Tahaineh, H. A., "The effect of flat-plate collector on the solar still productivity", Desalination, Vol.183, pp.137-142, 2005.
- [3] Velmurugan, V., and Srithar, K., "Solar still integrated with a mini solar pond: analytical simulation and experimental validation", Desalination, Vol.216, pp.232-241, 2007.
- [4] El-Sebaii, A. A., Ramadan, M. R. I., Aboul-Enein, S., and Salem, N., "Thermal performance of a single-basin solar still integrated with a shallow solar pond", Energy Conversion and Management, Vol.49, pp.2839-2848, 2008.
- [5] Velmurugan, V., Pandiarajan, S., Guruparan, P., Harihara Subramanian, L., David Prabaharan, C., and Srithar, K., "Integrated performance of stepped and single basin solar Stills with mini solar pond", Desalination, Vol.249, pp.902-909, 2009.
- [6] Jadhav Madhav, V., "The effect of coupling a flate plate collector on the single basin solar still productivity", IUP journal of science and technology, Vol.6, pp.51-62, 2010.
- [7] Kalidasa Murugavel, K., Sivakumar, S. Riaz Ahamed, J., Chockalingam, Kn. K. S. K., and Srithar, K., "Single basin double slope solar still with minimum basin depth and energy storing materials", Applied energy, Vol.87, pp.514-523, 2010.
- [8] El-Sebaii, A. A., Aboul-Enein, S., Ramadan, M. R. I., and Khallaf, A. M., "Thermal performance of an active single basin solar still (ASBS) coupled to shallow solar pond (SSP)", Desalination, Vol.280, pp.183-190, 2011.
- [9] Panchal, H. N., "Experimental investigation of varying parameters affecting on double slope single basin solar still", International journal of advances in engineering sciences, Vol.2, pp.17-21, 2011.
- [10] Sampathkumar, P., Mayilsamy, K., Shanmugam, K., and Senthilkumar, P., "An experimental study on single basin solar still augmented with evacuated tubes", Thermal science, Vol.16, pp. 573-587, 2012.



### International Journal of Innovative Research in Science,

#### **Engineering and Technology**

(An ISO 3297: 2007 Certified Organization)

#### Vol. 2, Issue 10, October 2013

- [11] Ajeet kumar, R. A. I., Ashish kumar., and Vinod kumar verma., "Effect of water depth and still orientation on productivity of passive solar still", International journal of mechanical engineering and technology (IJMET), Vol.2, pp.740-753, 2012.
- [12] Sampathkumar, P., Arjunan, V., and Senthilkumar, P., "The experimental investigation of a solar still coupled with an evacuated tube collector", Energy Sources, Part A; Recovery, Utilization, and Environmental effects, Vol.35, pp. 261-270, 2013.
- [13] Dunkle, R. V., "Solar water distillation", International developments in heat transfer, ASME, Proceedings international heat transfer, Part V, pp. 895-902, 1961.

#### BIOGRAPHY



**K. Shanmugasundaram** is doing Ph.D., in Solar Energy at Karpagam University, Coimbatore, and Tamilnadu, India. He has completed M.Sc., Physics with first class from Karpagam Arts and Science College, Bharathiar University, Coimbatore, Tamilnadu. His research interests are Solar Distillation, Shallow Solar Pond, Solar Concentrator, Environmental protection. He has presented 02 research papers in International conferences and 03 in National conferences and published 03 papers in International peer reviewed journals. He has been awarded the Rajiv Gandhi National Research fellowship since 2010.



**Dr. Janarthanan** has been serving as an Assistant Professor in Physics department of Karpagam University, Coimbatore from last six years. He was graduated in Physics with first class from Sri Rama Krishna Mission Vidhyalaya Arts and Science College. His Post Graduate specialization is General Physics. He obtained his Ph.D. degree in the field of Solar Energy from Bharathiar University, Coimbatore. He has more than 17 research publication in the areas of Solar Energy. He has presented 03 research papers in international conferences and 05 in National conferences. He has produced 04 Ph.D., and 10 Mphil Research Scholar and guiding 6 Ph.D., Scholar.